

SPS - Undecided Majors - Spring 2019 - FULL REPORT - Quantitative

Project Title: SPS - Undecided Majors - Spring 2019

Survey Audience: **160** Responses Received: **18** Response Ratio: **11.25%**



Prepared by: IE Survey Creation Date: Friday, August 23, 2019

Please indicate the number of hours in an average 7-day week that you spend on the following activities.

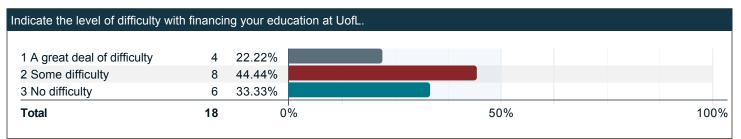
Preparing for class (studue)			or lab work, analyzing data, rehearsing, atte	nding tutoring or
pplemental instruction, a	and/or other a	cademic activities)		
1 Zero	1	5.56%		
2 1-5	3	16.67%		
3 6-10	6	33.33%		
4 11-15	4	22.22%		
5 16-20	2	11.11%		
6 21-25	1	5.56%		
7 26-30	0	0.00%		
8 More than 30	1	5.56%		
Total	18	0%	50%	100
Participating in co-curric ports, etc.)	cular activities	(organizations, campus pu	ublications, student government, intercollegi	ate or intramural
1 Zero	7	38.89%		
2 1-5	5	27.78%		
3 6-10	1	5.56%		
4 11-15	4	22.22%		
5 16-20	0	0.00%		
6 21-25	0	0.00%		
7 26-30	0	0.00%		
8 More than 30	1	5.56%		
Total	18	0%	50%	100
Relaxing and socializing	(time with fri	ends, videogames, TV, onl	ne)	
1 Zero	0	0.00%		
2 1-5	3	16.67%		
3 6-10	4	22.22%		
4 11-15	4	22.22%		
5 16-20	2	11.11%		
6 21-25	1	5.56%		
7 26-30	1	5.56%		
8 More than 30	3	16.67%		
Total	18	0%	50%	100
. Doing community servic	e or volunteei	work		
1 Zero	8	44.44%		
2 1-5	9	50.00%		
3 6-10	0	0.00%		
4 11-15	0	0.00%		
5 16-20	0	0.00%		
6 21-25	0	0.00%		
7 26-30	0	0.00%		
8 More than 30	1	5.56%		

1	5.56%						
0	0.00%						
0	0.00%						
0	0.00%						
1	5.56%						
1	5.56%						
9	50.00%						
6	33.33%						
	9 1 1 0 0	9 50.00% 1 5.56% 1 5.56% 0 0.00% 0 0.00% 0 0.00%	9 50.00% 1 5.56% 1 5.56% 0 0.00% 0 0.00% 0 0.00%	9 50.00% 1 5.56% 1 5.56% 0 0.00% 0 0.00% 0 0.00%	9 50.00% 1 5.56% 1 5.56% 0 0.00% 0 0.00% 0 0.00%	9 50.00% 1 5.56% 1 5.56% 0 0.00% 0 0.00% 0 0.00%	9 50.00% 1 5.56% 1 5.56% 0 0.00% 0 0.00% 0 0.00%

Please indicate the number of hours in an average 7-day week that you spend on the following activities. (continued)

. Providing care for depe	ndents (childre	en, parents, etc.)		
1 Zero	15	88.24%		
2 1-5	1	5.88%		
3 6-10	0	0.00%		
4 11-15	0	0.00%		
5 16-20	0	0.00%		
6 21-25	1	5.88%		
7 26-30	0	0.00%		
8 More than 30	0	0.00%		
Total	17	0%	50%	100
Working for pay on carr	npus			
1 Zero	16	88.89%		
2 1-5	0	0.00%		
3 6-10	1	5.56%		
4 11-15	0	0.00%		
5 16-20	0	0.00%		
6 21-25	1	5.56%		
7 26-30	0	0.00%		
8 More than 30	0	0.00%		
Fotal	18	0%	50%	10
Working for pay off cam	ipus			
1 Zero	7	38.89%		
2 1-5	2	11.11%		
3 6-10	0	0.00%		
4 11-15	2	11.11%		
5 16-20	2	11.11%		
6 21-25	1	5.56%		
7 26-30	3	16.67%		
8 More than 30	1	5.56%		
	18	0%	50%	10

Indicate the level of difficulty with financing your education at UofL.



Indicate the main resource used to finance your educational expenses.

ndicate the main resource used to xpenses.	finance	your edu	cational
1 Financial aid (grants, stud	7	38.89%	
2 Private loans	2	11.11%	
3 Scholarships	5	27.78%	
4 Support from parents/gua	3	16.67%	
5 Personal income/savings	1	5.56%	
6 Tuition remission (from U	0	0.00%	
7 Tuition waiver or subsidies	0	0.00%	
8 Veterans administration G	0	0.00%	
Total	18	0	% 50%100%

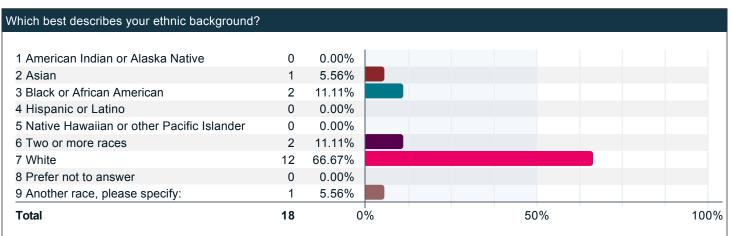
If it is taking you longer to graduate than you anticipated, please check all of the reasons that apply.

Respondent(s)	16	0%	50%	100%
Other	3	9.38%		
Military obligations	0	0.00%		
Injury/Medical issue(s)	0	0.00%		
Did not take longer than expected	4	12.50%		
Lost credits towards your academic program upon transferring to UofL	2	6.25%		
Withdrew for a semester(s) or took a semester(s) off	3	9.38%		
Remedial/developmental courses required	0	0.00%		
Added additional major	0	0.00%		
Required course(s) was/were not offered when needed	0	0.00%		
Had to repeat one or more courses	3	9.38%		
Took a lighter course load to maintain GPA	3	9.38%		
Could not get into academic program on initial attempt	2	6.25%		
A decision to change your academic program added to your requirements	7	21.88%		
Tuition and other costs of attendance limited your enrollment	0	0.00%		
Family obligations limited your enrollment	0	0.00%		
Worked to maintain lifestyle (entertainment, material goods)	2	6.25%		
Worked to pay educational expenses (tuition, fees, books, room/board)	3	9.38%		

What is your current gender identity?

0 0	0.00% 0.00%	
0	0.00%	
0	0.00%	
0	0.00%	
0	0.00%	
0	0.00%	
9	50.00%	
9	50.00%	
	9 0 0 0	9 50.00% 0 0.00% 0 0.00% 0 0.00%

Which best describes your ethnic background?



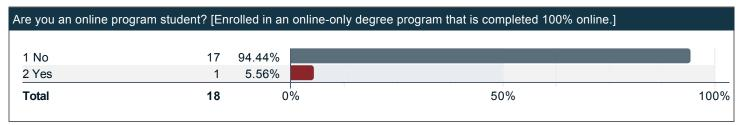
What is your sexual orientation?

Total	18	() ['] %		50	0%		100%
5 Other, please specify:	0	0.00%						
4 Prefer not to answer	1	5.56%						
3 Straight/heterosexual	17	94.44%						
2 Gay or lesbian	0	0.00%						
1 Bisexual	0	0.00%						

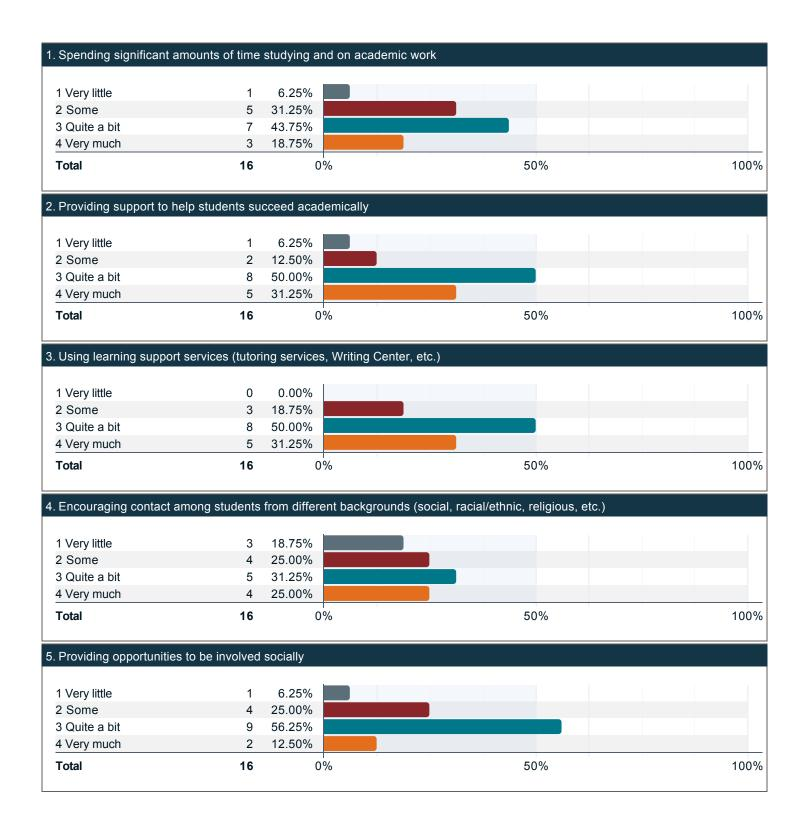
Are you a first generation college student (neither parents nor grandparents attended college)?

Are you a first genera	ation college stude	nt (neither p	arents nor gra	andparents a	ttended college)?		
1 Yes	0	0.00%					
2 No	18	100.00%					
Total	18	0	%		50%		100%

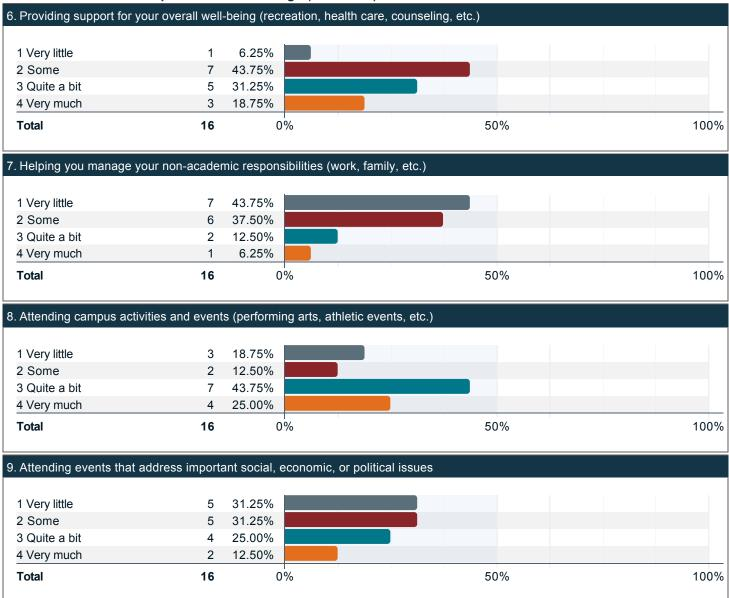
Are you an online program student? [Enrolled in an online-only degree program that is completed 100% online.]



How much does UofL emphasize the following?

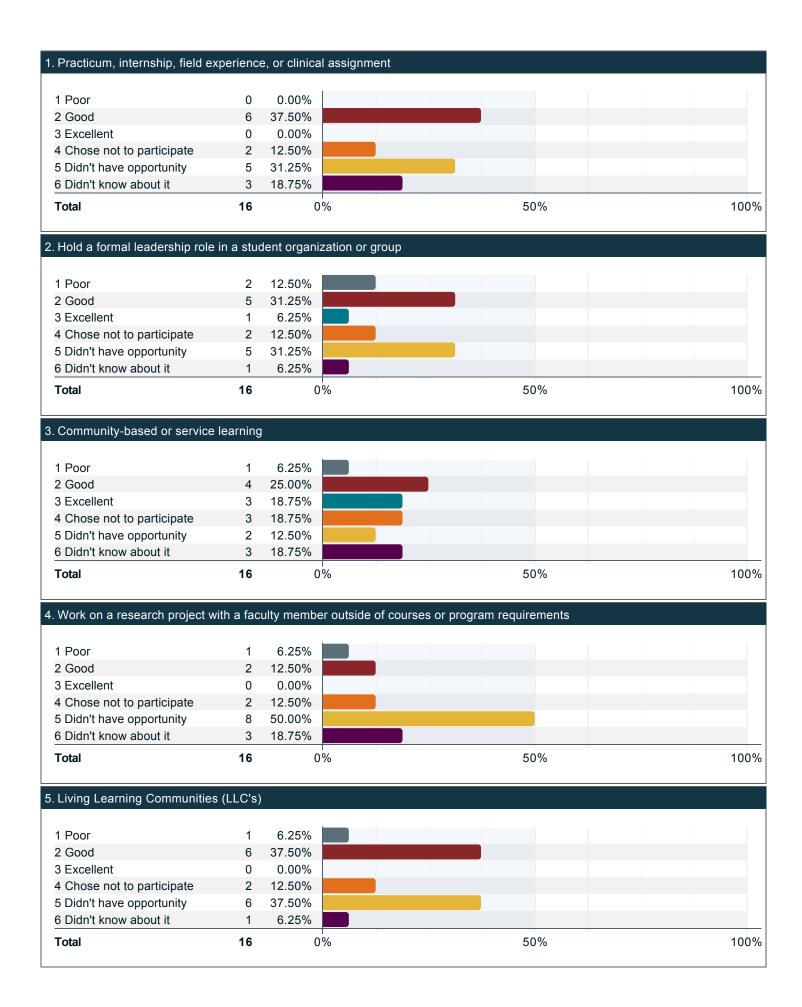


How much does UofL emphasize the following? (continued)

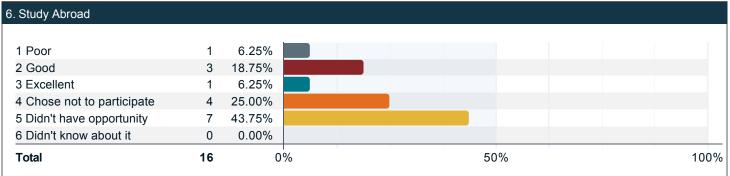


Please rate the quality of the following activities.

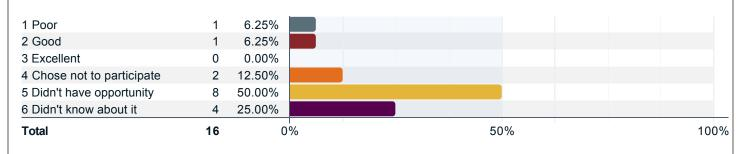
Competency Statistics	Value
Mean	3.92
Median	4.50
Mode	5
Standard Deviation	1.58
Standard Error (base on SD)	0.15
Population Standard Deviation	1.57
Standard Error (base on PSD)	0.15



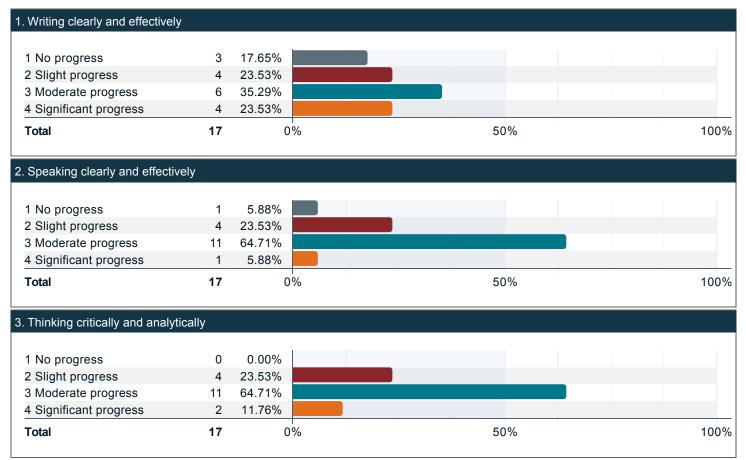
Please rate the quality of the following activities. (continued)

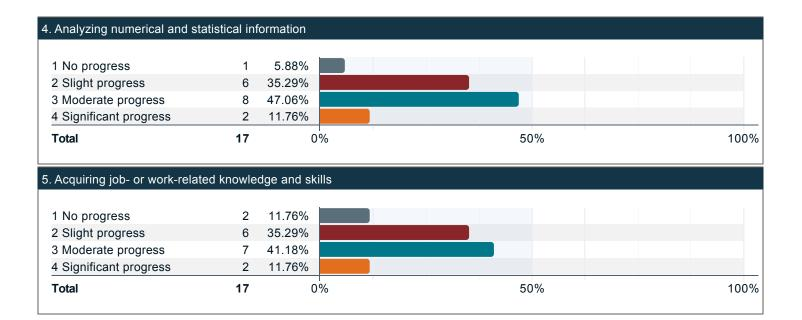


7. Culminating Undergraduate Experience (CUE) (Capstone course, senior project or thesis, comprehensive exam, etc.)



Compared to your first year at UofL, how much progress have you made towards the following skills, knowledge, and personal development?





Compared to your first year at UofL, how much progress have you made towards the following skills, knowledge, and personal development? (continued)

	rs			
1 No progress	3	17.65%		
2 Slight progress	4	23.53%		
3 Moderate progress	7	41.18%		
4 Significant progress	3	17.65%		
Total	17	0%	50%	100
. Learning effectively on your o	own			
1 No progress	1	5.88%		
2 Slight progress	7	41.18%		
3 Moderate progress	5	29.41%		
4 Significant progress	4	23.53%		
Total	17	0%	50%	100
Developing or clarifying a pe				
1 No progress	2	11.76%		
2 Slight progress	3	17.65%		
3 Moderate progress	5	29.41%		
4 Significant progress	7	41.18%		
Total	17	0%	50%	100
Understanding people of oth	ier backgi	ounds (economic, racial/ethni	c, political, religious, nationality, etc.)	
1 No progress	2	11.76%		
2 Slight progress	4	23.53%		
3 Moderate progress	5	29.41%		
4 Significant progress	6	35.29%		
Total	17	0%	50%	100
0. Solving complex real-world	l problem	S		
	2	17.65%		
1 No progress	3			
1 No progress 2 Slight progress	6	35.29%		
2 Slight progress				
	6	35.29% 35.29% 11.76%		

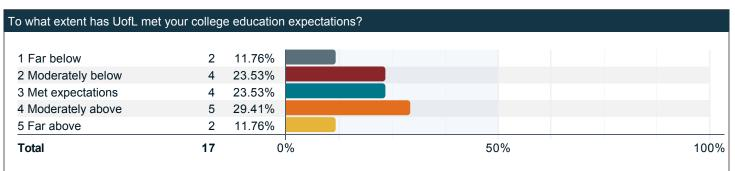
Compared to your first year at UofL, how much progress have you made towards the following skills, knowledge, and personal development? (continued)

Total	17	0%	50%	1009
4 Significant progress	5	29.41%		
3 Moderate progress	5	29.41%		
2 Slight progress	5	29.41%		
1 No progress	2	11.76%		
3. Appreciating the arts				
Total	17	0%	50%	100
4 Significant progress	2	11.76%		
3 Moderate progress	4	23.53%		
2 Slight progress	4	23.53%		
1 No progress	7	41.18%		
2. Improving computer inform	ation tecl	nnology skills		
Total	17	0%	50%	100
4 Significant progress	4	23.53%		
3 Moderate progress	7	41.18%		
2 Slight progress	2	11.76%		
1 No progress	4	23.53%		
I. Being an informed and acti				

Indicate the rank of UofL when you were initially choosing a college to attend.

Total	17	0%	50%	100%
4 Third choice or lower	4	23.53%		
3 Second choice	4	23.53%		
2 First choice	6	35.29%		
1 Only choice	3	17.65%		

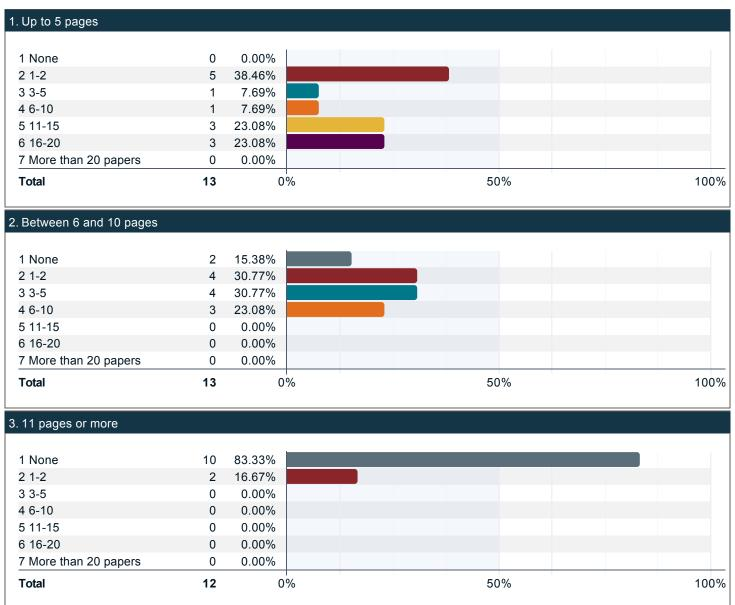
To what extent has UofL met your college education expectations?



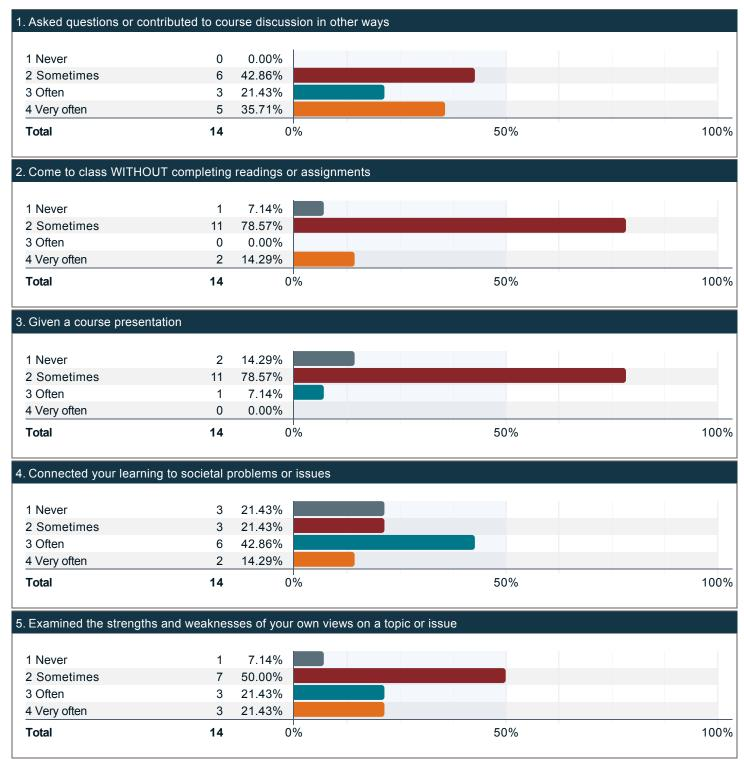
If you could start college again, how likely would you be to enroll at UofL?

Total	17	0%		50%	100%
4 Extremely likely	8	47.06%			
3 Likely	5	29.41%			
2 Unlikely	3	17.65%			
1 Extremely unlikely	1	5.88%			


Over the past twelve months, about how many papers, reports or other writing tasks of the following lengths have you been assigned (include those not yet completed).



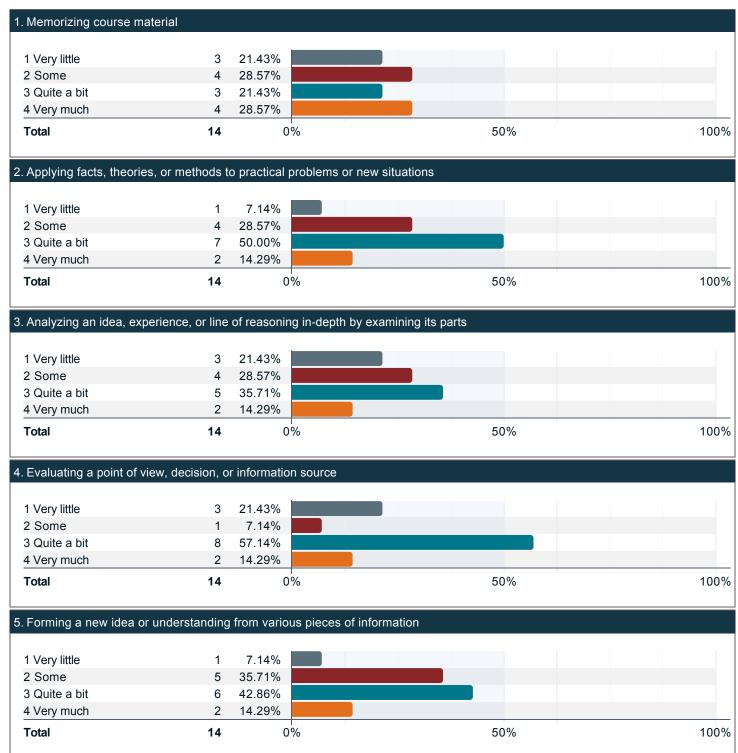
Over the past twelve months, about how often have you done the following?



Over the past twelve months, about how often have you done the following? (continued)



Over the past twelve months, how much has your coursework emphasized the following?



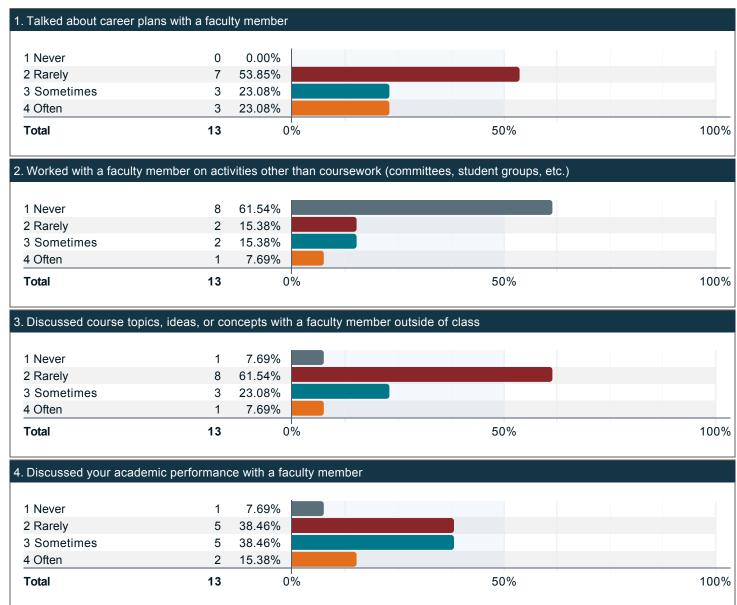
Over the past twelve months, to what extent have your courses challenged you to do your best work?



Overall impression of academic standards at UofL.

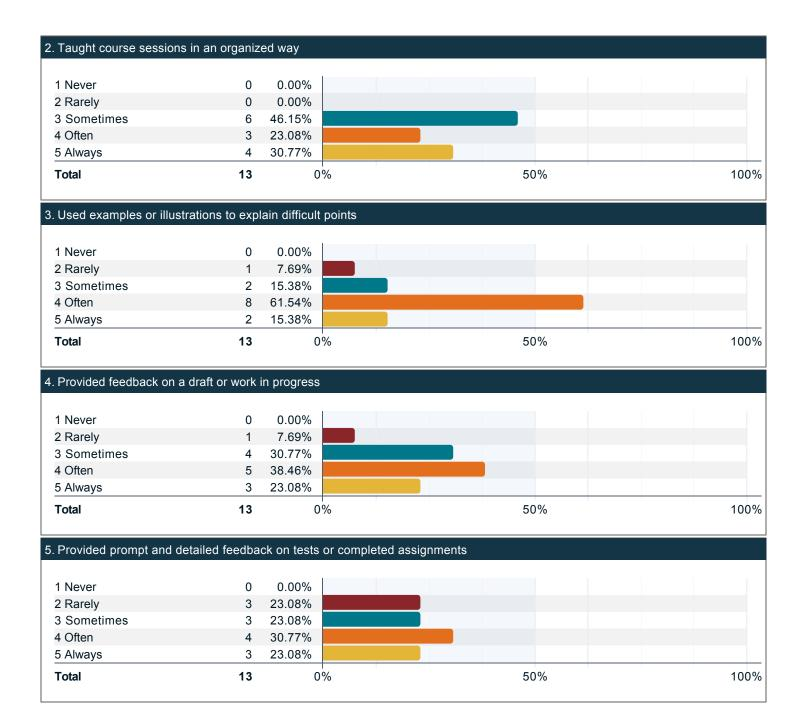
Total	14	0%		50	%		100
5 Excellent	2	14.29%					
4 Very good	4	28.57%					
3 Good	4	28.57%					
2 Fair	1	7.14%					
1 Poor	3	21.43%					

During the past twelve months, about how often have you done the following?

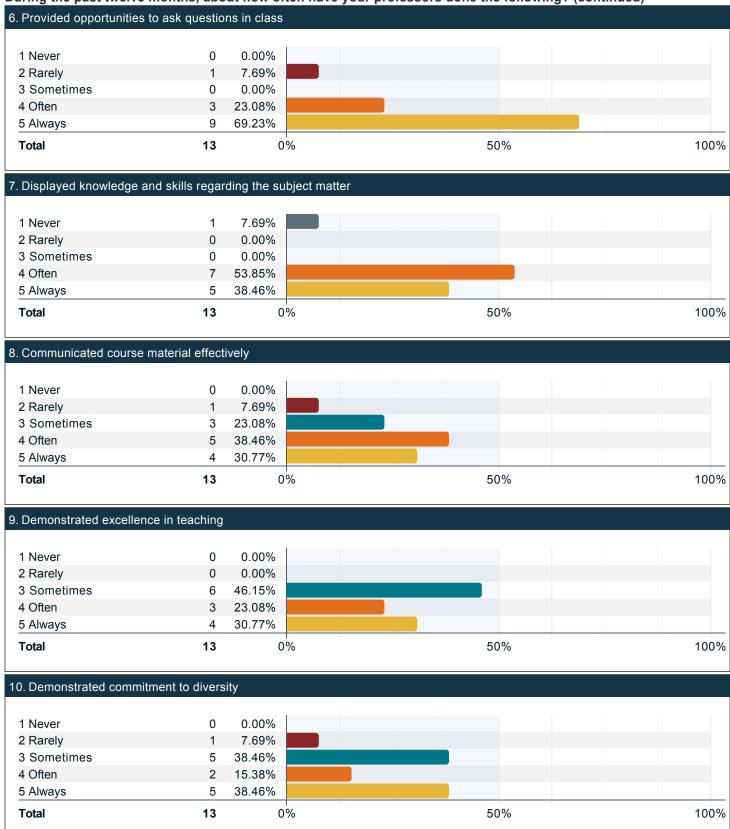


During the past twelve months, about how often have your professors done the following?

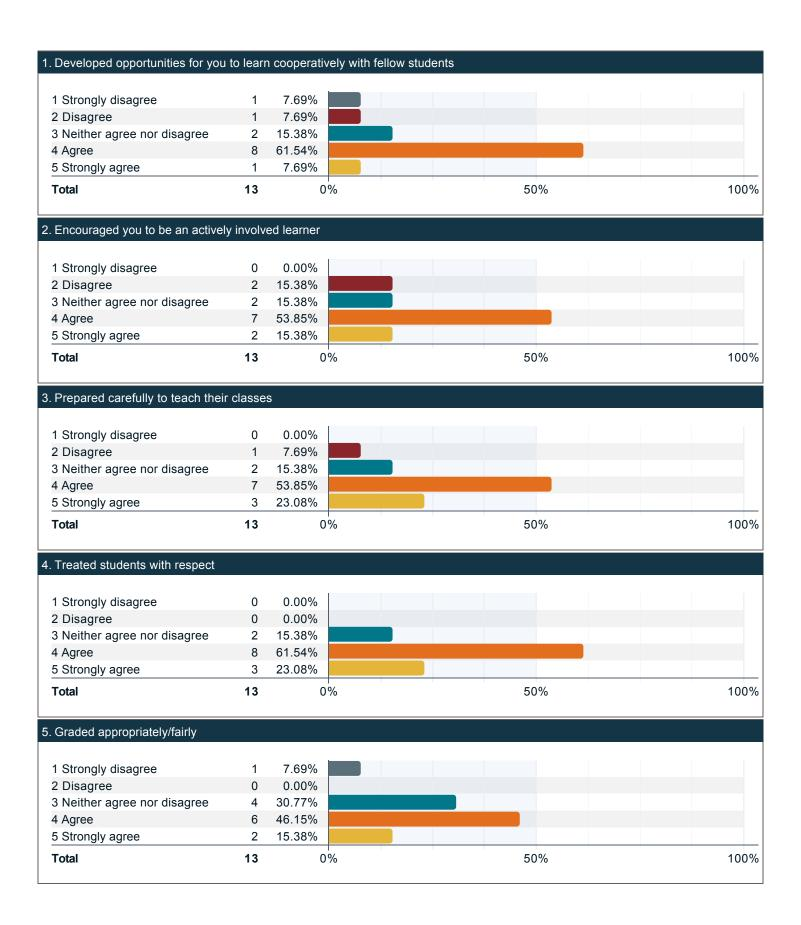




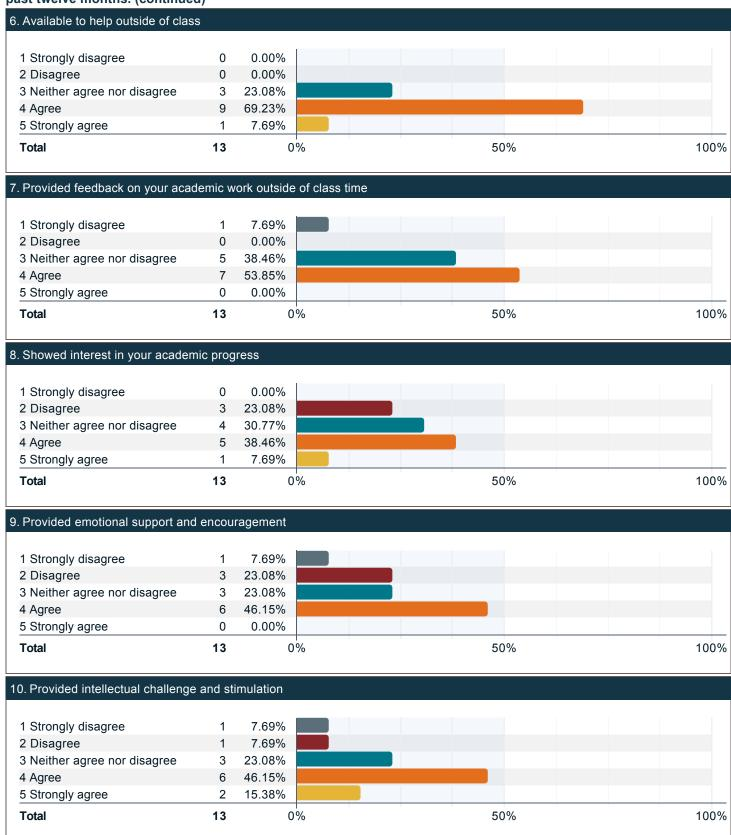
During the past twelve months, about how often have your professors done the following? (continued)



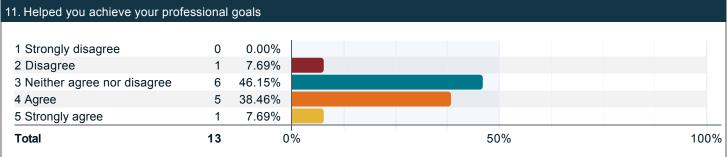
Please indicate to what extent you agree with the following statements with respect to your professors over the past twelve months.



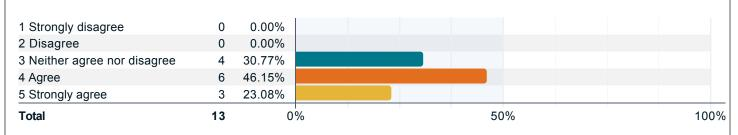
Please indicate to what extent you agree with the following statements with respect to your professors over the past twelve months. (continued)



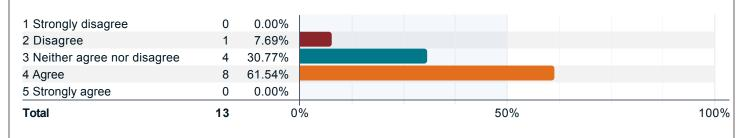
Please indicate to what extent you agree with the following statements with respect to your professors over the past twelve months. (continued)



12. Encouraged your ability to learn on your own



13. Used innovative technology to facilitate learning



Overall impression of the faculty.

Total	13	0%		50%	100
5 Excellent	2	15.38%			
4 Above average	6	46.15%			
3 Average	3	23.08%			
2 Below average	2	15.38%			
1 Extremely poor	0	0.00%			

Overall impression of Teaching Assistants (TA's).

Total	13	0%	5	0%	100
6 Did not have one	0	0.00%			
5 Excellent	4	30.77%			
4 Above average	4	30.77%			
3 Average	5	38.46%			
2 Below average	0	0.00%			
1 Extremely poor	0	0.00%			

Over the last twelve months, have you met with either of the following advisors?

over the last twelve months, have you met with either of the followi	ng advis	sors?		
1 Faculty advisor	7	53.85%		
2 Professional academic advisor (non-faculty advisor)	3	23.08%		
3 Both a faculty and a professional academic advisor	3	23.08%		
4 I did not meet with an advisor within the past twelve months	0	0.00%		
Total	13	0	% 50%	1009

Please rate the quality of your experience with a professional academic advisor.



3. Approachability of advisor

Total	6	0	%		50)%		100%
6 Not Applicable	0	0.00%						
5 Excellent	4	66.67%						
4 Very Good	2	33.33%						
3 Good	0	0.00%						
2 Fair	0	0.00%						
1 Poor	0	0.00%						

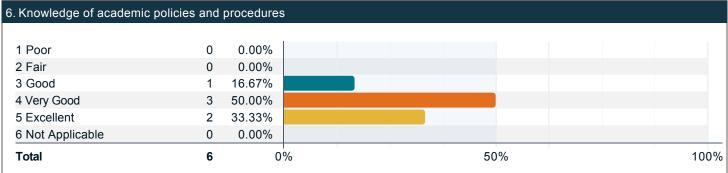
4. Sufficient time with advisor

Total	6	0	50%	100%
6 Not Applicable	0	0.00%		
5 Excellent	3	50.00%		
4 Very Good	1	16.67%		
3 Good	2	33.33%		
2 Fair	0	0.00%		
1 Poor	0	0.00%		

5. Advisor provided information about degree requirements and course sequencing

Total	6	0	50%	100%
6 Not Applicable	0	0.00%		
5 Excellent	2	33.33%		
4 Very Good	3	50.00%		
3 Good	1	16.67%		
2 Fair	0	0.00%		
1 Poor	0	0.00%		

Please rate the quality of your experience with a professional academic advisor. (continued)



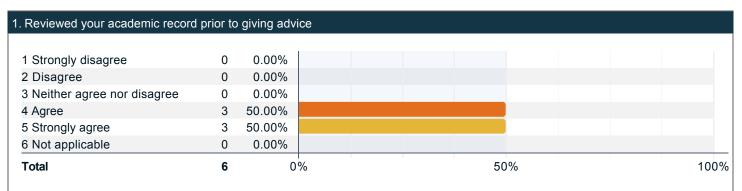
7. Ability to schedule appointment within two weeks

Total	6	0	%		50	0%		100%
6 Not Applicable	0	0.00%						
5 Excellent	4	66.67%						
4 Very Good	2	33.33%						
3 Good	0	0.00%						
2 Fair	0	0.00%						
1 Poor	0	0.00%						

8. Guidance about profession/career

Total	6	0	Ę	50%	100%
6 Not Applicable	0	0.00%			
5 Excellent	2	33.33%			
4 Very Good	3	50.00%			
3 Good	1	16.67%			
2 Fair	0	0.00%			
1 Poor	0	0.00%			

To what extent do you agree with the following statements about your professional academic advisor?



2. Discussed student support resources with you, such as tutoring, student organizations, disability resource center, counseling center, etc.

Total	6	0%		50%		100%
6 Not applicable	0	0.00%	 			
5 Strongly agree	2	33.33%				
4 Agree	2	33.33%				
3 Neither agree nor disagree	2	33.33%				
2 Disagree	0	0.00%				
1 Strongly disagree	0	0.00%				

3. Discussed other issues with you, such as issues with academics/study skills, finances, personal/social engagement, career/major, courses not offered/closed, etc.

Total	6	09	6		5	0%		100%
6 Not applicable	0	0.00%						
5 Strongly agree	2	33.33%						
4 Agree	4	66.67%						
3 Neither agree nor disagree	0	0.00%						
2 Disagree	0	0.00%						
1 Strongly disagree	0	0.00%						

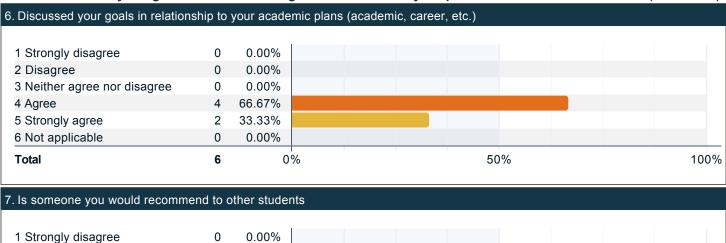
4. Helped you to understand your academic progress

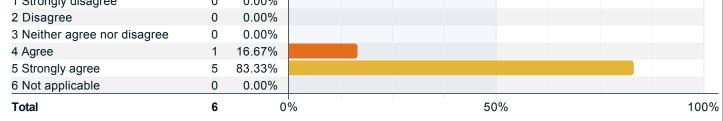
Total	6	09	50%	100%
6 Not applicable	0	0.00%		
5 Strongly agree	3	50.00%		
4 Agree	3	50.00%		
3 Neither agree nor disagree	0	0.00%		
2 Disagree	0	0.00%		
1 Strongly disagree	0	0.00%		

5. Was knowledgeable about your major, degree requirements/Flight Plan and course selections

Total	6	09	6	509	%	100%
6 Not applicable	0	0.00%				
5 Strongly agree	3	50.00%				
4 Agree	3	50.00%				
3 Neither agree nor disagree	0	0.00%				
2 Disagree	0	0.00%				
1 Strongly disagree	0	0.00%				

To what extent do you agree with the following statements about your professional academic advisor? (continued)





Please rate the quality of your experience with a faculty advisor.



3. Approachability of advisor

Total	10	0	%		50)%		100%
6 Not Applicable	0	0.00%						
5 Excellent	9	90.00%						
4 Very Good	1	10.00%						
3 Good	0	0.00%						
2 Fair	0	0.00%						
1 Poor	0	0.00%						

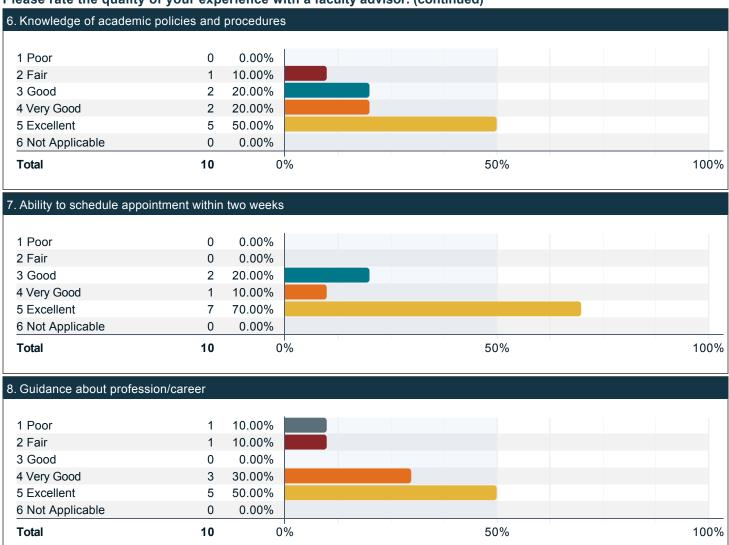
4. Sufficient time with advisor

Total	10	0	50%	100%
6 Not Applicable	0	0.00%		
5 Excellent	8	80.00%		
4 Very Good	1	10.00%		
3 Good	0	0.00%		
2 Fair	1	10.00%		
1 Poor	0	0.00%		

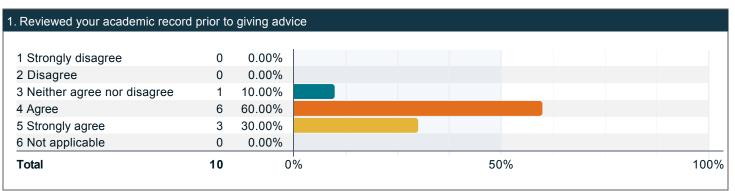
5. Advisor provided information about degree requirements and course sequencing

Total	10	0	50%	100%
6 Not Applicable	0	0.00%		
5 Excellent	5	50.00%		
4 Very Good	3	30.00%		
3 Good	0	0.00%		
2 Fair	1	10.00%		
1 Poor	1	10.00%		

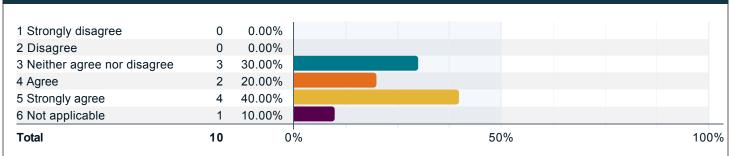
Please rate the quality of your experience with a faculty advisor. (continued)



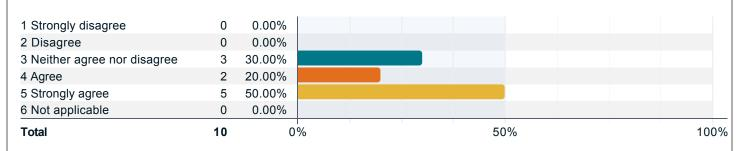
To what extent do you agree with the following statements about your faculty advisor?



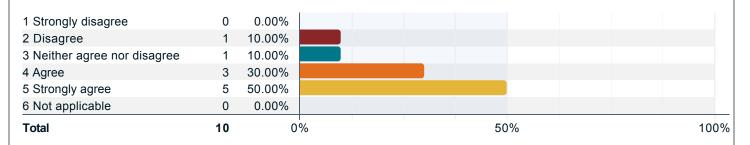
2. Discussed student support resources with you, such as tutoring, student organizations, disability resource center, counseling center, etc.



3. Discussed other issues with you, such as issues with academics/study skills, finances, personal/social engagement, career/major, courses not offered/closed, etc.



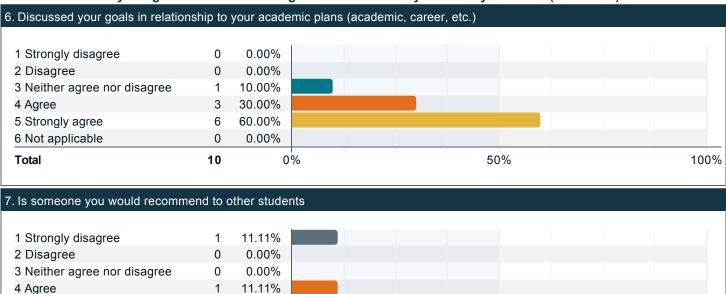
4. Helped you to understand your academic progress



5. Was knowledgeable about your major, degree requirements/Flight Plan and course selections

Total	10	0	6		50	%		100%
6 Not applicable	0	0.00%						
5 Strongly agree	6	60.00%						
4 Agree	2	20.00%						
3 Neither agree nor disagree	1	10.00%						
2 Disagree	1	10.00%						
1 Strongly disagree	0	0.00%						

To what extent do you agree with the following statements about your faculty advisor? (continued)



50%

Please indicate the primary reason you are currently undecided about a major.

0%

11.11%

77.78%

0.00%

7

0

9

1 Difficulty choosing among multiple majors of interest	3	23.08%		
2 No majors at UofL are of interest	1	7.69%		
3 The major I am interested in is not offered at UofL so I am looking for a different maj	0	0.00%		
4 The major I am interested in is not offered at UofL, so I plan to transfer to another ins	0	0.00%		
5 I transferred to A&S from another college/school at UofL and am exploring other majors	0	0.00%		
6 The major I want to declare requires a pre-requisite course I am having difficulty pas	1	7.69%		
7 Do not understand the process to declare my major in another academic unit/college	0	0.00%		
8 Need to raise GPA to meet admission requirements	1	7.69%		
9 Did not realize I was an undecided major	0	0.00%		
10 I am no longer undecided, I have taken steps to declare a major	7	53.85%		
11 Other	0	0.00%		
Total	13	0%	50%	10

Please indicate your intended major and the pre-requisite course you are having difficulty passing:

Comments A&P II

5 Strongly agree

6 Not applicable

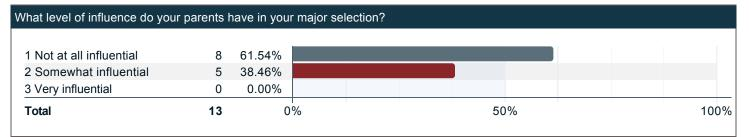
Total

100%

Please indicate which of the following UofL services would be helpful to you in declaring your major?

Respondent(s)	13	0%	50%	100%
Dther	1	4.35%		
None of the above	5	21.74%		
/olunteer in an organization related to a field of interest	4	17.39%		
Complete an internship related to a field of interest	4	17.39%		
/isit the Career Development Center to take a career inventory (MBTI, Strong Interest I	3	13.04%		
Attend the UofL Majors Fair	3	13.04%		
Attend the UofL Career Fair	3	13.04%		

What level of influence do your parents have in your major selection?



Have you explored the potential career options for major(s) you are considering with any of the following?

Respondent(s)	13	0	%	50%	100%
Not currently considering a major	1	2.38%			
Did not explore career options	0	0.00%			
Professional in the field	6	14.29%			
Friends	10	23.81%			
Parent/guardian	8	19.05%			
Staff member	2	4.76%			
Faculty member	3	7.14%			
Career Coach	1	2.38%			
Academic Advisor	11	26.19%			

How well informed are you about the admission requirements of the major(s) you are considering?

Fotal	13	0	50%	100%
4 Not currently considering a major	0	0.00%		
3 Very well informed	4	30.77%		
2 Well informed	9	69.23%		
1 Not well informed	0	0.00%		

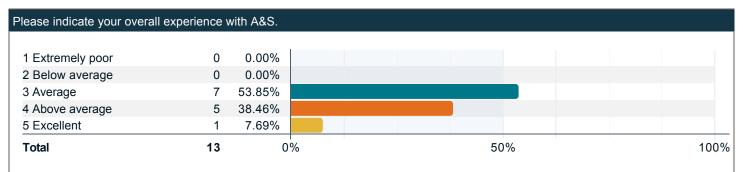
Please indicate your level of commitment to achieve admission into the major(s) you are considering (raise GPA, complete pre-requisite courses, etc.).

Please indicate your level of commitmer equisite courses, etc.).	nt to ach	ieve admis	sion into the maj	or(s) you are co	nsidering (rai	ise GPA, comp	lete pre-
1 Not at all committed	0	0.00%					
2 Somewhat committed	3	23.08%					
3 Very committed	10	76.92%					
4 Not currently considering a major	0	0.00%					
Total	13	0	%		50%		100%

Please indicate what you plan to do if you are not admitted into the major of your choice.

Please indicate what you plan to do if you are not admitted into the major of your choice.				
1 Select a different major within A&S at UofL	5	38.46%		
2 Select a different major in another College/School at UofL (e.g., College of Business)	2	15.38%		
3 Leave UofL and enroll in the major of my choice at another institution	1	7.69%		
4 I have not thought about what I would do if I am not admitted into the major of my cho	5	38.46%		
Total	13	0%	50%	1009

Please indicate your overall experience with A&S.



Indicate your overall level of satisfaction with your experiences at UofL.

