

# AY 2020-21 Graduating Senior Survey FULL REPORT - Quantitative Only - No Program-Specific Qs

Project Title: Graduating Senior Survey - Summer 2020

Survey Audience: **2793** Responses Received: **536** Response Ratio: **19.19%** 

#### **Report Comments**

\*\*Includes all respondents, regardless of completion.



Prepared by: IE Survey Creation Date: Tuesday, July 27, 2021

# Are you graduating with more than one academic program?

Are you graduating	with more than one a	academic p	rogram?			
1 Yes	55	10.34%				
2 No	477	89.66%				
Total	532	0	%	50%		100%

# In what college/school is your academic program?

Total	532	C	%		50	%		100%
9 School of Public Health & Information Sciences	10	1.88%						
8 School of Nursing	34	6.39%						
7 School of Music	5	0.94%						
6 School of Dentistry	15	2.82%						
5 Kent School of Social Work	10	1.88%						
4 J.B. Speed School of Engineering	69	12.97%						
3 College of Education & Human Development	100	18.80%						
2 College of Business	80	15.04%						
1 College of Arts & Sciences	209	39.29%						

# Please select your program from the College of Arts & Sciences programs listed below.

	~	0.070
1 American Sign Language Interpreting Studies	2	0.97%
2 Anthropology	7	3.40%
3 Art	13	6.31%
4 Art History	0	0.00%
5 Asian Studies	1	0.49%
6 Atmospheric Science	1	0.49%
7 Biology	26	12.62%
8 Chemistry	6	2.91%
9 Communication	30	14.56%
10 Criminal Justice	18	8.74%
11 English	7	3.40%
12 French	1	0.49%
13 Geography & Geosciences	2	0.97%
14 History	7	3.40%
15 Humanities	1	0.49%
16 Latin American & Latino Studies	0	0.00%
17 Liberal Studies	2	0.97%
18 Mathematics	1	0.49%
19 Pan-African Studies	0	0.00%
20 Philosophy	1	0.49%
21 Physics	4	1.94%
22 Political Science	17	8.25%
23 Psychology	46	22.33%
24 Sociology	5	2.43%
25 Spanish	1	0.49%
26 Sustainability	3	1.46%
27 Theatre Arts	1	0.49%
28 Women's & Gender Studies	3	1.46%
Total	206	0

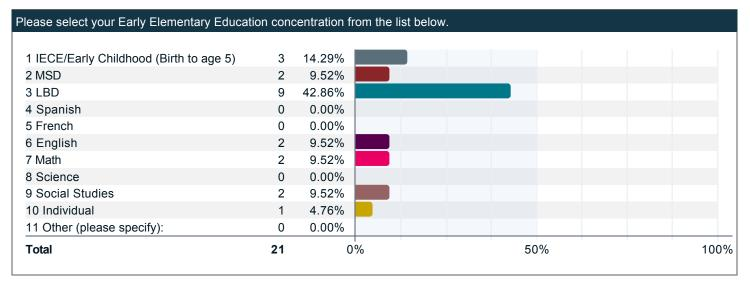
## Please select your program from the College of Business programs below.

26 6 0	32.50% 7.50% 0.00%						
26	32.50%						
~ ~	00 500/						
1	1.25%						
7	8.75%						
5	6.25%						
19	23.75%						
16	20.00%						
	19 5 7 1	16       20.00%         19       23.75%         5       6.25%         7       8.75%         1       1.25%	16       20.00%         19       23.75%         5       6.25%         7       8.75%         1       1.25%	16       20.00%         19       23.75%         5       6.25%         7       8.75%         1       1.25%	16       20.00%         19       23.75%         5       6.25%         7       8.75%         1       1.25%	16       20.00%         19       23.75%         5       6.25%         7       8.75%         1       1.25%	16       20.00%         19       23.75%         5       6.25%         7       8.75%         1       1.25%

# Please select your program from the College of Education & Human Development programs listed below.

#### Please select your program from the College of Education & Human Development programs listed below. 1 Early Elementary Education (includes all content areas) 21 21.65% 2 Health and Human Performance 18 18.56% 3 Middle School Education (includes all content areas) 4.12% 4 4 Secondary Education (includes all content areas) 4 4.12% **5** Sports Administration 15 15.46% 6 Organizational Leadership & Learning (OLL) 35 36.08% Total 97 0% 50% 100%

# Please select your Early Elementary Education concentration from the list below.



# Please select your Middle or Secondary Education concentration from the list below.

Please select your Middle or Secondary Education concentration	n from t	the list belo	w.		
1 Middle School - English	1	12.50%			
2 Middle School - Learning and Behavior Disorders (LBD)	2	25.00%			
3 Middle School - Mathematics	2	25.00%			
4 Middle School - Moderate/Severe Disabilities (MSD)	0	0.00%			
5 Middle School - Science	0	0.00%			
6 Middle School - Social Studies	0	0.00%			
7 Secondary - Biology	0	0.00%			
8 Secondary - Chemistry	0	0.00%			
9 Secondary - Earth and Space Science	0	0.00%			
10 Secondary - English	1	12.50%			
11 Secondary - Mathematics	0	0.00%			
12 Secondary - Physics	0	0.00%			
13 Secondary - Social Studies	2	25.00%			
14 French (P-12)	0	0.00%			
15 Music (P-12)	0	0.00%			
16 Spanish (P-12)	0	0.00%			
17 Other (please specify):	0	0.00%			
Total	8	0	%	50%	100%

# Please select your program from the J.B. Speed School of Engineering programs listed below.

#### Please select your program from the School of Music programs listed below.

otal	5	0%	50%	1009
Music Therapy (includes all concentrations)	1	20.00%		
Music Education (includes all concentrations)	3	60.00%		
Music (includes all concentrations)	1	20.00%		

# Are you an online program student? [Enrolled in an online-only degree program that is completed 100% online.]

re you an online pro	ogram student? [En	rolled in an oi	e-only degree program that is completed 100% online.]	
1 No	456	86.20%		
2 Yes	73	13.80%		
Total	529	0%	50%	100%

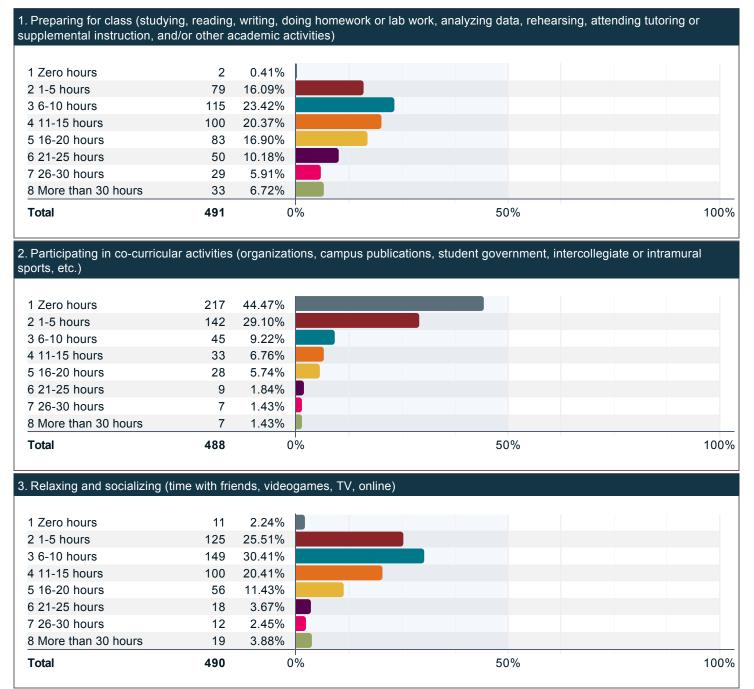
# As a student who is not completing an online-only program degree, how many online courses did you enroll in throughout the course of your academic program?

	211	10.1070	1		100
4 5 or more	211	46.78%			
3 3 - 4	111	24.61%			
21-2	87	19.29%			
1 None	42	9.31%			

### How many of these courses did you take because an in-person course was not available?

Total	407	0%	50%	100%
4 5 or more	66	16.22%		
3 3 - 4	113	27.76%		
21-2	137	33.66%		
1 None	91	22.36%		

# Please indicate the number of hours in an average 7-day week that you spend on the following activities.



4. Doing community service of	or volunteer	work		
1 Zero hours	231	47.14%		
2 1-5 hours	201	41.02%		
3 6-10 hours	39	7.96%		
4 11-15 hours	11	2.24%		
5 16-20 hours	5	1.02%		
6 21-25 hours	0	0.00%		
7 26-30 hours	1	0.20%		
8 More than 30 hours	2	0.41%		
Total	490	0	50%	100%

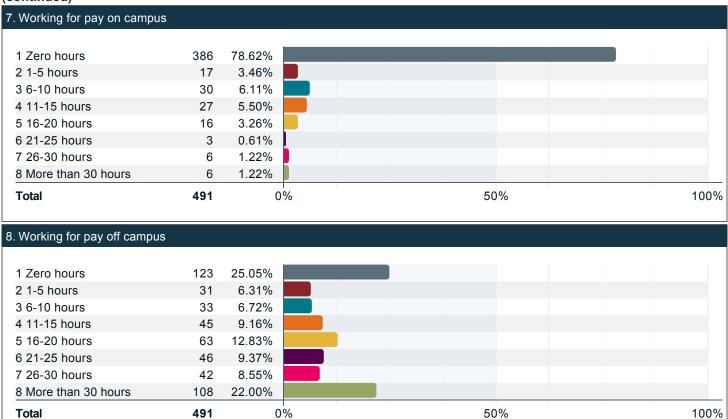
## 5. Commuting to campus

Total	490	0	50%	100%
8 More than 30 hours	3	0.61%		
7 26-30 hours	0	0.00%		
6 21-25 hours	3	0.61%		
5 16-20 hours	3	0.61%		
4 11-15 hours	13	2.65%		
3 6-10 hours	42	8.57%		
2 1-5 hours	237	48.37%		
1 Zero hours	189	38.57%		

# 6. Providing care for dependents (children, parents, etc.)

Total	491	0	50%	100%
8 More than 30 hours	33	6.72%		
7 26-30 hours	6	1.22%		
6 21-25 hours	6	1.22%		
5 16-20 hours	9	1.83%		
4 11-15 hours	15	3.05%		
3 6-10 hours	19	3.87%		
2 1-5 hours	45	9.16%		
1 Zero hours	358	72.91%		

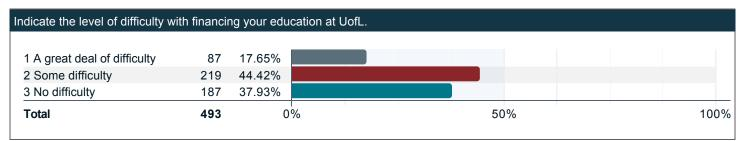
# Please indicate the number of hours in an average 7-day week that you spend on the following activities. (continued)



### Indicate your level of paid employment overall while attending UofL.

Total	493	0	6	50	%		100%
6 No work	56	11.36%					
5 Intermittent work	59	11.97%					
4 Part-time work OFF campus	192	38.95%					
3 Part-time work ON campus	64	12.98%					
2 Full-time work OFF campus	111	22.52%					
1 Full-time work ON campus	11	2.23%					

#### Indicate the level of difficulty with financing your education at UofL.



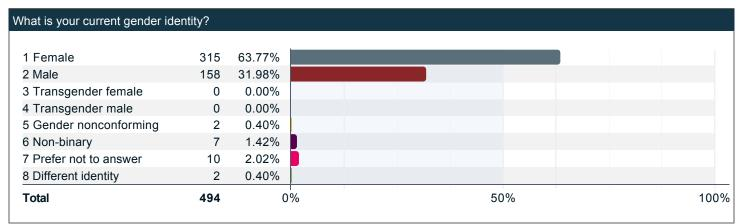
### Indicate the main resource used to finance your educational expenses.

Indicate the main resource used to finance your educat	tional ex	penses.					
1 Financial aid (grants, student loans, work study)	204	41.55%					
2 Private loans	28	5.70%					
3 Scholarships	81	16.50%					
4 Support from parents/guardians/significant other	100	20.37%					
5 Personal income/savings	27	5.50%					
6 Tuition remission (from UofL)	25	5.09%					
7 Tuition waiver or subsidies	6	1.22%					
8 Veterans administration GI Bill	20	4.07%					
Total	491	0	%	50	%		100%

# If it is taking you longer to graduate than you anticipated, please check all of the reasons that apply.

Respondent(s)	463	0	%	50%	100%
Other	25	2.70%			
Military obligations	9	0.97%			
Injury/Medical Issue(s)	20	2.16%			
Family obligations/Personal issues	62	6.70%			
Lost credits towards your academic program upon transferring to UofL	25	2.70%			
Withdrew for a semester(s) or took a semester(s) off	55	5.95%			
Remedial/developmental courses required	16	1.73%			
Added additional major or minor	23	2.49%			
Required course(s) was/were not offered when needed	59	6.38%			
Had to repeat one or more courses	85	9.19%			
Took a lighter course load to maintain GPA	46	4.97%			
Could not get into academic program on initial attempt	19	2.05%			
A decision to change your academic program added to your requirements	72	7.78%			
Tuition and other costs of attendance limited your enrollment	44	4.76%			
Worked to maintain lifestyle (entertainment, material goods)	39	4.22%			
Worked to pay educational expenses (tuition, fees, books, room/board)	74	8.00%			
Did not take longer than expected	252	27.24%			

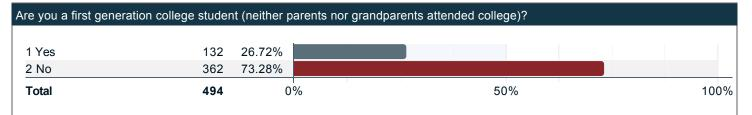
# What is your current gender identity?



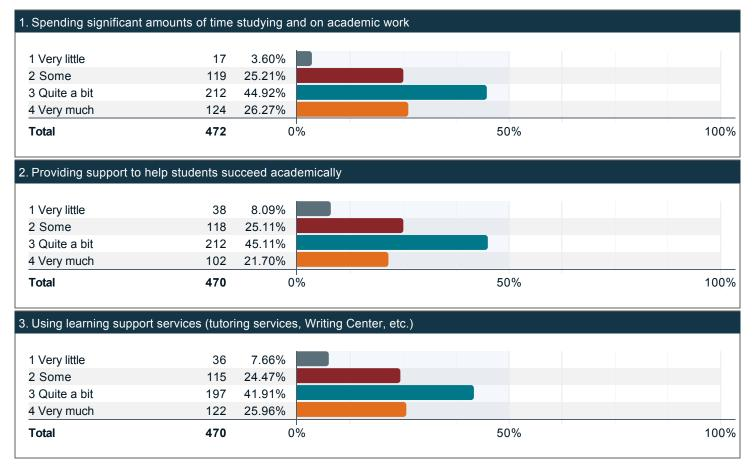
### Which of the following best describes your sexual orientation?

Total	494	0%	50%	1009
7 Prefer not to respond	28	5.67%		
6 Questioning or unsure	9	1.82%		
5 Another sexual orientation	12	2.43%		
4 Bisexual	52	10.53%		
3 Lesbian	8	1.62%		
2 Gay	7	1.42%		
1 Heterosexual	378	76.52%		

### Are you a first generation college student (neither parents nor grandparents attended college)?

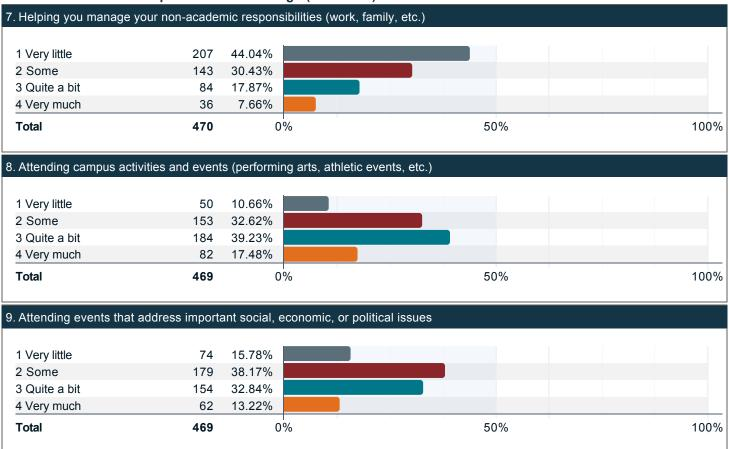


### How much does UofL emphasize the following?





#### How much does UofL emphasize the following? (continued)



### Please rate the quality of the following activities.

2.79%     19.53%       19.53%     16.95%       33.91%     22.32%       4.51%     1		
2.79% 19.53% 16.95% 33.91%		
2.79% 19.53% 16.95%		
2.79% <b>1</b> 9.53%		
2.79%		
ization or group		
0%	50%	100
3.63%		
21.58%		
10.47%		
32.69%		
3.42%		
	3.42%       28.21%       32.69%       10.47%       21.58%       3.63%	28.21%       32.69%       10.47%       21.58%       3.63%

#### 3. Community-based or service learning

Total	464	C	%	50%	1009
6 Didn't know about it	46	9.91%			
5 Didn't have opportunity to participate	94	20.26%			
4 Chose not to participate	113	24.35%			
3 Excellent	65	14.01%			
2 Good	134	28.88%			
1 Poor	12	2.59%			

#### 4. Work on a research project with a faculty member outside of courses or program requirements

Total	467	0	50%	100%
6 Didn't know about it	46	9.85%		
5 Didn't have opportunity to participate	171	36.62%		
4 Chose not to participate	124	26.55%		
3 Excellent	58	12.42%		
2 Good	56	11.99%		
1 Poor	12	2.57%		

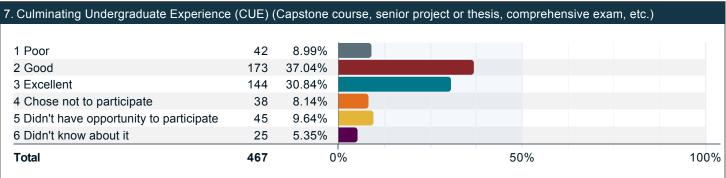
#### 5. Living Learning Communities (LLC's)

	468	0	% 50%	100%
6 Didn't know about it	85	18.16%		
5 Didn't have opportunity to participate	115	24.57%		
4 Chose not to participate	140	29.91%		
3 Excellent	38	8.12%		
2 Good	67	14.32%		
1 Poor	23	4.91%		

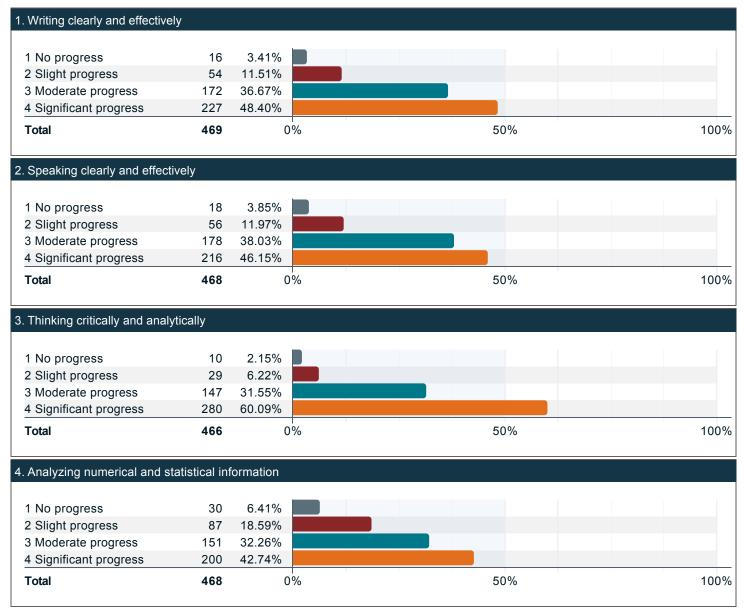
#### 6. Study Abroad

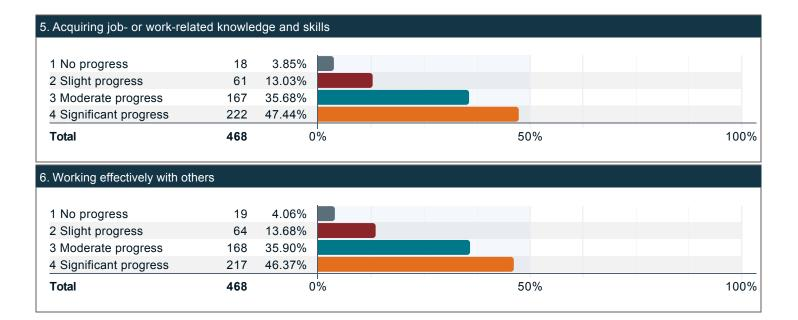
Total	466	0	50%	100%
6 Didn't know about it	12	2.58%		
5 Didn't have opportunity to participate	207	44.42%		
4 Chose not to participate	176	37.77%		
3 Excellent	30	6.44%		
2 Good	30	6.44%		
1 Poor	11	2.36%		

#### Please rate the quality of the following activities. (continued)



# Compared to your first year at UofL, how much progress have you made towards the following skills, knowledge, and personal development?





# Compared to your first year at UofL, how much progress have you made towards the following skills, knowledge, and personal development? (continued)

. Learning effectively on your	r own			
1 No progress	15	3.22%		
2 Slight progress	41	8.80%		
3 Moderate progress	133	28.54%		
4 Significant progress	277	59.44%		
Total	466	0%	50%	100
. Developing or clarifying a p	personal co	de of values and ethics		
1 No progress	24	5.14%		
2 Slight progress	75	16.06%		
3 Moderate progress	153	32.76%		
4 Significant progress	215	46.04%		
Total	467	0%	50%	100
. Understanding people of o	ther backgı	ounds (economic, racial/ethnic	, political, religious, nationality, etc.)	
1 No progress	22	4.70%		
2 Slight progress	22 49	4.70% <b>1</b> 0.47%		
2 Slight progress	49	10.47%		
2 Slight progress 3 Moderate progress	49 129	10.47%           27.56%	50%	100
2 Slight progress 3 Moderate progress 4 Significant progress	49 129 268 <b>468</b>	10.47%       27.56%       57.26%       0%	50%	100
2 Slight progress 3 Moderate progress 4 Significant progress Total	49 129 268 <b>468</b>	10.47%       27.56%       57.26%       0%	50%	100
2 Slight progress 3 Moderate progress 4 Significant progress <b>Total</b> 0. Solving complex real-wor	49 129 268 <b>468</b> Id problem	10.47% 27.56% 57.26% 0%	50%	100
<ul> <li>2 Slight progress</li> <li>3 Moderate progress</li> <li>4 Significant progress</li> <li>Total</li> <li>0. Solving complex real-wor</li> <li>1 No progress</li> <li>2 Slight progress</li> <li>3 Moderate progress</li> </ul>	49 129 268 <b>468</b> Id problem	10.47% 27.56% 57.26% 0% S 4.49%	50%	100
<ul> <li>2 Slight progress</li> <li>3 Moderate progress</li> <li>4 Significant progress</li> <li>Total</li> <li>0. Solving complex real-wor</li> <li>1 No progress</li> <li>2 Slight progress</li> </ul>	49 129 268 <b>468</b> Id problem 21 85	10.47% 27.56% 57.26% 0% s 4.49% 18.16%	50%	100
<ul> <li>2 Slight progress</li> <li>3 Moderate progress</li> <li>4 Significant progress</li> <li>Total</li> <li>0. Solving complex real-wor</li> <li>1 No progress</li> <li>2 Slight progress</li> <li>3 Moderate progress</li> </ul>	49 129 268 <b>468</b> Id problem 21 85 165	10.47% 27.56% 57.26% 0% S 4.49% 18.16% 35.26%	50%	100
<ul> <li>2 Slight progress</li> <li>3 Moderate progress</li> <li>4 Significant progress</li> <li>Total</li> <li>0. Solving complex real-wor</li> <li>1 No progress</li> <li>2 Slight progress</li> <li>3 Moderate progress</li> <li>4 Significant progress</li> </ul>	49 129 268 468 1d problem 21 85 165 197 468	10.47% 27.56% 57.26% 0% s 4.49% 18.16% 35.26% 42.09%		
<ul> <li>2 Slight progress</li> <li>3 Moderate progress</li> <li>4 Significant progress</li> <li><b>Total</b></li> <li>0. Solving complex real-wor</li> <li>1 No progress</li> <li>2 Slight progress</li> <li>3 Moderate progress</li> <li>4 Significant progress</li> <li>4 Significant progress</li> <li><b>Total</b></li> <li>1. Being an informed and ac</li> </ul>	49 129 268 468 1d problem 21 85 165 197 468	10.47% 27.56% 57.26% 0% s 4.49% 18.16% 35.26% 42.09%		
<ul> <li>2 Slight progress</li> <li>3 Moderate progress</li> <li>4 Significant progress</li> <li><b>Total</b></li> <li>0. Solving complex real-wor</li> <li>1 No progress</li> <li>2 Slight progress</li> <li>3 Moderate progress</li> <li>4 Significant progress</li> <li>4 Significant progress</li> <li><b>Total</b></li> <li>1. Being an informed and ac</li> <li>1 No progress</li> </ul>	49 129 268 <b>468</b> definition 21 85 165 197 <b>468</b> tive citizen	10.47% 27.56% 57.26% 0% S 4.49% 18.16% 35.26% 42.09% 0%		
<ul> <li>2 Slight progress</li> <li>3 Moderate progress</li> <li>4 Significant progress</li> <li><b>Total</b></li> <li>0. Solving complex real-wor</li> <li>1 No progress</li> <li>2 Slight progress</li> <li>3 Moderate progress</li> <li>4 Significant progress</li> <li>4 Significant progress</li> <li><b>Total</b></li> <li>1. Being an informed and ac</li> </ul>	49 129 268 468 10 problem 21 85 165 197 468 tive citizen 27	10.47% 27.56% 57.26% 0% S 4.49% 18.16% 35.26% 42.09% 0% 5.76%		
<ul> <li>2 Slight progress</li> <li>3 Moderate progress</li> <li>4 Significant progress</li> <li><b>Total</b></li> <li>0. Solving complex real-wor</li> <li>1 No progress</li> <li>2 Slight progress</li> <li>3 Moderate progress</li> <li>4 Significant progress</li> <li>4 Significant progress</li> <li>Total</li> <li>1. Being an informed and ac</li> <li>1 No progress</li> <li>2 Slight progress</li> <li>2 Slight progress</li> </ul>	49 129 268 <b>468</b> 1d problem 21 85 165 197 <b>468</b> tive citizen 27 88	10.47% 27.56% 57.26% 0% s 4.49% 18.16% 35.26% 42.09% 0% 5.76% 18.76%		

Compared to your first year at UofL, how much progress have you made towards the following skills, knowledge, and personal development? (continued)

1 No progress	41	8.74%		
2 Slight progress	90	19.19%		
3 Moderate progress	150	31.98%		
4 Significant progress	188	40.09%		
Total	469	0%	50%	100
Total	469	0%	50%	100
Total 3. Appreciating the arts	469	0%	50%	100
	469	0%	50%	100
	<b>469</b> 74	0%	50%	100
3. Appreciating the arts			50%	100
<ul><li>3. Appreciating the arts</li><li>1 No progress</li></ul>	74	15.81%	50%	100
<ul><li>3. Appreciating the arts</li><li>1 No progress</li><li>2 Slight progress</li></ul>	74 121	15.81% 25.85%	50%	100

# Indicate the rank of UofL when you were initially choosing a college to attend.

Total	473	0%	50%	100%
4 Third choice or lower	56	11.84%		
3 Second choice	105	22.20%		
2 First choice	193	40.80%		
1 Only choice	119	25.16%		

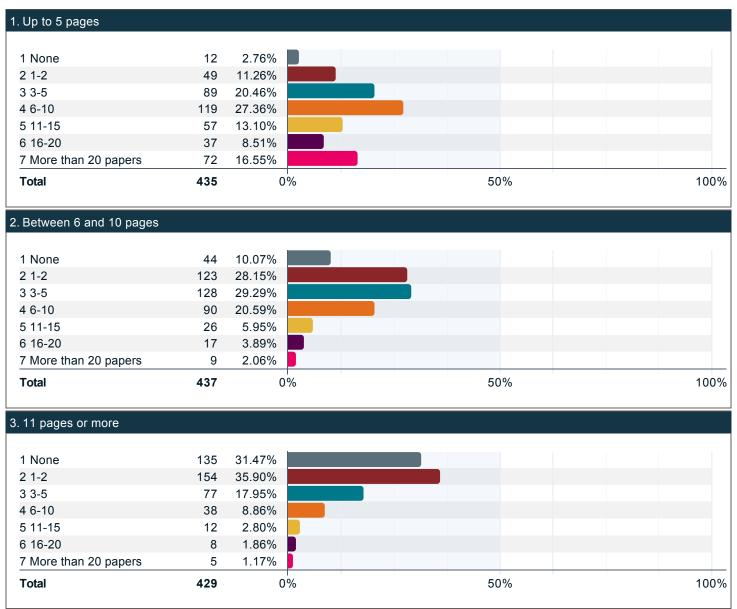
# To what extent has UofL met your college education expectations?

Total	474	09	D		50	)%		1009
5 Far above	75	15.82%						
4 Moderately above	118	24.89%						
3 Met expectations	208	43.88%						
2 Moderately below	57	12.03%						
1 Far below	16	3.38%						

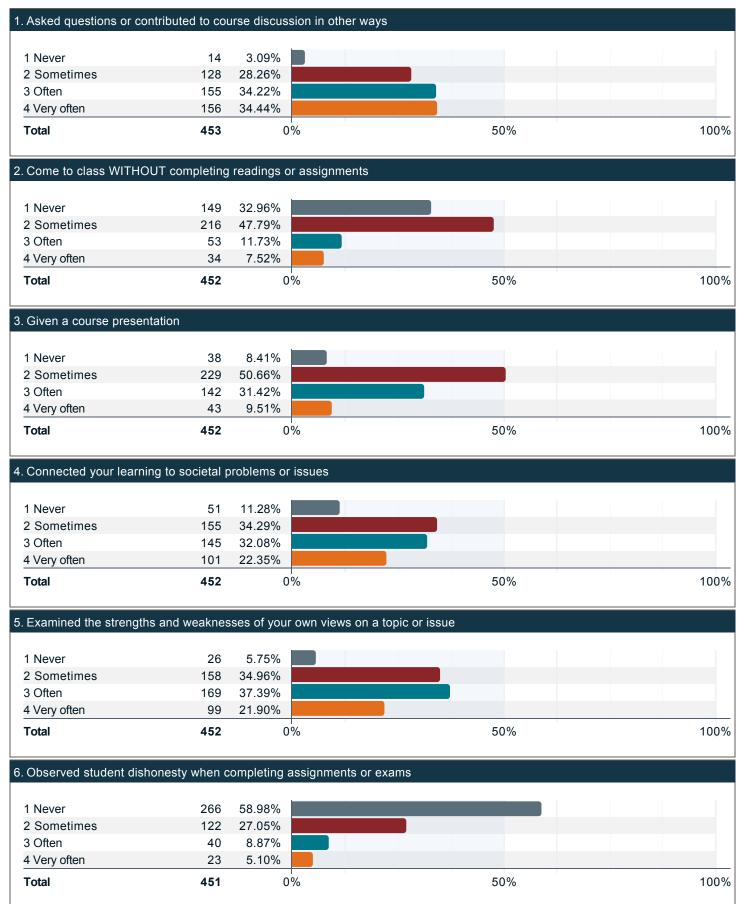
# If you could start college again, how likely would you be to enroll at UofL?

Total	473	0	%	50%	100%
4 Extremely likely	164	34.67%			
3 Likely	222	46.93%			
2 Unlikely	55	11.63%			
1 Extremely unlikely	32	6.77%			

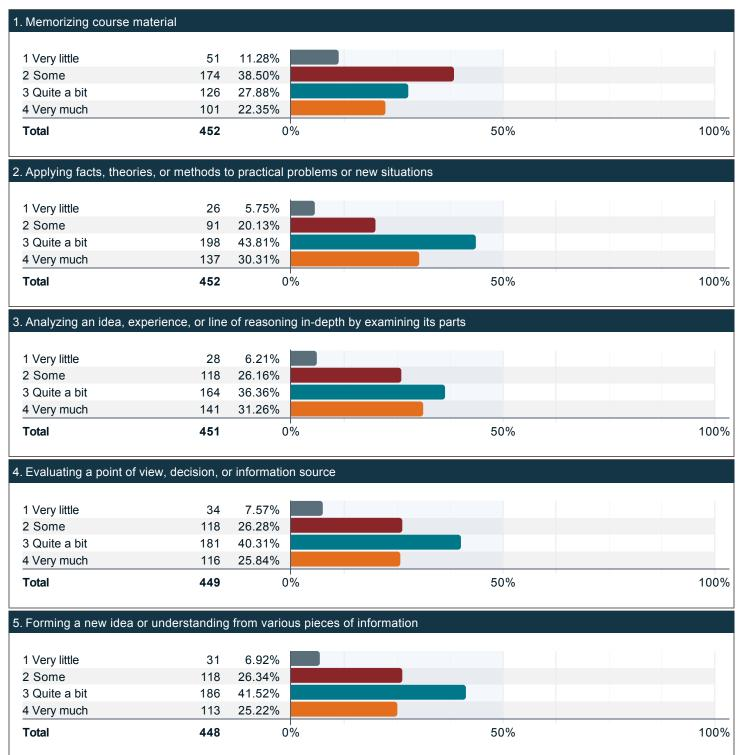
# Over the past twelve months, about how many papers, reports or other writing tasks of the following lengths have you been assigned (include those not yet completed).



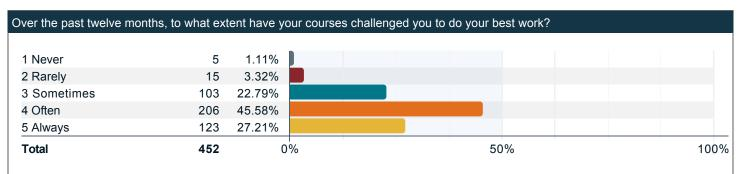
### Over the past twelve months, about how often have you done the following?



### Over the past twelve months, how much has your coursework emphasized the following?



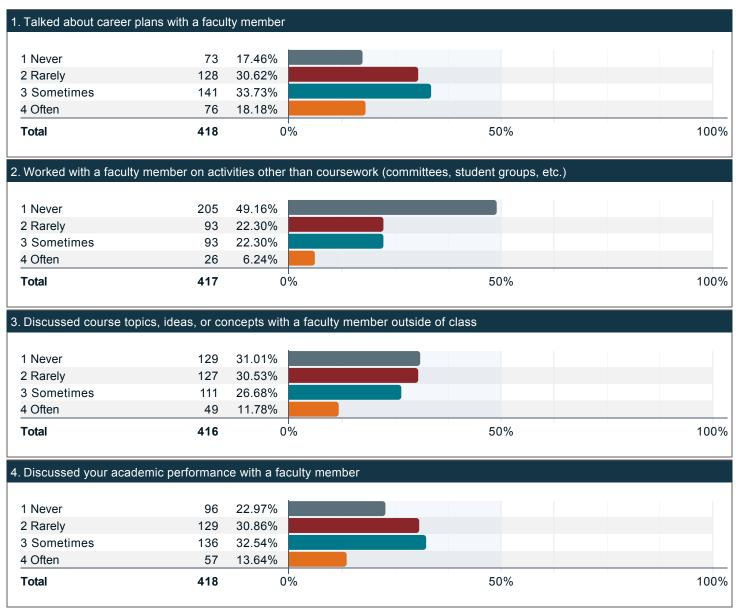
# Over the past twelve months, to what extent have your courses challenged you to do your best work?



#### Overall impression of academic standards at UofL.

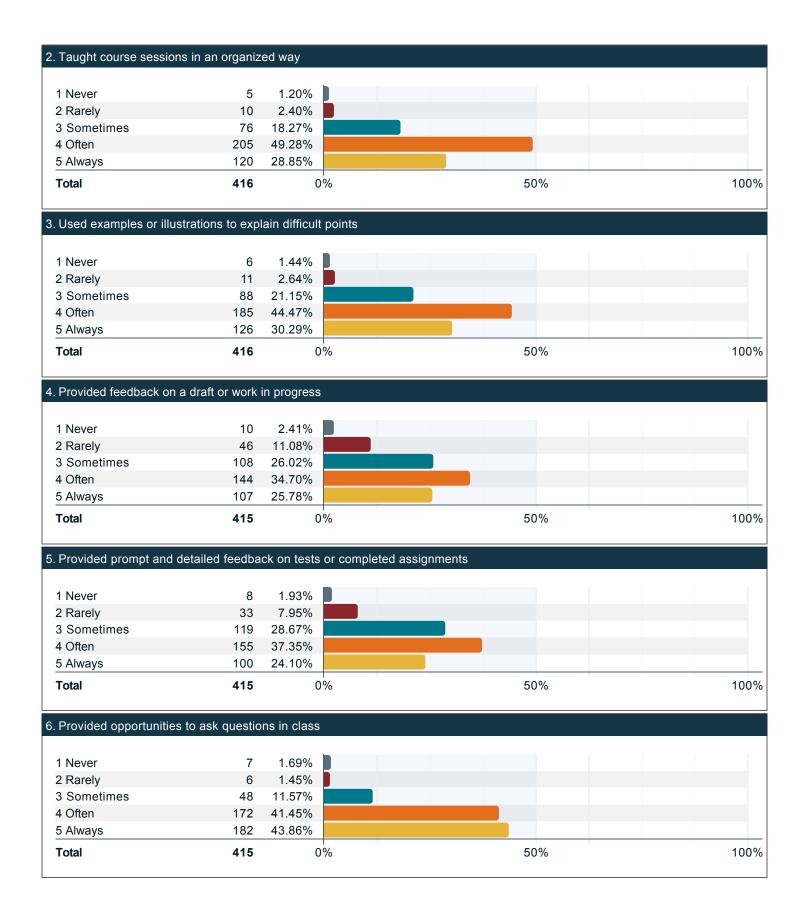
Total	455	0%		50%		1009
5 Excellent	86	18.90%				
4 Very good	156	34.29%				
3 Good	153	33.63%				
2 Fair	46	10.11%				
1 Poor	14	3.08%				

## During the past twelve months, about how often have you done the following?

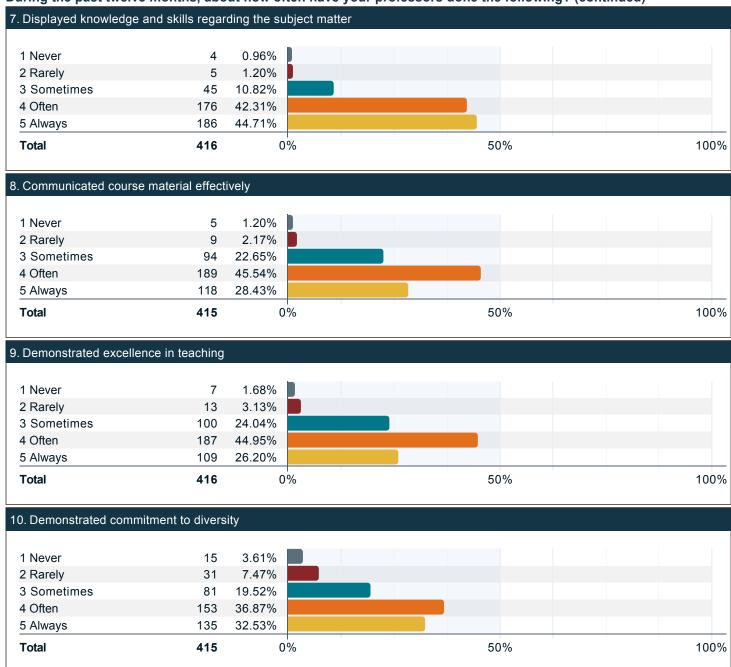


### During the past twelve months, about how often have your professors done the following?

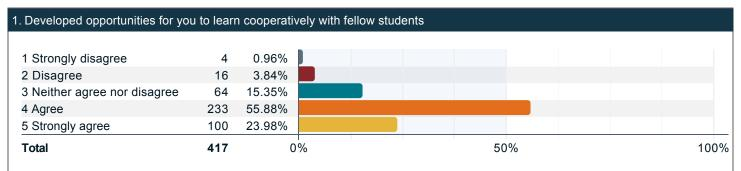


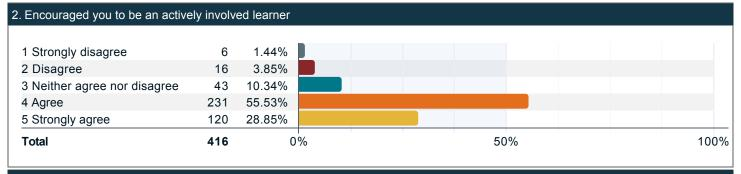


#### During the past twelve months, about how often have your professors done the following? (continued)



# Please indicate to what extent you agree with the following statements with respect to your professors over the past twelve months.





#### 3. Prepared carefully to teach their classes

Total	416	0	%		50	)%		100%
5 Strongly agree	108	25.96%						
4 Agree	217	52.16%						
3 Neither agree nor disagree	66	15.87%						
2 Disagree	16	3.85%						
1 Strongly disagree	9	2.16%						

#### 4. Treated students with respect

1 Strongly disagree	6	1.44%						
2 Disagree	11	2.64%						
3 Neither agree nor disagree	44	10.55%						
4 Agree	198	47.48%						
5 Strongly agree	158	37.89%						
Total	417	0	6		5	0%		100%

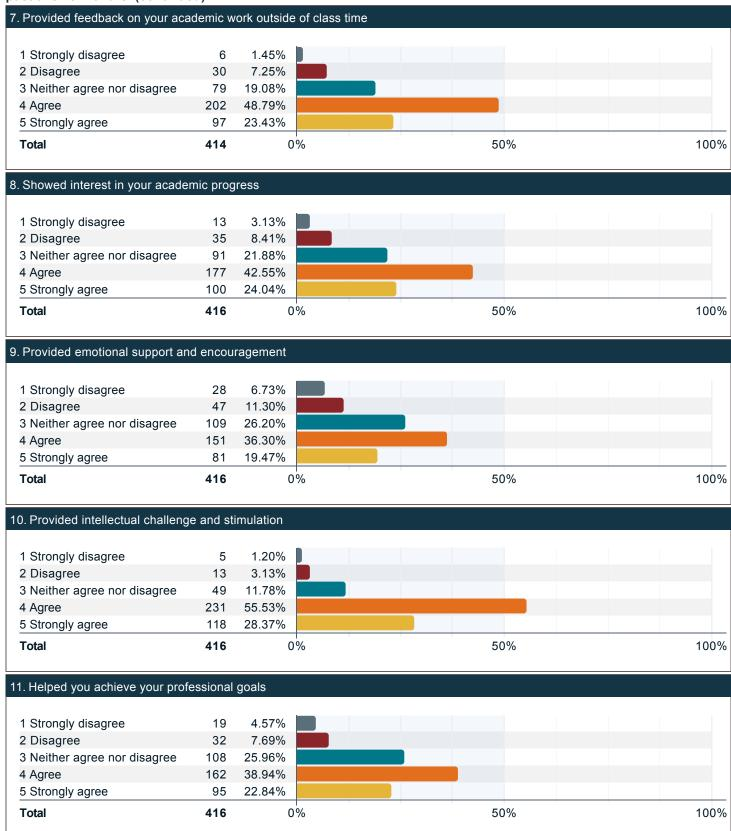
#### 5. Graded appropriately/fairly

Total	415	0%	50%	100%
5 Strongly agree	124	29.88%		
4 Agree	217	52.29%		
3 Neither agree nor disagree	49	11.81%		
2 Disagree	20	4.82%		
1 Strongly disagree	5	1.20%		

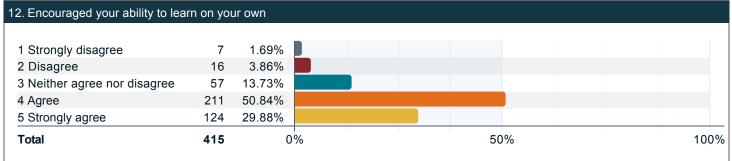
#### 6. Available to help outside of class

Total	415	0%	50%	100%
5 Strongly agree	122	29.40%		
4 Agree	221	53.25%		
3 Neither agree nor disagree	61	14.70%		
2 Disagree	8	1.93%		
1 Strongly disagree	3	0.72%		

# Please indicate to what extent you agree with the following statements with respect to your professors over the past twelve months. (continued)



# Please indicate to what extent you agree with the following statements with respect to your professors over the past twelve months. (continued)



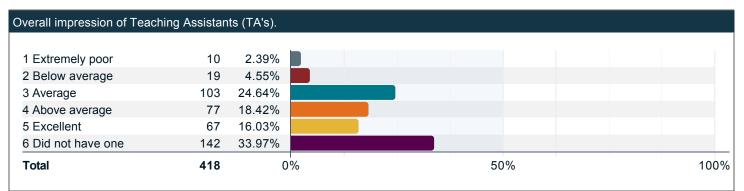
#### 13. Used innovative technology to facilitate learning

Total	412	0%	0	50%		100%
5 Strongly agree	98	23.79%				
4 Agree	196	47.57%				
3 Neither agree nor disagree	81	19.66%				
2 Disagree	25	6.07%				
1 Strongly disagree	12	2.91%				

#### Overall impression of the faculty.

Total	418	0%	50%	100
5 Excellent	110	26.32%		
4 Above average	187	44.74%		
3 Average	93	22.25%		
2 Below average	21	5.02%		
1 Extremely poor	7	1.67%		

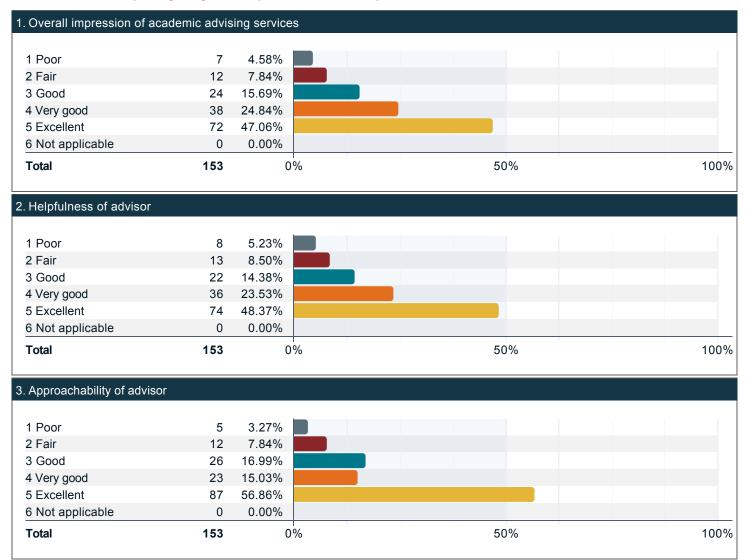
### **Overall impression of Teaching Assistants (TA's).**

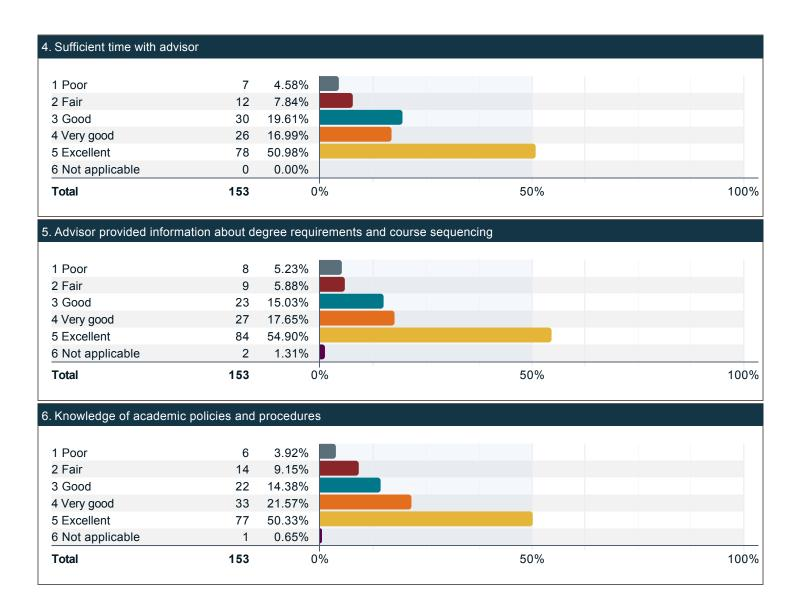


### Over the last twelve months, have you met with either of the following advisors?

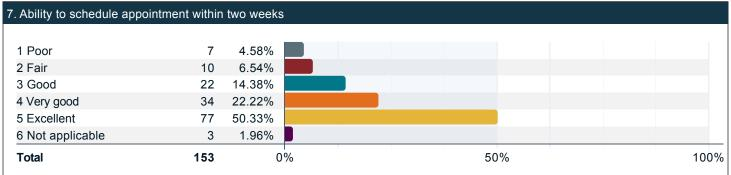
1 Faculty advisor	175	42.07%		
2 Professional academic advisor (non-faculty advisor)	78	18.75%		
3 Both a faculty and a professional academic advisor	79	18.99%		
4 I did not meet with an advisor within the past twelve months	84	20.19%		
 Total	416	0%	50%	100%

#### Please rate the quality of your experience with a professional academic advisor.





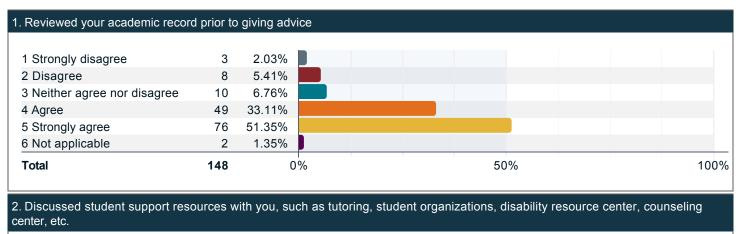
#### Please rate the quality of your experience with a professional academic advisor. (continued)

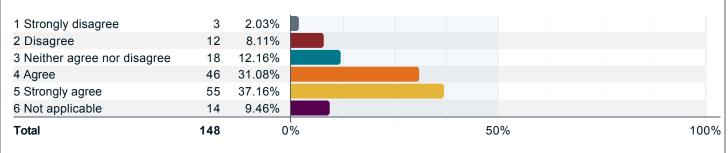


#### 8. Guidance about profession/career

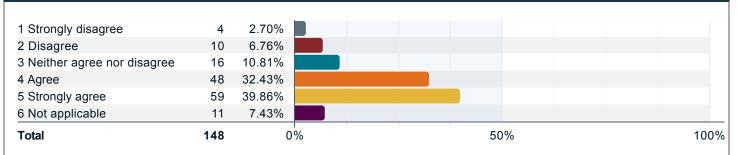
Total	153	0	50%	100%
6 Not applicable	7	4.58%		
5 Excellent	62	40.52%		
4 Very good	26	16.99%		
3 Good	26	16.99%		
2 Fair	17	11.11%		
1 Poor	15	9.80%		

# To what extent do you agree with the following statements about your professional academic advisor?





3. Discussed other issues with you, such as issues with academics/study skills, finances, personal/social engagement, career/major, courses not offered/closed, etc.



#### 4. Helped you to understand your academic progress

Total	148	0%	50%	100%
6 Not applicable	3	2.03%		
5 Strongly agree	77	52.03%		
4 Agree	52	35.14%		
3 Neither agree nor disagree	9	6.08%		
2 Disagree	3	2.03%		
1 Strongly disagree	4	2.70%		

#### 5. Was knowledgeable about your major, degree requirements/Flight Plan and course selections

Total	147	<del>ا</del> 09	50%	100%
6 Not applicable	1	0.68%		
5 Strongly agree	84	57.14%		
4 Agree	43	29.25%		
3 Neither agree nor disagree	10	6.80%		
2 Disagree	3	2.04%		
1 Strongly disagree	6	4.08%		

#### 6. Discussed your goals in relationship to your academic plans (academic, career, etc.)

Total	147	09	6		50	)%		100%
6 Not applicable	6	4.08%						
5 Strongly agree	69	46.94%						
4 Agree	45	30.61%						
3 Neither agree nor disagree	14	9.52%						
2 Disagree	7	4.76%						
1 Strongly disagree	6	4.08%						

#### To what extent do you agree with the following statements about your professional academic advisor? (continued)

1 Strongly disagree       7       4.76%       1 <th>Total</th> <th>147</th> <th>0</th> <th>50%</th> <th>100%</th>	Total	147	0	50%	100%
2 Disagree53.40%3 Neither agree nor disagree128.16%4 Agree4530.61%5 Strongly agree7853.06%	6 Not applicable	0	0.00%		
2 Disagree     5     3.40%       3 Neither agree nor disagree     12     8.16%		78	53.06%		
2 Disagree 5 3.40%	4 Agree	45	30.61%		
	3 Neither agree nor disagree	12	8.16%		
1 Strongly disagree 7 4.76%	2 Disagree	5	3.40%		
	1 Strongly disagree	7	4.76%		
. Is someone you would recommend to other students	,				

#### Please rate the quality of your experience with a faculty advisor.

53

0

121

242

21.90%

50.00%

0.00%

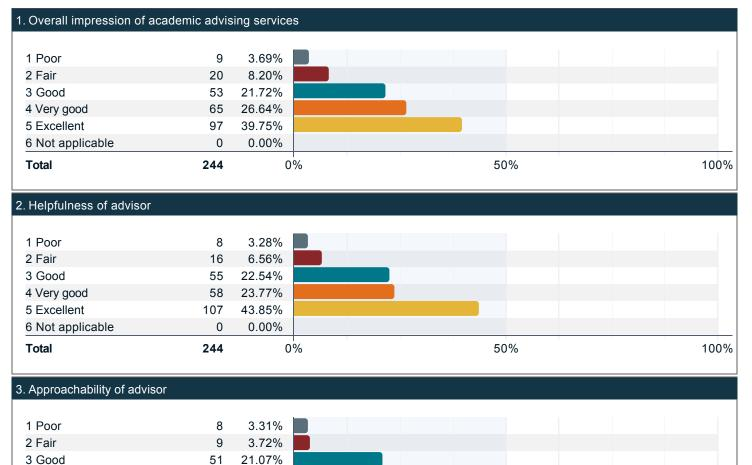
0%

4 Very good

5 Excellent

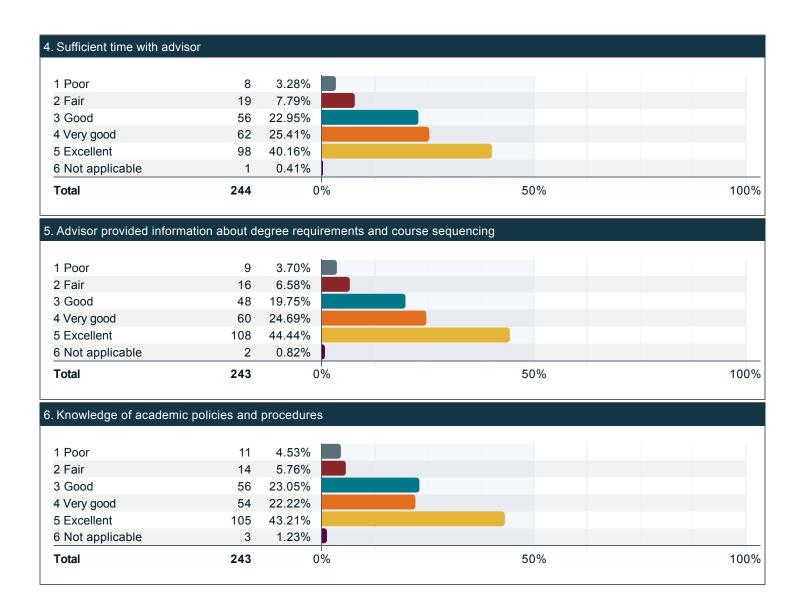
Total

6 Not applicable

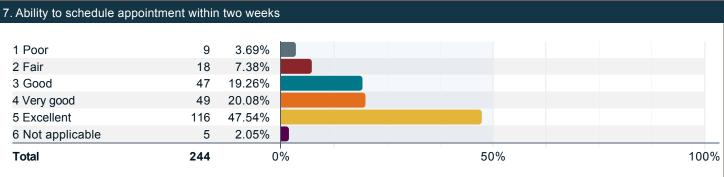


50%

100%



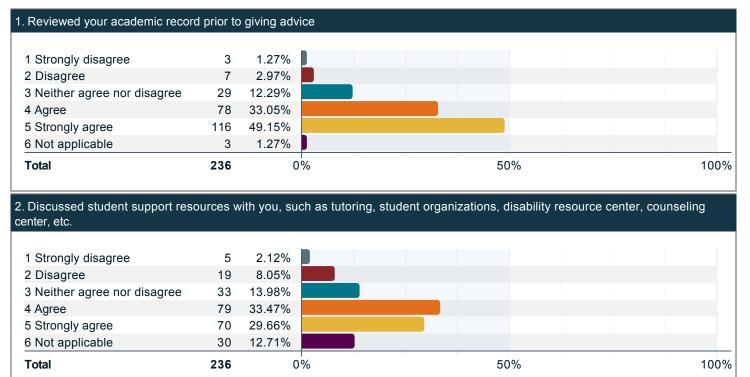
#### Please rate the quality of your experience with a faculty advisor. (continued)



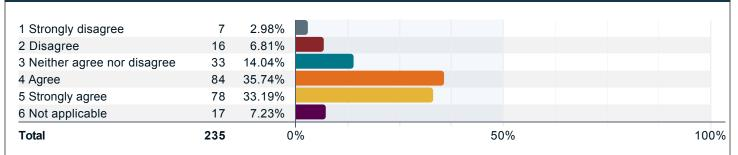
#### 8. Guidance about profession/career

Total	243	0	50%	100%
6 Not applicable	15	6.17%		
5 Excellent	85	34.98%		
4 Very good	46	18.93%		
3 Good	56	23.05%		
2 Fair	26	10.70%		
1 Poor	15	6.17%		

#### To what extent do you agree with the following statements about your faculty advisor?



3. Discussed other issues with you, such as issues with academics/study skills, finances, personal/social engagement, career/major, courses not offered/closed, etc.



#### 4. Helped you to understand your academic progress

Total	236	0%	50%	100%
6 Not applicable	3	1.27%		
5 Strongly agree	118	50.00%		
4 Agree	90	38.14%		
3 Neither agree nor disagree	15	6.36%		
2 Disagree	4	1.69%		
1 Strongly disagree	6	2.54%		

#### 5. Was knowledgeable about your major, degree requirements/Flight Plan and course selections

	-					
6 Not applicable	0	0.00%				
5 Strongly agree	119	50.42%				
4 Agree	87	36.86%				
3 Neither agree nor disagree	17	7.20%				
2 Disagree	6	2.54%				
1 Strongly disagree	7	2.97%				

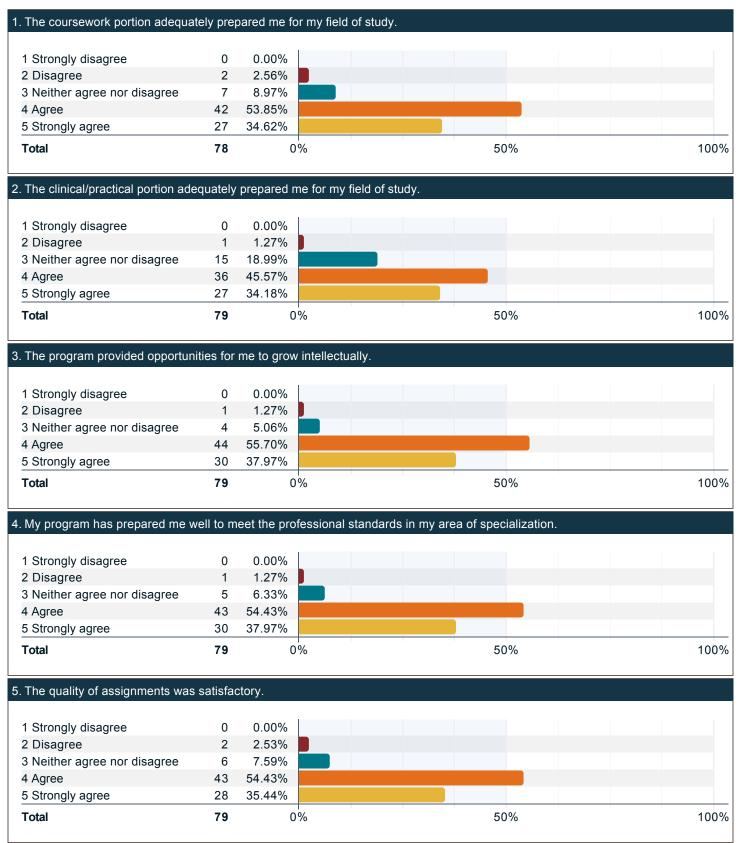
#### 6. Discussed your goals in relationship to your academic plans (academic, career, etc.)

Total	234	0	6	509	%		100%
6 Not applicable	2	0.85%					
5 Strongly agree	94	40.17%					
4 Agree	92	39.32%					
3 Neither agree nor disagree	28	11.97%					
2 Disagree	8	3.42%					
1 Strongly disagree	10	4.27%					

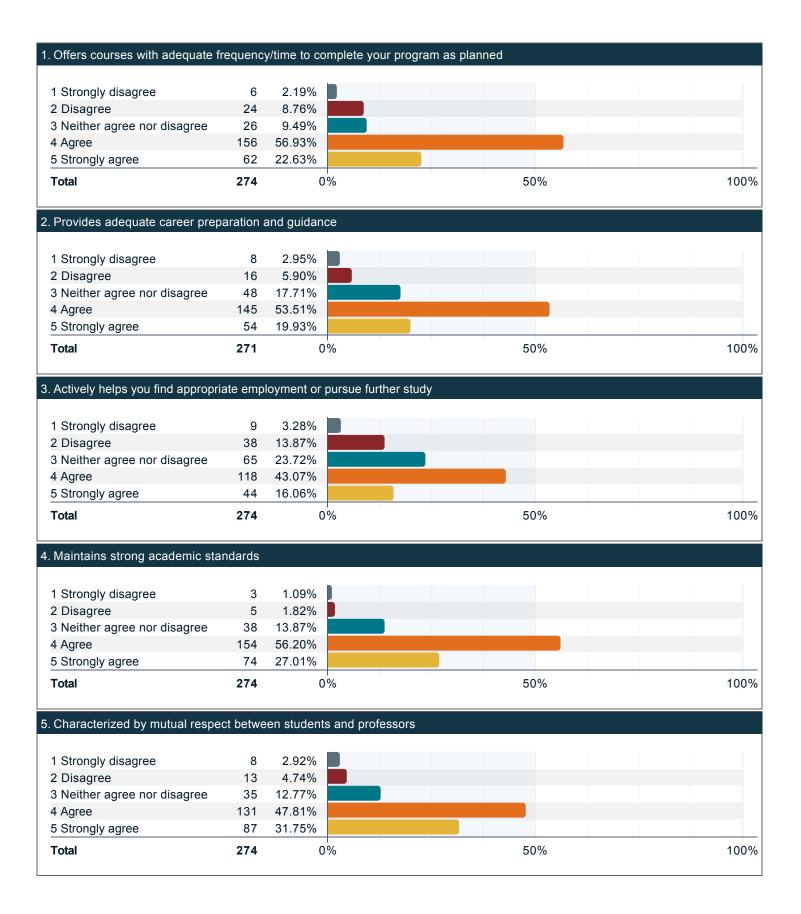
#### To what extent do you agree with the following statements about your faculty advisor? (continued)

Total	235	0	%		Į	50%		100%
6 Not applicable	0	0.00%				_		
5 Strongly agree	110	46.81%						
4 Agree	79	33.62%						
3 Neither agree nor disagree	30	12.77%						
2 Disagree	6	2.55%						
1 Strongly disagree	10	4.26%						
. Is someone you would recomn		other stude	115					

#### Please rate your level of agreement with the following.

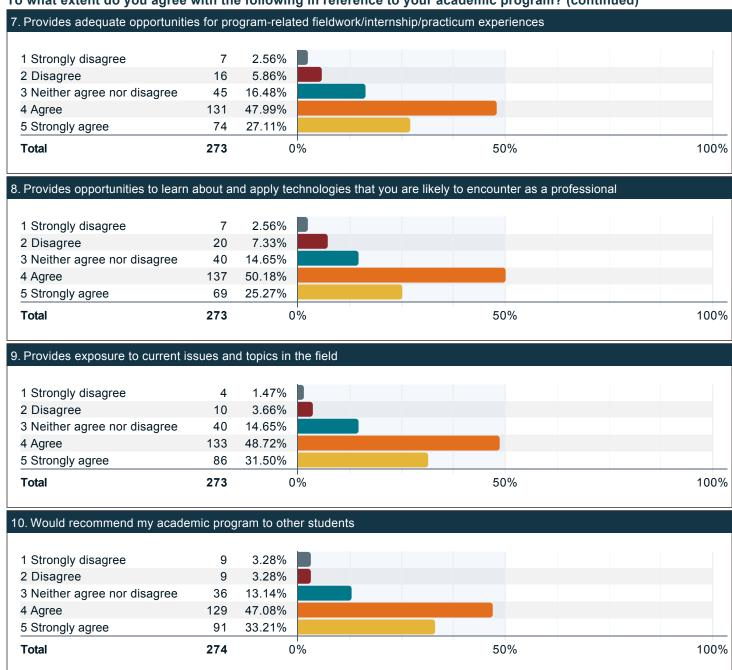


To what extent do you agree with the following in reference to your academic program?

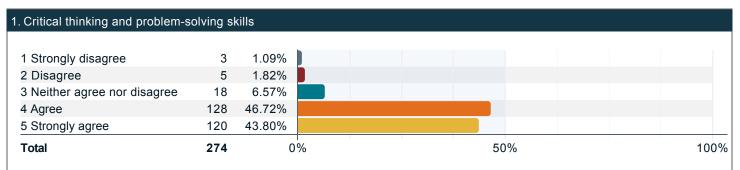


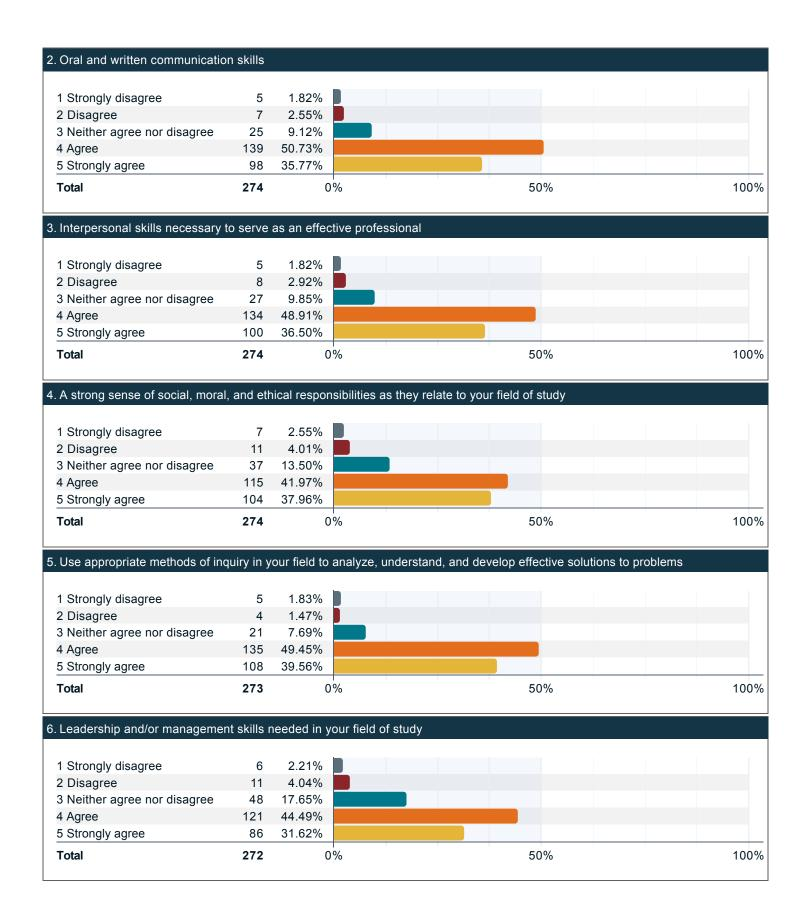
Total	274	0%	50%	100%
5 Strongly agree	83	30.29%		
4 Agree	114	41.61%		
3 Neither agree nor disagree	59	21.53%		
2 Disagree	10	3.65%		
1 Strongly disagree	8	2.92%		

#### To what extent do you agree with the following in reference to your academic program? (continued)

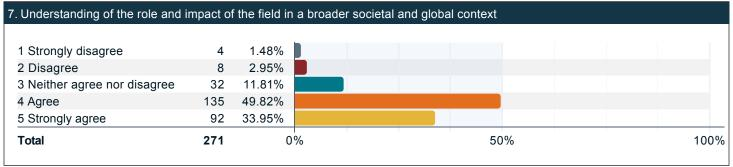


#### To what extent do you agree that your academic program helps in your development of the following?





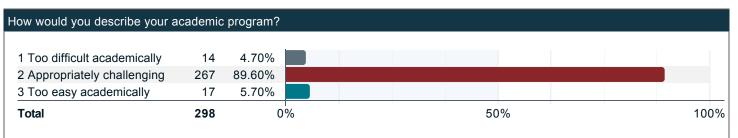
#### To what extent do you agree that your academic program helps in your development of the following? (continued)



# Please rate your level of satisfaction specific to your academic program with each of the following.

1 Very dissatisfied	7	2.38%		
2 Dissatisfied	15	5.10%		
3 Neither satisfied nor dissatisfied	23	7.82%		
4 Satisfied	162	55.10%		
5 Very satisfied	87	29.59%		
Total	294	0	50%	1009
Usefulness of texts and course mate	erials			
1 Very dissatisfied	10	3.39%		
2 Dissatisfied	25	8.47%		
3 Neither satisfied nor dissatisfied	52	17.63%		
4 Satisfied	142	48.14%		
5 Very satisfied	66	22.37%		
Total	295	0	50%	100
Relevance of coursework to expecte	d career			
1 Very dissatisfied	9	3.07%		
2 Dissatisfied	12	4.10%		
3 Neither satisfied nor dissatisfied	39	13.31%		
3 Neither satisfied nor dissatisfied	154	52.56%		
4 Satisfied	104			
	79	26.96%		

#### How would you describe your academic program?



#### Overall experience with your academic program.

Total	301	0%		50%	100%
5 Excellent	85	28.24%			
4 Above average	106	35.22%			
3 Average	87	28.90%			
2 Below average	19	6.31%			
1 Extremely poor	4	1.33%			

## What is likely to be your primary employment plans after graduation?

380	~	)%	50%		100%
38	10.00%				
48	12.63%				
0	0.00%				
8	2.11%				
2	0.53%				
30	7.89%				
254	66.84%				
	30 2 8 0 48 38	30         7.89%           2         0.53%           8         2.11%           0         0.00%           48         12.63%           38         10.00%	30       7.89%         2       0.53%         8       2.11%         0       0.00%         48       12.63%         38       10.00%	30       7.89%         2       0.53%         8       2.11%         0       0.00%         48       12.63%         38       10.00%	30       7.89%         2       0.53%         8       2.11%         0       0.00%         48       12.63%         38       10.00%

## Do you have a job offer/are you currently employed?

Do you have a job of	fer/are you currently	employed?		
1 Yes	227	59.27%		
2 No	156	40.73%		
Total	383	0%	50%	100%

#### What is likely to be your primary continuing education plans after graduation?

3 Possibly continuing education (unsure at this time)	101	26.37%	
•	101	26.37%	
2 Continuing education in the near future	102	26.63%	
1 Immediately continuing education	115	30.03%	

#### Have you been accepted to a continuing education program?

Have you been accep	oted to a continuing	education p		
1 Yes 2 No	88 295	22.98% 77.02%		
Total	383	0%	50%	100%

## Would you consider your employment related to your major?

Would you consider y	your employment re	lated to your ma	?	
1 No 2 Yes	44 142	23.66% 76.34%		
Total	186	0%	50%	100%

## Did you hold your position while attending UofL?

Did you hold your po	osition while attendir	ng UofL?		
1 No	64	35.36%		
2 Yes	117	64.64%		
Total	181	0%	50%	100%

#### Please select the job sector which BEST describes your employment.

lease select the job sector which BEST describes your employment.				
1 Advanced Manufacturing (production, process development, quality assurance, main	18	10.34%		
2 Consumer and Business Services (financial services, human resources, payment p	29	16.67%		
3 Food & Beverage (food production, restaurant, hospitality, corporate)	17	9.77%		
4 Health Enterprises & Lifelong Wellness & Aging (direct patient care, diagnostic, ther	41	23.56%		
5 Information Technology (information support/services, programming & software deve	12	6.90%		
6 Logistics and Supply Chain Management (procurement, transportation operations,	13	7.47%		
7 Construction (construction, property management, real estate/leasing)	7	4.02%		
8 Education (p-12, higher education)	23	13.22%		
9 Nonprofit (American Red Cross, Doctors without Borders, Rotary International, etc.)	7	4.02%		
10 Freelance (independent consultant, etc.)	3	1.72%		
11 Entrepreneurial (building a business, etc.)	4	2.30%		
 Total	174	0%	50%	100

#### What is the name of firm or organization where you work?

Comments	
Access Ventures	
Advantage Solutions	
Altec Industries	
Amazon	

Comments
ASUS computer international
Basic Fun
Big Springs Country Club
Biscuit Belly
Boy Scouts of America Florida Sea Base
Brown Forman
Bullitt County Public Schools/Bernheim Middle School
CDM Services
Classic melodies
CMTA, Inc.
Confidential
Currently working at UPS
Day Spring
Derby City Pizza
Develop Louisville
Diversified Automation Inc.
Eaton Golf Pride
Educational Resources
El Toro
Enterprise
European Wax Center Family Allergy and Asthma
Family Health Centers
Fincastle Heights
Flex 7 Firness
Frazier Kentucky History Museum
Gathering club
GE
GE Appliances
GE Appliances
GE Appliances
GE Appliances
Gold's Gym
GPD
Hatteras Bowls
HRC
Humana
Humana
Humana
Humana Inc.
Infinite Smiles
J Harrod's Restaurant
JCPS Crosby Middle
Jefferson Country Public Schools
Jefferson County Public Schools

Comments
Jefferson County Public Schools
Kentucky Farm Breau
Kentucky School of Phlebotomy
Kids Care Academy
Kindred Healthcare
LaRosa's
Leedco Interior Systems
LG&E
LGE and KU
Louisville Gas and Electric
Louisville metro office of housing
Lubrizol
Magnolia Dental
Main and clay
Maxey Industries
McKesson
MedCenter One
Metro Gov
Multiple options mortgage services
N/A
NASA Marshall Space Flight Center
New York Life Insurance
None of your business
Northwest Community Healthcare
Norton Audubon
Norton Children's Hospital
Norton Healthcare
Norton Healthcare
Norton Healthcare
Norton Hospital
Norton Women's and Children
Nyrb
Okes Lawn & Landscape, Inc.
Old 502 Winery
Owensboro Health
Owensboro health regional hospital
Penske
Pharmacord
ProMedia Group
Pushing Film
Rue Gilt Groupe
Ryder Logistics
Sharetea
SHC @ Hillcrest
Siemens Software
Silhouette Day Spa
Simba Sales

Comments
Solaris Diagnostics
sports MLS
st. matthews care center
St.Martha SChool
Starbucks Manufacturing
Steak and Bourbon
Stoneway LLC
Summit Healthcare Regional Medical Center
Sweet & Savory
Target
Target
Texas RoadHouse
The Path to Success Learning Center
The Post
The Salvation Army
TNAA
Total Quality Logistics
Total Quality Logistics
Tractor Supply Company
Trinity HIgh School
U.S.Specialties
Universal Woods
University of Kentucky – Healthcare
University of Louisville
University of Louisville
University of Louisville Athletics
University of Louisville Health Science Campus
University of Louisville Hospital
University of Louisville Men's Basketball
University of Utah
UofL A&S Advising
UofL Health
UPS
UPS Worldport
Urban Outfitters
US Army Corps of Engineers
US BANK
USGS
Verizon
Wing Zone
Yanfeng Interior Automotive

Comments		
Yum brand		
Yum! Brands		
Yum! Brands		

## What is your working title?

Comments
2LT, US ARMY
7th Grade Special Education Teacher
8th grade math teacher
Account Coordinator
account manager
Accountant III
Accounts Receivable Representative
Ad Operations Intern
Administrative assistant
ADT staff
Analyst
Associate Design Engineer
Banker
Barista
Bartender
Bartista
Billing Clerk
Billing Integrity Associate
Biological Technician
Brand Ambassador
Brand Ambassador
Broker
Building & Systems Engineering, Business Professional
Business Account Manager
Business Partner, Senior
Cafe associate
Case Manager
Chemical Engineer I
Civil Engineer
confidential
Coordinator
Delivery Associate
Delivery Driver
Dental assistant that will progress to dental hygienist after completing licensure
Dental hygienist
Design Associate
Developer
Digital Marketing Intern
Director
Donor Relations and Database Manager

Comments
ECE Instructional Assistant
Edison
EEDP – Mechanical
Engineer
Engineer specialist
Environmental Science Teacher
Equipment Operator
Event Specialist
Exit Booth Agent
Expo
Financial Aid Counselor
Front-Line Sup/Hazmat Auditor Supervisor
General Manager
Guest Advocate
Guest Service Advocate/Cashier/Closing Expert
Guest Service Associate
Guest Services Employee
Homeless Outreach Worker
Hostess, Server
Information Systems Communications Specialist
Instructor
Intake specialist
Intern
Intern
Island Mate
IT student Assistant
Laboratory Technician
Leasing professional
loader
loan originator assistant
Logistics Account Executive
Logistics Lead
Maintenance Mechanic Lead
Manager
Marketing Coordinator
Marketing Manager
Material control analyst
Material Expeditor/ Carpenter
Mechanical Engineer
Military Police
N/A
NASA Pathways Intern
Network Admin
New Product Development Engineer
None of your business
Nurse
Operations Engineer

Comments
Operations Supervisor
Organizational Development Training Specialist
Owner and Educator
Package handler
Patient Access Coordinator
Patient Care Assistant Patient Care Associate
Personal Trainer
PICU RN
President/Owner
Prgms. Asst. Sr.
Process engineer
Program Assistant
Program Assistant
Program Assistant, Sr.
Project Manager
Property Accountant
Property Book Officer
Property Manager
Quality Engineer
Quality Engineer I
Reading Interventionist
Registered Nurse
Registered Nurse (RN)
Research and Development Engineering Co-op
Research Development and Test Evaluation NCO
RN
RN
RN
RPA Developer
Sales Associate
Security Assistant
Senior Enterprise Data Governance Professional
Senior Professional
Senior Site Reliability Engineer
Server
Server
Server
Service Professional
ServiceNow Developer
Soccer player
social service assistant

Comments
Software Developer
Software Intern
Special Needs Instructional Assistnant
SRNA
Staff accountant
Supervisor
Supply Chain Compliance
Teacher
Teacher
Teacher
Team Member
Fechnical Support
raining military police in the military
Fraining Supervisor
Jps driver
/arsity assistant offensive line coach
/oice and Piano teacher
Narehouse Management Systems Coordinator
Nellness Assistant

## Please specify the U.S. State, U.S. territory, or international location of where your job is located.

Please specify the U.S. State, U.S.	territory, or internatio	nal location	of where	your job is	located.		
1 Alabama	1	0.64%					
2 Alaska	0	0.00%					
3 Arizona	1	0.64%					
4 Arkansas	0	0.00%					
5 California	2	1.27%					
6 Colorado	0	0.00%					
7 Connecticut	0	0.00%					
8 Delaware	0	0.00%					
9 Florida	2	1.27%					
10 Georgia	1	0.64%					
11 Hawaii	0	0.00%					
12 Idaho	0	0.00%					
13 Illinois	3	1.91%					
14 Indiana	3	1.91%					
15 Iowa	0	0.00%					
16 Kansas	0	0.00%					
17 Kentucky	130	82.80%					
18 Louisiana	0	0.00%					
19 Maine	0	0.00%					
20 Maryland	0	0.00%					
21 Massachusetts	0	0.00%					
22 Michigan	1	0.64%					
23 Minnesota	0	0.00%					
24 Mississippi	0	0.00%					
25 Missouri	1	0.64%					
26 Montana	0	0.00%					
27 Nebraska	0	0.00%					

Total	157	0%	50%	100%
56 International, please specify the country:	1	0.64%		
55 U.S. Virgin Islands	0	0.00%		
54 Puerto Rico	0	0.00%		
53 Northern Mariana Islands	0	0.00%		
52 Guam	0	0.00%		
51 Wyoming	0	0.00%		
50 Wisconsin	0	0.00%		
49 West Virginia	0	0.00%		
48 Washington, D.C.	0	0.00%		
47 Washington	0	0.00%		
46 Virginia	0	0.00%		
45 Vermont	0	0.00%		
44 Utah	1	0.64%		
43 Texas	3	1.91%		
42 Tennessee	0	0.00%		
41 South Dakota	0	0.00%		
40 South Carolina	1	0.64%		
39 Rhode Island	0	0.00%		
38 Pennsylvania	0	0.00%		
37 Oregon	1	0.64%		
36 Oklahoma	1	0.64%		
35 Ohio	1	0.64%		
34 North Dakota	0	0.00%		
33 North Carolina	2	1.27%		
32 New York	0	0.00%		
31 New Mexico	0	0.00%		
30 New Jersey	1	0.64%		
28 Nevada 29 New Hampshire	0	0.00%		

## Please specify the city.

omments
rlington Heights
ustin
ustin
oca Raton
rooks
uckner
uckner
hicago
incinnati
incinnati
restwood
restwood
lizabethtown
ort Benning
ort Knox
ort leonard wood
rankfort

Pi: Sill         Gaston         Huntsville         Indianapois         Jaffersonville         La Grange         La Grange         La Grange         La Grange         Louisville	Comments																																																		
GasionHunksvileIndinanspoilsJafersonvileLa GrangeLa GrangeLa GrangeLa GrangeLa GrangeLa vistopionLa vistopionLouisvile <tr< td=""><td></td></tr<>																																																			
HutsvilleIndinapoiisJefferson/leLa GrangeLa GrangeLexingtonLexingtonLouisville<																																																			
Indinapolis           Jefresovilie           La Grange           La Grange           La Grange           La Stangon           La Stangon           Louisvilie           Lo																																																			
JeffsrowlieLa GrangeLa GrangeLa GrangeLa GrangeLa GrangeLexingtonLexingtonLouisvileLou																																																			
La Grange         La Grange         Lexington         Lexington         Louisville																																																			
Laringen         Lexington         Lexington         Louisville																																																			
LexingtionLexingtionLouisville <td></td>																																																			
LexingtonLouisville																																																			
Louisville <td></td>																																																			
Louisville <td></td>																																																			
Louisville <td></td>																																																			
Louisville         Louisville      L																																																			
Louisville <td></td>																																																			
Louisville         Louisville      L																																																			
Louisville <td></td>																																																			
Louisville <td></td>																																																			
Louisville <td></td>																																																			
Louisville																																																			
Louisville <td></td>																																																			
Louisville																																																			
Louisville <td></td>																																																			
Louisville         Louisville <tr td="">         Louisville<td></td></tr> <tr><td>Louisville<td></td></td></tr> <tr><td>Louisville<td></td></td></tr> <tr><td>Louisville<td></td></td></tr> <tr><td>Louisville<td></td></td></tr> <tr><td>Louisville<td>Louisville</td></td></tr> <tr><td>Louisville<td>Louisville</td></td></tr> <tr><td>Louisville<td>Louisville</td></td></tr> <tr><td>Louisville<td>Louisville</td></td></tr> <tr><td>LouisvilleLouisvilleLouisvilleLouisvilleLOUISVILLELouisville<td>Louisville</td></td></tr> <tr><td>LouisvilleLouisvilleLouisvilleLOUISVILLELouisville<td>Louisville</td></td></tr> <tr><td>LouisvilleLouisvilleLOUISVILLELouisville<td>Louisville</td></td></tr> <tr><td>Louisville<td>Louisville</td></td></tr> <tr><td>Louisville LOUISVILLE Louisville Louisville Louisville Louisville Louisville Louisville Louisville</td><td>Louisville</td></tr> <tr><td>LOUISVILLE Louisville Louisville Louisville Louisville louisville Louisville</td><td>Louisville</td></tr> <tr><td>Louisville Louisville Louisville Louisville louisville Louisville Louisville</td><td>Louisville</td></tr> <tr><td>Louisville Louisville Louisville louisville Louisville Louisville</td><td>LOUISVILLE</td></tr> <tr><td>Louisville Louisville louisville Louisville Louisville</td><td>Louisville</td></tr> <tr><td>Louisville Louisville Louisville Louisville</td><td>Louisville</td></tr> <tr><td>Louisville louisville Louisville</td><td>Louisville</td></tr> <tr><td>louisville Louisville Louisville</td><td>Louisville</td></tr> <tr><td>Louisville Louisville</td><td>Louisville</td></tr> <tr><td>Louisville</td><td>louisville</td></tr> <tr><td></td><td>Louisville</td></tr> <tr><td>Louisville</td><td>Louisville</td></tr> <tr><td></td><td>Louisville</td></tr>		Louisville <td></td>		Louisville <td></td>		Louisville <td></td>		Louisville <td></td>		Louisville <td>Louisville</td>	Louisville	Louisville LOUISVILLE Louisville Louisville Louisville Louisville Louisville Louisville Louisville	Louisville	LOUISVILLE Louisville Louisville Louisville Louisville louisville Louisville	Louisville	Louisville Louisville Louisville Louisville louisville Louisville Louisville	Louisville	Louisville Louisville Louisville louisville Louisville Louisville	LOUISVILLE	Louisville Louisville louisville Louisville Louisville	Louisville	Louisville Louisville Louisville Louisville	Louisville	Louisville louisville Louisville	Louisville	louisville Louisville Louisville	Louisville	Louisville Louisville	Louisville	Louisville	louisville		Louisville	Louisville	Louisville		Louisville														
Louisville <td></td>																																																			
Louisville <td></td>																																																			
Louisville <td></td>																																																			
Louisville <td></td>																																																			
Louisville <td>Louisville</td>	Louisville																																																		
Louisville <td>Louisville</td>	Louisville																																																		
Louisville <td>Louisville</td>	Louisville																																																		
Louisville <td>Louisville</td>	Louisville																																																		
LouisvilleLouisvilleLouisvilleLouisvilleLOUISVILLELouisville <td>Louisville</td>	Louisville																																																		
LouisvilleLouisvilleLouisvilleLOUISVILLELouisville <td>Louisville</td>	Louisville																																																		
LouisvilleLouisvilleLOUISVILLELouisville <td>Louisville</td>	Louisville																																																		
Louisville <td>Louisville</td>	Louisville																																																		
Louisville LOUISVILLE Louisville Louisville Louisville Louisville Louisville Louisville Louisville	Louisville																																																		
LOUISVILLE Louisville Louisville Louisville Louisville louisville Louisville	Louisville																																																		
Louisville Louisville Louisville Louisville louisville Louisville Louisville	Louisville																																																		
Louisville Louisville Louisville louisville Louisville Louisville	LOUISVILLE																																																		
Louisville Louisville louisville Louisville Louisville	Louisville																																																		
Louisville Louisville Louisville Louisville	Louisville																																																		
Louisville louisville Louisville	Louisville																																																		
louisville Louisville Louisville	Louisville																																																		
Louisville Louisville	Louisville																																																		
Louisville	louisville																																																		
	Louisville																																																		
Louisville	Louisville																																																		
	Louisville																																																		

Comments	
Louisville	

Comments
Louisville
Lousiville
Morristown
N/A
New Albany
Nicholasville
None of your business
Owensboro
Owensboro
Owensboro
Paducah
Paducah
Portland
Prospect
Salt Lake City
Shelbyville
Sheperdsville
Shepherdsville
Show Low
Summerland Key
Waves
vvavco

## Is your role paid or unpaid?

Is your role paid or unpa	id?			
1 Paid	0	0.00%		
2 Unpaid	0	0.00%		
Total	0	0%	50%	100%

## What is your annual pre-tax salary?

Total	181	0%		50%		100%
13 Prefer not to answer	21	11.60%				
12 \$150,000 or more	2	1.10%				
11 \$100,000-\$149,999	2	1.10%				
10 \$90,000-\$99,999	3	1.66% 📙				
9 \$80,000-\$89,999	5	2.76%				
8 \$70,000-\$79,999	10	5.52%				
7 \$60,000-\$69,999	19	10.50%				
6 \$50,000-\$59,999	16	8.84%				
5 \$40,000-\$49,999	24	13.26%				
4 \$30,000-\$39,999	24	13.26%				
3 \$20,000-\$29,999	13	7.18%				
2 \$10,000-\$19,999	30	16.57%				
1 Less than \$10,000	12	6.63%				

# If you have received one or are receiving one, what is your guaranteed bonus in U.S. dollars this year?

Comments
\$1,000
\$5,000
\$7,500
~1200
0
0
0
0
0
0
0
0
0
0
0
0
1.00
15000

Comments
1670.00
1700
2500
300
4%
4,000
4000
500
500
7000
7500
7500
ldk
N/A
n/a
N/A
N/A N/A
N/A N/A
n/a
N/A
N/A N/A
N/A N/A
N/A
na
No
no
No
None
none
none of your business
not sure
Unsure but will be provided with a bonus at ups upon graduating
Zero

# How did you search for or find out about your current employment opportunity? (Check all that apply).

Respondent(s)	171	0%	50%	100%
Other source(s), please specify:	17	7.94%		
Websites for individual companies/organizations	29	13.55%		
Professional networking with industry contacts	22	10.28%		
Online social networking sites (e.g. Facebook, LinkedIn)	13	6.07%		
Friend or family member told me about it	60	28.04%		
A professional organization/association	9	4.21%		
Print or online newspaper classifieds	4	1.87%		
General web job board (e.g. Monster.com, Indeed, etc.)	22	10.28%		
Faculty contacts/Professor forwarded me opportunities	9	4.21%		
University sponsored online job posting service (Cards CareerLink, Cards Career Co	6	2.80%		
University of Louisville's Career Development Center Career Fair(s)	23	10.75%		

## Since your current position is not related to your degree program/major, please indicate why.

Since your current position is not related to your degree program/major, please indicate why.							
1 I found a more desirable position in another field	6	14.63%					
2 I was unable to find a position related to my degree program/major	6	14.63%					
3 I have not seriously looked for a position related to my degree program/major	23	56.10%					
4 Other, please specify:	6	14.63%					
Total	41	0%	50%	100%			
		• / •		,			

## Please provide the name of your service branch.

Comments	
Army	

#### What is your rank?

Comments
2LT
Chief Warrant Officer Three
Sergeant Firts Class
SFC
SFC

٦

## Would you consider your continuing education related to your major?

Would you consider	your continuing edu	cation relate	ed to your major	?			
1 No	14	16.47%					
2 Yes	71	83.53%					
Total	85	0	%		50%		100%

#### I am continuing my education:

ition:			
72	83.72%		
14	16.28%		
86	0%	50%	100%
	72 14	72 83.72% 14 16.28%	72       83.72%         14       16.28%

## Do you plan to continue your education in a field related to your major?

Do you plan to conti	nue your education i	n a field relate	your major?	
1 No	23	18.11%		
2 Yes	104	81.89%		
Total	127	0%	50%	100%
	121	0 /0	0070	

#### I plan to continue my education:

		0%	50%	100
2 Part-time	49	39.20%		
1 Full-time	76	60.80%		

#### What is the name of the institution you are attending/attended for continuing your education?

Comments
American College of Sports Medicine
Brandeis
Case Western Reserve University School of Medicine
Columbia University
Dallas Theological Seminary
Duke University
Duke University
Georgia Institute of Technology
luman rescourse
I.B. Speed school of engineering
Kent School of Social Work

Comments
Kentucky State University
ogan University
ouis D. Brandeis School of Law
ouisville
Aaster in Computer Science
ione of your business
Northern Kentucky University
Not sure yet
Dhio University
Spalding University
St. George's University
Still deciding between 5 Law Schools
The University of Louisville
Tufts University
J of L Kent School
Jk college of pharmacy
JLSD
Jniversity of Buenos Aires
-
Jniversity of Cincinnati College of Law
Jniversity of Kentucky
Jniversity of Louisville

Comments
University of Louisville
University of Louisville – JB Speed School of Engineering
University of Louisville Kent School of Social Work
University of Louisville School of Medicine
University of Louisville Speed School of Engineering
University of Michigan – Ann Arbor
University of South Florida
University of Tennessee Health Science Center
University of Texas–Austin
University of Virginia School of Medicine
UofL
UofL Speed School
Washington University
William and Mary Law School
Xavier University

# Please specify the U.S. State, U.S. territory, or international location of where your institution or program is located.

Please specify the U.S. State, U.S.	territory, or internatio	nal location	of where your institution or program is located.
1 Alabama	0	0.00%	
2 Alaska	0	0.00%	
3 Arizona	0	0.00%	
4 Arkansas	0	0.00%	
5 California	1	1.30%	
6 Colorado	0	0.00%	
7 Connecticut	0	0.00%	
8 Delaware	0	0.00%	
9 Florida	1	1.30%	
10 Georgia	0	0.00%	
11 Hawaii	0	0.00%	
12 Idaho	0	0.00%	
13 Illinois	0	0.00%	
14 Indiana	0	0.00%	
15 Iowa	0	0.00%	
16 Kansas	0	0.00%	
17 Kentucky	58	75.32%	
18 Louisiana	0	0.00%	
19 Maine	0	0.00%	
20 Maryland	0	0.00%	
21 Massachusetts	1	1.30%	

22 Michigan	1	1.30%		
23 Minnesota	0	0.00%		
24 Mississippi	0	0.00%		
25 Missouri	2	2.60%		
26 Montana	0	0.00%		
27 Nebraska	0	0.00%		
28 Nevada	0	0.00%		
29 New Hampshire	0	0.00%		
30 New Jersey	0	0.00%		
31 New Mexico	0	0.00%		
32 New York	0	0.00%		
33 North Carolina	2	2.60%		
34 North Dakota	0	0.00%		
35 Ohio	3	3.90%		
36 Oklahoma	0	0.00%		
37 Oregon	0	0.00%		
38 Pennsylvania	0	0.00%		
39 Rhode Island	0	0.00%		
40 South Carolina	0	0.00%		
41 South Dakota	0	0.00%		
42 Tennessee	1	1.30%		
43 Texas	2	2.60%		
44 Utah	0	0.00%		
45 Vermont	0	0.00%		
46 Virginia	2	2.60%		
47 Washington	0	0.00%		
48 Washington, D.C.	0	0.00%		
49 West Virginia	0	0.00%		
50 Wisconsin	0	0.00%		
51 Wyoming	0	0.00%		
52 Guam	0	0.00%		
53 Northern Mariana Islands	0	0.00%		
54 Puerto Rico	0	0.00%		
55 U.S. Virgin Islands	0	0.00%		
56 International, please specify the country:	3	3.90%		
Total	77	0%	50%	100%

# What degree are you pursuing?

What degree are you pursuing?						
1 Post-baccalaureate certificate	2	2.33%				
2 An additional bachelors	1	1.16%				
3 Masters (e.g. MA, MS, MBA, MEd, etc.)	53	61.63%				
4 Professional masters (e.g. MAT, MEngr/MArch, etc.)	8	9.30%				
5 Professional doctorate (e.g. EDD, MD, JD, DDS, DMD, etc.)	17	19.77%				
6 PhD	3	3.49%				
7 Residency	0	0.00%				
8 Not pursuing an additional degree	0	0.00%				
9 Other, please specify	2	2.33%				
Total	86	0	%	50%	100	)%

## What is your field of study?

Total	86	C	%	50%	100%
16 Other, please specify:	19	22.09%			
15 Veterinary Medicine	0	0.00%			
14 Theological School/Seminary	0	0.00%			
13 Social Work	7	8.14%			
12 Social Sciences	4	4.65%			
11 Public Health	2	2.33%			
10 Nursing	1	1.16%			
9 Music	1	1.16%			
8 Law	6	6.98%			
7 Humanities	0	0.00%			
6 Health Sciences/Medicine	9	10.47%			
5 Engineering	17	19.77%			
4 Education	2	2.33%			
3 Dentistry	3	3.49%			
2 Business	12	13.95%			
1 Biological & Physical Sciences	3	3.49%			
/hat is your field of study?					

## Indicate your overall level of satisfaction with your experiences at UofL.

Total	384	0%	50%	 1009
5 Very satisfied	117	30.47%		
4 Satisfied	191	49.74%		
3 Neither satisfied nor dissatisfied	45	11.72%		
2 Dissatisfied	23	5.99%		
1 Very dissatisfied	8	2.08%		