

AY 2020-21 Graduating Master's & Doctoral & Professional Student Survey - FULL REPORT - No Program-Specific Qs -Quantitative Only

Project Title: Graduating Master's & Doctoral & Professional Student Survey - Summer 2020

Survey Audience: **1811** Responses Received: **354** Response Ratio: **19.55%**



Prepared by: IE Survey Creation Date: Monday, July 26, 2021

Are you graduating with more than one academic program (major)?

more than one	academic pro	r)?	
19	5.41%		
<u> </u>		50%	100%
	19 332	19 5.41% 332 94.59%	332 94.59%

What degree did you earn?

Total	348	0%		50	%		100
21 Other	20	5.75%					
20 D.N.P	1	0.29%					
19 Ph.D.	35	10.06%					
18 Ed.D.	5	1.44%					
17 M.S.S.W.	35	10.06%					
16 M.S.N.	2	0.57%					
15 M.S. or M.Sc.	44	12.64%					
14 M.P.H.	5	1.44%					
13 M.P.A. or M.U.P.	1	0.29%					
12 M.M. or M.M.E.	3	0.86%					
11 M.F.A.	2	0.57%					
10 M.D.	19	5.46%					
9 M.Eng.	26	7.47%					
8 M.Ed.	21	6.03%					
7 M.B.A. or M.A.C	31	8.91%					
6 M.A.T.	9	2.59%					
5 M.A.	29	8.33%					
4 J.D.	43	4.02%					
2 Eu.S. 3 D.M.D.	0 45	12.93%					
1 Au.D 2 Ed.S.	1 0	0.29%					

In what college/school is your academic program (major)?

Fotal	347	0%	 50%	100
2 Brandeis School of Law	13	3.75%		
1 School of Public Health & Information Sciences	14	4.03%		
0 School of Nursing	3	0.86%		
School of Music	3	0.86%		
3 School of Medicine	25	7.20% 📕		
' School of Dentistry	47	13.54%		
6 Kent School of Social Work	41	11.82%		
5 J.B. Speed School of Engineering	41	11.82%		
Graduate School (formerly, School of Interdisciplinary & Graduate Studies/SIGS)	7	2.02%		
3 College of Education & Human Development	73	21.04%		
2 College of Business	47	13.54%		
College of Arts & Sciences	33	9.51%		

Please select your program from the College of Arts & Sciences programs listed below.

Please select your program from the College of Arts & Sciences	program		HOW.		
1 American Sign Language Interpreting Studies	0	0.00%			
2 Anthropology	1	3.13%			
3 Art	2	6.25%			
4 Art History	0	0.00%			
5 Asian Studies	0	0.00%			
6 Atmospheric Science	0	0.00%			
7 Biology	4	12.50%			
8 Chemistry	2	6.25%			
9 Communication	2	6.25%			
10 Criminal Justice	8	25.00%			
11 English	3	9.38%			
12 French	0	0.00%			
13 Geography & Geosciences	0	0.00%			
14 History	0	0.00%			
15 Humanities	0	0.00%			
16 Latin American & Latino Studies	0	0.00%			
17 Liberal Studies	0	0.00%			
18 Mathematics	0	0.00%			
19 Pan-African Studies	1	3.13%			
20 Philosophy	0	0.00%			
21 Physics	0	0.00%			
22 Political Science	0	0.00%			
23 Psychology	3	9.38%			
24 Sociology	3	9.38%			
25 Spanish	1	3.13%			
26 Theatre Arts	0	0.00%			
27 Women's & Gender Studies	0	0.00%			
28 Public Administration (includes program concentrations)	1	3.13%			
29 Urban and Public Affairs	0	0.00%			
30 Urban Planning (includes program concentrations)	1	3.13%			
Total	32	()%	50%	1009

Please select your program from the College of Business programs below.

Please select your program from the College of Business program	ns belov	۷.		
	0	5 000V		
1 Business Administration in Accountancy	2	5.00%		
2 Business Administration in Computer Information Systems	1	2.50%		
3 Business Administration in Equine Business	0	0.00%		
4 Business Administration in Finance	2	5.00%		
5 Business Administration in Management	9	22.50%		
6 Business Administration in Marketing	3	7.50%		
7 Business Economics	1	2.50%		
8 Economics	0	0.00%		
9 Entrepreneurship	4	10.00%		
10 Business Analytics	18	45.00%		
Total	40	0%	50%	100%

Please select your program from the College of Education & Human Development programs listed below.

Please select your program from the College of Education & Human Development program	ns listed	below.			
	0	0.000/			
1 Early Elementary Education (includes all content areas)	0	0.00%			
2 Health and Human Performance	0	0.00%			
3 Middle School Education (includes all content areas)	3	4.17%			
4 Secondary Education (includes all content areas)	2	2.78%			
5 Sports Administration	5	6.94%			
6 Art Education	0	0.00%			
7 Community Health	0	0.00%			
8 Counseling and Personnel Services (ECPY)	9	12.50%			
9 Curriculum and Instruction	0	0.00%			
10 Interdisciplinary Early Childhood Education (includes program concentrations)	0	0.00%			
11 Education Administration	0	0.00%			
12 Educational Leadership and Organizational Development	11	15.28%			
13 Exercise Physiology	1	1.39%			
14 Health and Physical Education	1	1.39%			
15 Higher Education Administration	18	25.00%			
16 Human Resources and Organization Development	12	16.67%			
17 Instructional Technology	0	0.00%			
18 Literacy (formerly Reading Education)	0	0.00%			
19 Music Education	0	0.00%			
20 Special Education (includes Moderate/Severe Disabilities program concentrations)	8	11.11%			
21 Teacher Leadership (includes program concentrations)	2	2.78%			
Total	72	0	%	50%	100%

Please select your Counseling and Personnel Services (ECPY) program of study from the list below.

Please select your Counseling and Personnel Services (ECPY) program of study from the list below.

Total	9	0%	50%	, D	100%
9 Doctoral: Educational Psychology, Measurement, and Evaluation	0	0.00%			
8 Doctoral: Counselor Education & Supervision	0	0.00%			
7 Doctoral: Counseling Psychology	0	0.00%			
6 Doctoral: College Student Personnel	1	11.11%			
5 Master's: School Counseling	2	22.22%			
4 Master's: Counseling Psychology	3	33.33%			
3 Master's: College Student Personnel	0	0.00%			
2 Master's: Clinical Mental Health Counseling	2	22.22%			
1 Master's: Art Therapy	1	11.11%			

Please select your Teaching and Learning concentration from the list below.

1 Middle School - English	2	15.38%			
2 Middle School - Mathematics	1	7.69%			
3 Middle School - Moderate/Severe Disabilities (MSD)	0	0.00%			
4 Middle School - Science	0	0.00%			
5 Middle School - Social Studies	0	0.00%			
6 Secondary - Biology	0	0.00%			
7 Secondary - Business (5-12)	1	7.69%			
8 Secondary - Chemistry	0	0.00%			
9 Secondary - Earth and Science	0	0.00%			
10 Secondary - English	1	7.69%			
11 Secondary - Mathematics	0	0.00%			
12 Secondary - Physics	0	0.00%			
13 Secondary - Social Studies	0	0.00%			
14 Art Education (P-12)	0	0.00%			
15 French (P-12)	0	0.00%			
16 Health (P-12)	0	0.00%			
17 Moderate/Severe Disabilities (MSD) (P-12)	2	15.38%			
18 Music (P-12)	0	0.00%			
19 Physical Education (P-12)	1	7.69%			
20 Spanish (P-12)	0	0.00%			
21 Other (please specify):	5	38.46%			
Total	13	0	%	50%	100

Please select your program from the J.B. Speed School of Engineering programs listed below.

Please select your program from the J.B. Speed Scho	ol of Er	ngineering p	rograms	listed bel	OW.		
1 Bioengineering	2	4.88%					
2 Computer Engineering and Computer Science	4	9.76%					
3 Civil Engineering	9	21.95%					
4 Chemical Engineering	3	7.32%					
5 Electrical Engineering	7	17.07%					
6 Industrial Engineering	3	7.32%					
7 Mechanical Engineering	1	2.44%					
8 Computer Science and Engineering	6	14.63%					
9 Engineering Management	6	14.63%					
Total	41	0	%		50%	6	100%

Please select your program from the School of Dentistry programs listed below.

Total	47	C	%		50%		100
7 M.S. Prosthodontics	0	0.00%			_		
6 M.S. Periodontics	0	0.00%					
5 M.S. Pediatric Dentistry	2	4.26%					
4 M.S. Orthodontics	0	0.00%					
3 M.S. Endodontics	0	0.00%					
2 M.S. Oral Biology	0	0.00%					
1 D.M.D.	45	95.74%					

Please select your program from the School of Music programs listed below.

Please select your program from the School of Music	progra	ams listed be	elow.		
		,			
1 Music (includes all concentrations)	0	0.00%			
2 Music Education (includes all concentrations)	0	0.00%			
3 Music Therapy (includes all concentrations)	0	0.00%			
4 Music History	0	0.00%			
5 Music Theory	0	0.00%			
6 Instrumental/Vocal Performance/Conducting	2	66.67%			
7 Music Composition	0	0.00%			
8 Jazz	1	33.33%			
Total	3	09	6	50%	100%

Please select your program from the School of Medicine programs listed below.

Total	25	0	6	50%	100%
8 M.D.	18	72.00%			
7 Physiology & Biophysics	1	4.00%			
6 Pharmacology & Toxicology	0	0.00%			
5 Microbiology & Immunology	1	4.00%			
4 Communicative Disorders	2	8.00%			
3 Biochemistry & Molecular Genetics	2	8.00%			
2 Audiology	1	4.00%			
1 Anatomical Sciences & Neurobiology	0	0.00%			

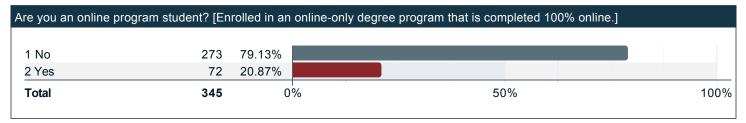
Please select your program from the School of Public Health & Information Sciences programs listed below.

Please select your program from the School of Public	: Health	n & Informat	ion Sciend	ces progra	ims listed b	elow.	
1 M.S Biostatistics	3	21.43%					
2 M.S Epidemiology	0	0.00%					
3 M.Sc Clinical Investigation Sciences	2	14.29%					
4 M.S Health Administration	1	7.14%					
5 M.S Health Data Analytics	0	0.00%					
6 M.P.H Biostatistics	1	7.14%					
7 M.P.H Epidemiology	1	7.14%					
8 M.P.H Global Health/Maternal & Child Health	0	0.00%					
9 M.P.H Health Promotion	3	21.43%					
10 M.P.H Health Policy	0	0.00%					
11 M.P.H Population Health Management	0	0.00%					
12 Ph.D Biostatistics	1	7.14%					
13 Ph.D Environmental Health	1	7.14%					
14 Ph.D Epidemiology	0	0.00%					
15 Ph.D Health Management/Health Policy	1	7.14%					
16 Ph.D Health Promotion	0	0.00%					
Total	14	0	%	Í	50%	0	100%

Please select your program from the Graduate School (formerly, School of Interdisciplinary & Graduate Studies) programs listed below.

lease select your program from the Graduate School (formerly, School of Interdisciplinary & elow.	Graduat	e Studies) prog	rams list	ed
1 Interdisciplinary Studies	3	50.00%		
2 Interdisciplinary Studies: Concentration in Healthcare Ethics (formerly, Bioethics and	1	16.67%		
3 Interdisciplinary Studies: Concentration in Sustainability	1	16.67%		
4 Interdisciplinary Studies: Specialization in Bioinformatics	1	16.67%		
5 Interdisciplinary Studies: Specialization in Translational Bioengineering	0	0.00%		
6 Interdisciplinary Studies: Specialization in Translational Neuroscience	0	0.00%		
Total	6	0%	50%	100

Are you an online program student? [Enrolled in an online-only degree program that is completed 100% online.]



As a student who is not completing an online-only program degree, how many online courses did you enroll in throughout the course of your academic program?

As a student who is not course of your academic		nline-only program	egree, how many online courses did you enroll	in throughout the
1 None	94	34.43%		
21-2	41	15.02%		
33-4	57	20.88%		
4 5 or more	81	29.67%		
Total	273	0%	50%	100%

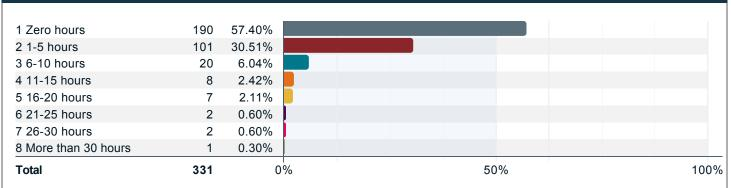
How many of these courses did you take because an in-person course was not available?

Total	179	0%	50%	100%
4 5 or more	47	26.26%		
3 3 - 4	49	27.37%		
21-2	49	27.37%		
1 None	34	18.99%		

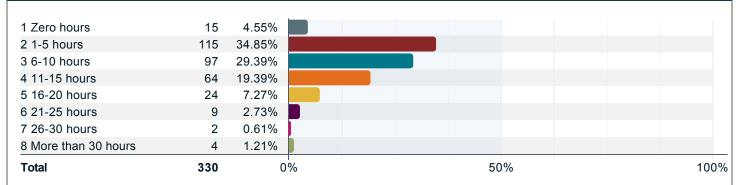
Please indicate the number of hours in an average 7-day week that you spend on the following activities.

6 21-25 hours 7 26-30 hours	28 20	8.43% 6.02%				
5 16-20 hours	51	15.36%				
4 11-15 hours	60	18.07%				
3 6-10 hours	65	19.58%				
2 1-5 hours	51	15.36%				
1 Zero hours	1	0.30%				

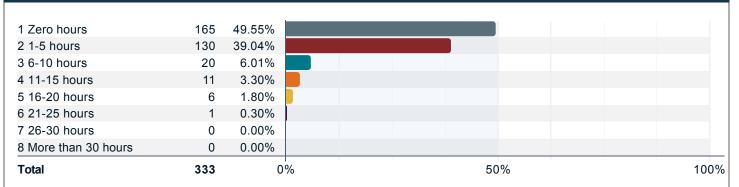
2. Participating in co-curricular activities (organizations, campus publications, student government, intercollegiate or intramural sports, etc.)



3. Relaxing and socializing (time with friends, videogames, TV, online)



4. Doing community service or volunteer work

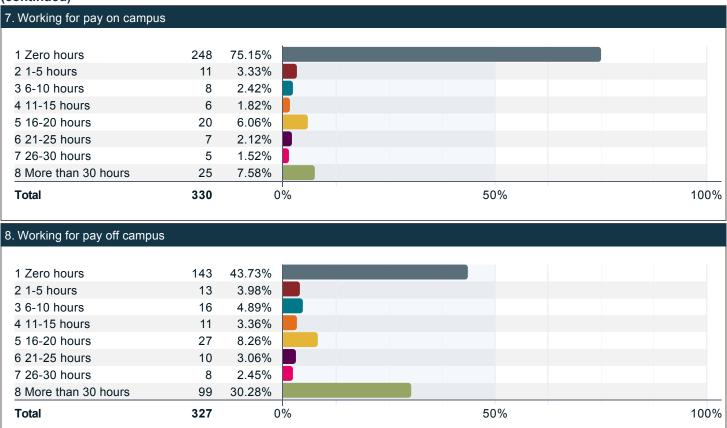


5. Commuting to campus

Total	332	0%	50%	100%
8 More than 30 hours	0	0.00%		
7 26-30 hours	0	0.00%		
6 21-25 hours	2	0.60%		
5 16-20 hours	3	0.90%		
4 11-15 hours	3	0.90%		
3 6-10 hours	22	6.63%		
2 1-5 hours	175	52.71%		
1 Zero hours	127	38.25%		

331	0	50%	1009
40	12.08%		
2	0.60%		
7	2.11%		
14	4.23%		
14	4.23%		
25	7.55%		
34	10.27%		
195	58.91%		
	34 25 14 14 7 2 40	34 10.27% 25 7.55% 14 4.23% 14 4.23% 7 2.11% 2 0.60% 40 12.08%	34 10.27% 25 7.55% 14 4.23% 14 4.23% 7 2.11% 2 0.60% 40 12.08%

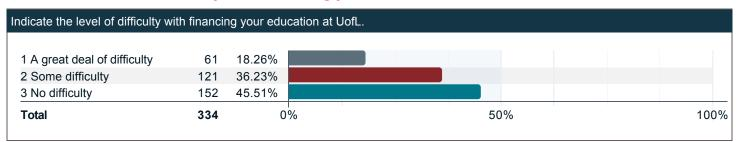
Please indicate the number of hours in an average 7-day week that you spend on the following activities. (continued)



Indicate your level of paid employment overall while attending UofL.

Total	335	0 %		509	%		1009
6 No work	59	17.61%					
5 Intermittent work	24	7.16%					
4 Part-time work OFF campus	56	16.72%					
3 Part-time work ON campus	48	14.33%					
2 Full-time work OFF campus	112	33.43%					
1 Full-time work ON campus	36	10.75%					

Indicate the level of difficulty with financing your education at UofL.



Indicate the main resource used to finance your educational expenses.

10 Federal Research Grants & Fellowships (NSF, NIH, Fullbright-Hays) Total	0 333	0.00%	%	50%	100%
9 Graduate Assistantship (GA)	28	8.41%			
8 Veterans administration GI Bill	20	6.01%			
7 Tuition waiver or subsidies	13	3.90%			
6 Tuition remission (from UofL)	27	8.11%			
5 Personal income/savings	28	8.41%			
4 Support from parents/guardians/significant other	28	8.41%			
3 Scholarships	31	9.31%			
2 Private loans	14	4.20%			
1 Financial aid (grants, student loans, work study)	144	43.24%			

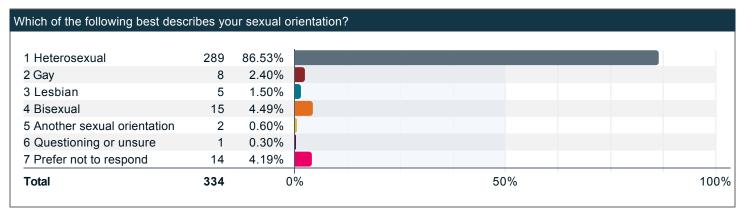
If it is taking you longer to graduate than you anticipated, please check all of the reasons that apply.

Respondent(s)	297	0%	50%	100%
Other	12	3.60%		
Military obligations	11	3.30%		
Injury/Medical Issue(s)	2	0.60%		
Family obligations/Personal Issues	14	4.20%		
A decision to change research focus	3	0.90%		
Lost credits towards your academic program upon transferring to UofL	1	0.30%		
Withdrew for a semester(s) or took a semester(s) off	7	2.10%		
Undergraduate pre-requisite courses needed	0	0.00%		
Added additional major or minor	1	0.30%		
Required course(s) was/were not offered when needed	7	2.10%		
Had to repeat one or more courses	5	1.50%		
Took a lighter course load to maintain GPA	3	0.90%		
Could not get into academic program on initial attempt	1	0.30%		
A decision to change your academic program added to your requirements	2	0.60%		
Tuition and other costs of attendance limited your enrollment	2	0.60%		
Worked to maintain lifestyle (entertainment, material goods)	7	2.10%		
Worked to pay educational expenses (tuition, fees, books, room/board)	11	3.30%		
Did not take longer than expected	244	73.27%		

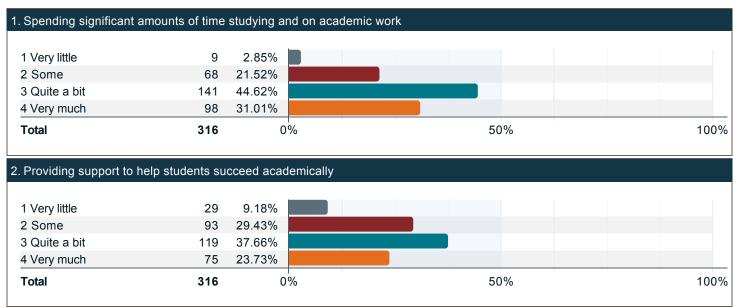
What is your current gender identity?

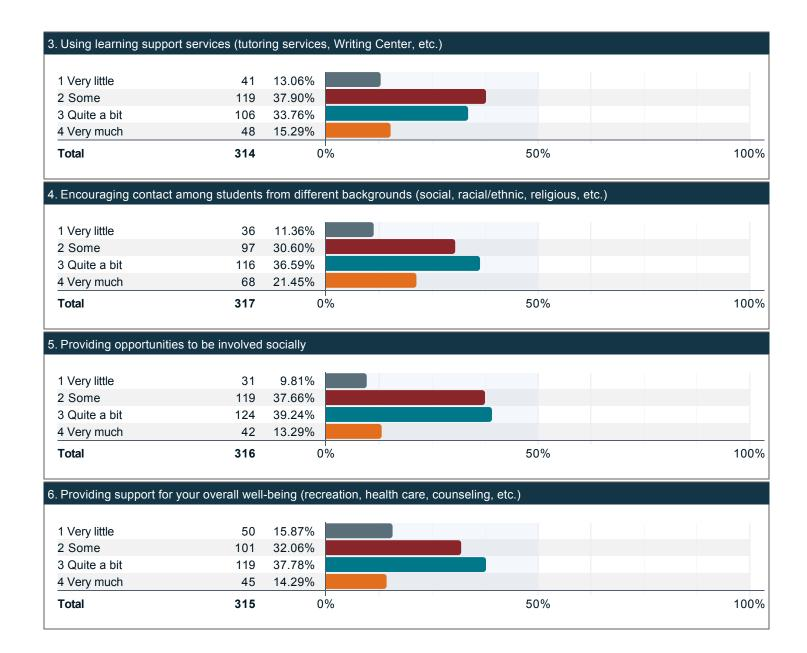
Total	334	0%	50%	100%
8 Different identity	1	0.30%		
7 Prefer not to answer	3	0.90%		
6 Non-binary	2	0.60%		
5 Gender nonconforming	0	0.00%		
4 Transgender male	0	0.00%		
3 Transgender female	0	0.00%		
2 Male	159	47.60%		
1 Female	169	50.60%		

Which of the following best describes your sexual orientation?

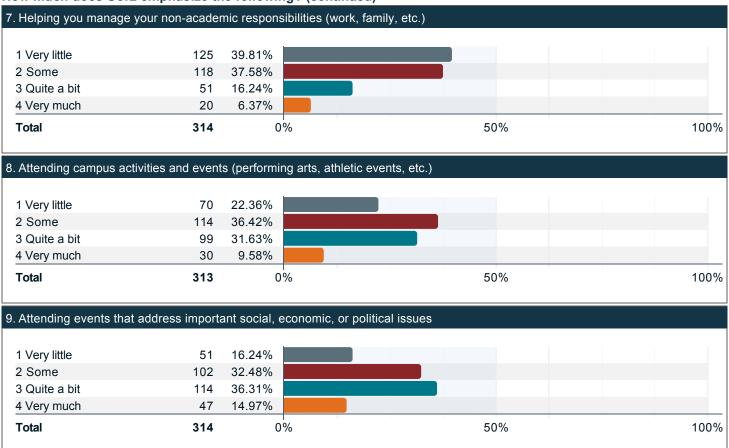


How much does UofL emphasize the following?





How much does UofL emphasize the following? (continued)



Please rate the quality of the following activities.

3 Excellent 4 Chose not to participate 5 Didn't have opportunity to participate 6 Didn't know about it	46 115 64 17	36.62% 20.38% 5.41%		
3 Excellent 4 Chose not to participate	115	36.62%		
3 Excellent				
	46	14.0070		
		14.65%		
2 Good	63	20.06%		
1 Poor	9	2.87%		
Hold a formal leadership role in a stude	ent organ	ization or group		
Total	315	0%	50%	100
6 Didn't know about it	7	2.22%		
5 Didn't have opportunity to participate	70	22.22%		
4 Chose not to participate	23	7.30%		
3 Excellent	118	37.46%		
	84	26.67%		
2 Good	0.4	4.13%		

3. Community-based or service learning

Total	309	0	%	50%	100%
6 Didn't know about it	27	8.74%			
5 Didn't have opportunity to participate	76	24.60%			
4 Chose not to participate	53	17.15%			
3 Excellent	57	18.45%			
2 Good	80	25.89%			
1 Poor	16	5.18%			

4. Work on a research project with a faculty member outside of courses or program requirements

Total	313	0%		50%	100%
6 Didn't know about it	29	9.27%			
5 Didn't have opportunity to participate	94	30.03%			
4 Chose not to participate	73	23.32%			
3 Excellent	53	16.93%			
2 Good	46	14.70%			
1 Poor	18	5.75%			

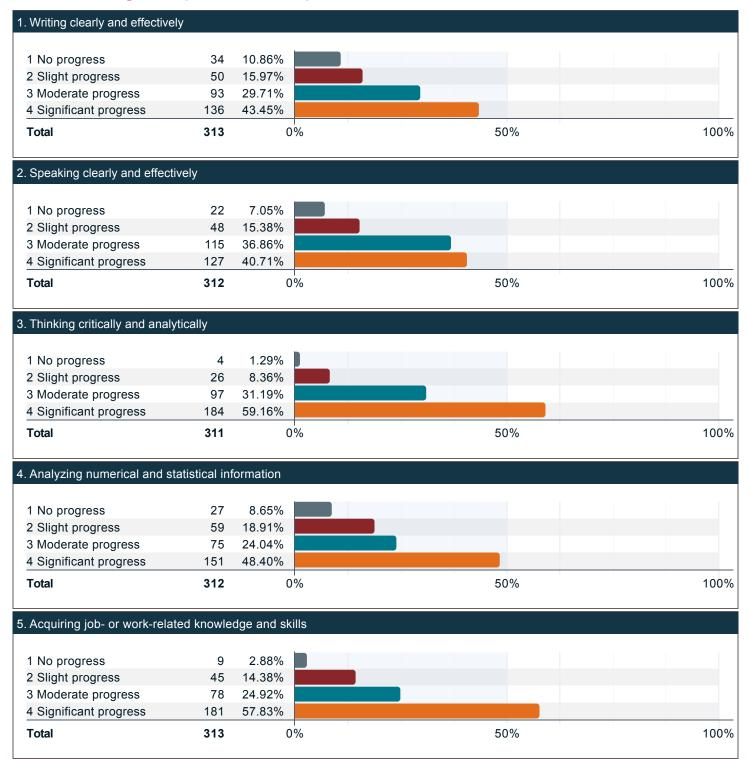
5. Study Abroad

5 Didn't have opportunity to participate156 Didn't know about it2		8.40% 6.41%			
5 Didn't have opportunity to participate 15	51 4	·8.40%			
4 Chose not to participate 9	91 2	9.17%			
3 Excellent 1	16	5.13%			
2 Good 2	22	7.05%			
1 Poor 1	12	3.85%			

6. (Capstone course, senior project or thesis, comprehensive exam, etc.)

Total	312	0	%		50	%		100%
6 Didn't know about it	15	4.81%						
5 Didn't have opportunity to participate	54	17.31%						
4 Chose not to participate	17	5.45%						
3 Excellent	93	29.81%						
2 Good	110	35.26%						
1 Poor	23	7.37%						

Compared to your first year at UofL, how much progress have you made towards the following skills, knowledge, and personal development?



6. Working effectively with oth	ers			
1 No progress	16	5.11%		
2 Slight progress	58	18.53%		
3 Moderate progress	113	36.10%		
4 Significant progress	126	40.26%		
Total	313	0%	50%	100%

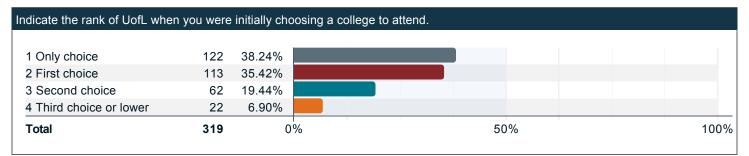
Compared to your first year at UofL, how much progress have you made towards the following skills, knowledge, and personal development? (continued)

. Learning effectively on you	r own			
	0	0.000/		
1 No progress	9	2.88%		
2 Slight progress	32	10.22%		
3 Moderate progress	93	29.71%		
4 Significant progress	179	57.19%		
Total	313	0%	50%	100
. Developing or clarifying a	personal co	de of values and ethics		
1 No progress	24	7.67%		
2 Slight progress	59	18.85%		
3 Moderate progress	102	32.59%		
4 Significant progress	128	40.89%		
Total	313	0%	50%	100
. Understanding people of o	ther backq	ounds (economic, racia	l/ethnic, political, religious, nationality, etc.)	
1 No progress	21	6.71%		
r No progress				
2 Slight progress	50	15.97%		
2 Slight progress	50	15.97%		
2 Slight progress 3 Moderate progress	50 108	15.97% 34.50%	50%	100
2 Slight progress 3 Moderate progress 4 Significant progress	50 108 134 313	15.97% 34.50% 42.81% 0%	50%	100
 2 Slight progress 3 Moderate progress 4 Significant progress Total 0. Solving complex real-work 	50 108 134 313 Id problem	15.97% 34.50% 42.81% 0%	50%	100
2 Slight progress 3 Moderate progress 4 Significant progress Total 0. Solving complex real-wor 1 No progress	50 108 134 313	15.97% 34.50% 42.81% 0%	50%	100
 2 Slight progress 3 Moderate progress 4 Significant progress Total 0. Solving complex real-word 1 No progress 2 Slight progress 	50 108 134 313 Id problem	15.97% 34.50% 42.81% 0% S 3.19%	50%	100
 2 Slight progress 3 Moderate progress 4 Significant progress Total 0. Solving complex real-word 1 No progress 2 Slight progress 3 Moderate progress 	50 108 134 313 Id problem 10 58	15.97% 34.50% 42.81% 0% s 3.19% 18.53%	50%	100
 2 Slight progress 3 Moderate progress 4 Significant progress Total 0. Solving complex real-word 1 No progress 2 Slight progress 	50 108 134 313 Id problem 10 58 111	15.97% 34.50% 42.81% 0% S 3.19% 18.53% 35.46%	50%	100
 2 Slight progress 3 Moderate progress 4 Significant progress Total 0. Solving complex real-word 1 No progress 2 Slight progress 3 Moderate progress 4 Significant progress 	50 108 134 313 1d problem 10 58 111 134 313	15.97% 34.50% 42.81% 0% s 3.19% 18.53% 35.46% 42.81%		
 2 Slight progress 3 Moderate progress 4 Significant progress Total 0. Solving complex real-word 1 No progress 2 Slight progress 3 Moderate progress 4 Significant progress 4 Significant progress Total 1. Being an informed and action 	50 108 134 313 -Id problem 10 58 111 134 313 :tive citizen	15.97% 34.50% 42.81% 0% S 3.19% 18.53% 35.46% 42.81% 0%		
 2 Slight progress 3 Moderate progress 4 Significant progress Total 0. Solving complex real-word 1 No progress 2 Slight progress 3 Moderate progress 4 Significant progress 4 Significant progress Total 1. Being an informed and action of the second secon	50 108 134 313 -Id problem 10 58 111 134 313 -tive citizen 26	15.97% 34.50% 42.81% 0% S 3.19% 18.53% 35.46% 42.81% 0% 8.36%		
 2 Slight progress 3 Moderate progress 4 Significant progress Total 0. Solving complex real-word 1 No progress 2 Slight progress 3 Moderate progress 4 Significant progress 4 Significant progress Total 1. Being an informed and action 1 No progress 2 Slight progress 2 Slight progress 2 Slight progress 	50 108 134 313 (1d problem) 10 58 111 134 313 (tive citizen) 26 71	15.97% 34.50% 42.81% 0% S 3.19% 18.53% 35.46% 42.81% 0% 8.36% 22.83%		
 2 Slight progress 3 Moderate progress 4 Significant progress 4 Significant progress Total 0. Solving complex real-word 1 No progress 2 Slight progress 3 Moderate progress 4 Significant progress 4 Significant progress 4 Significant progress 5 Total 1. Being an informed and action of the second se	50 108 134 313 10 58 111 134 313 tive citizen 26 71 98	15.97% 34.50% 42.81% 0% S 3.19% 18.53% 35.46% 42.81% 0% 8.36% 22.83% 31.51%		
 2 Slight progress 3 Moderate progress 4 Significant progress Total 0. Solving complex real-word 1 No progress 2 Slight progress 3 Moderate progress 4 Significant progress 4 Significant progress Total 1. Being an informed and action 1 No progress 2 Slight progress 2 Slight progress 2 Slight progress 	50 108 134 313 (1d problem) 10 58 111 134 313 (tive citizen) 26 71	15.97% 34.50% 42.81% 0% S 3.19% 18.53% 35.46% 42.81% 0% 8.36% 22.83%		

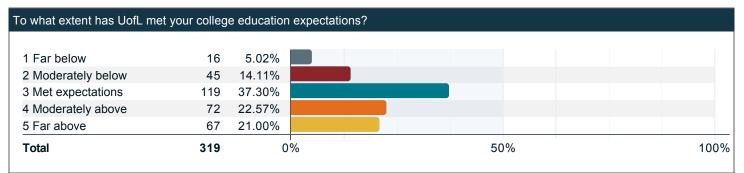
Compared to your first year at UofL, how much progress have you made towards the following skills, knowledge, and personal development? (continued)

Total	312	0%	50%	100%
4 Significant progress	115	36.86%		
3 Moderate progress	87	27.88%		
2 Slight progress	75	24.04%		
1 No progress	35	11.22%		

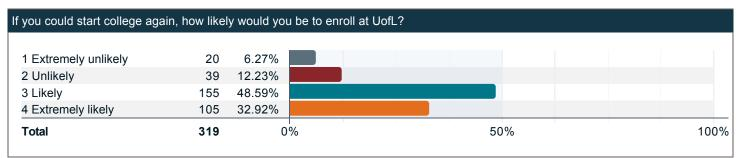
Indicate the rank of UofL when you were initially choosing a college to attend.



To what extent has UofL met your college education expectations?



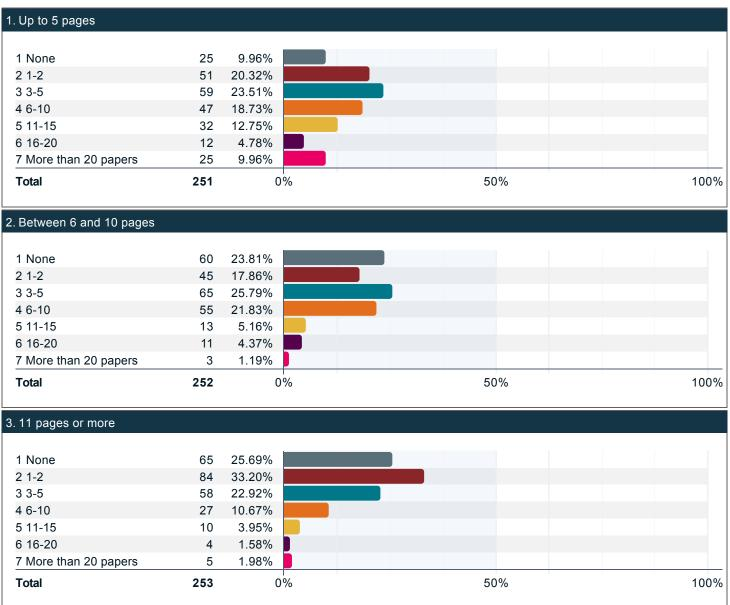
If you could start college again, how likely would you be to enroll at UofL?



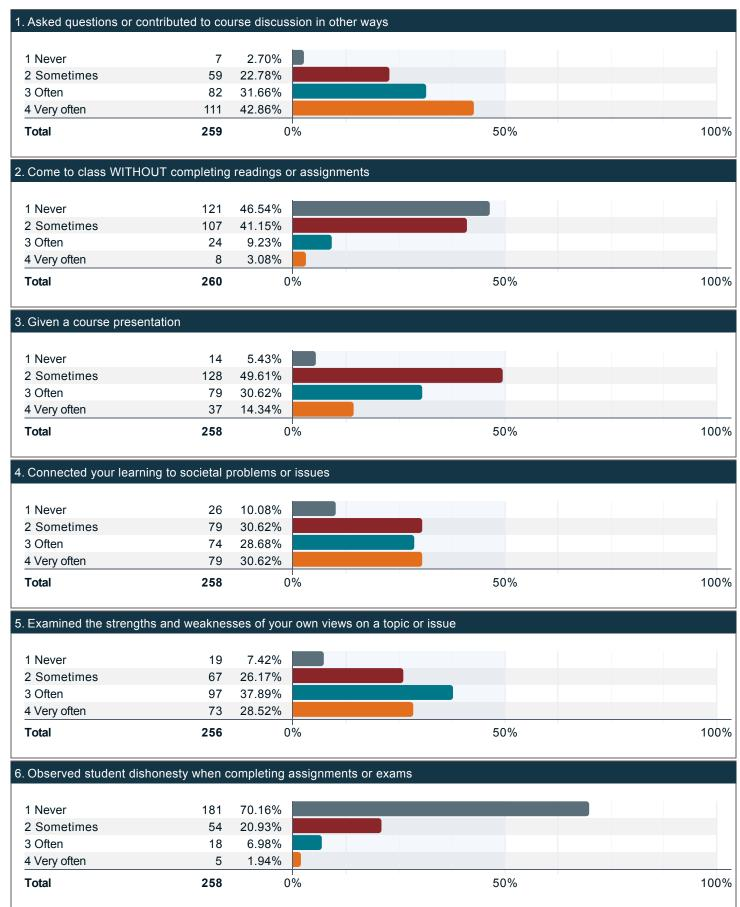
Have you been enrolled in at least one course for credit in the past 12 months (in-person or online)? When answering this question, please exclude any dissertation, research, or thesis hours you are enrolled in.

ease exclude any o	dissertation, resear	ch, or thesis hours	ou are enrolled in.	
1 No	44	13.71%		
2 Yes	277	86.29%		
Fotal	321	0%	50%	100

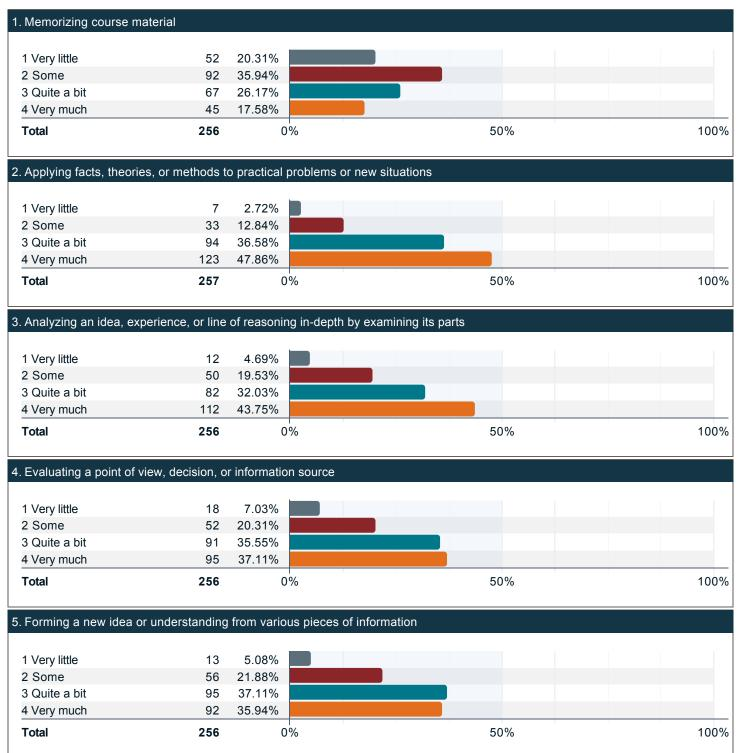
Over the past twelve months, about how many papers, reports or other writing tasks of the following lengths have you been assigned (include those not yet completed).



Over the past twelve months, about how often have you done the following?



Over the past twelve months, how much has your coursework emphasized the following?



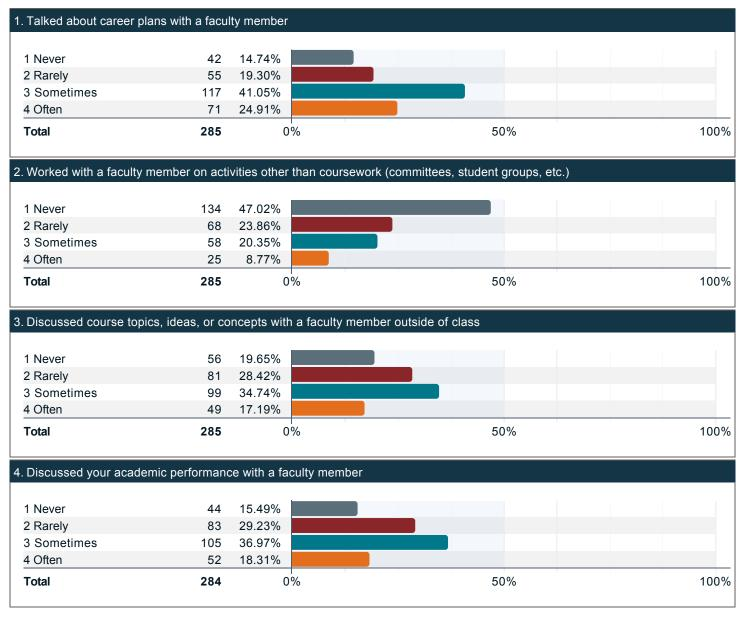
Over the past twelve months, to what extent have your courses challenged you to do your best work?



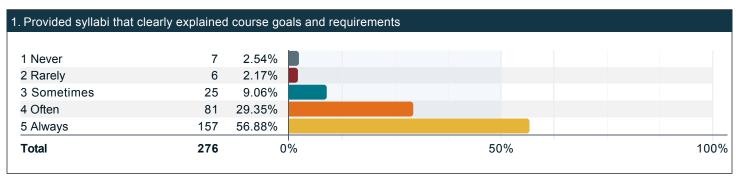
Overall impression of academic standards at UofL.

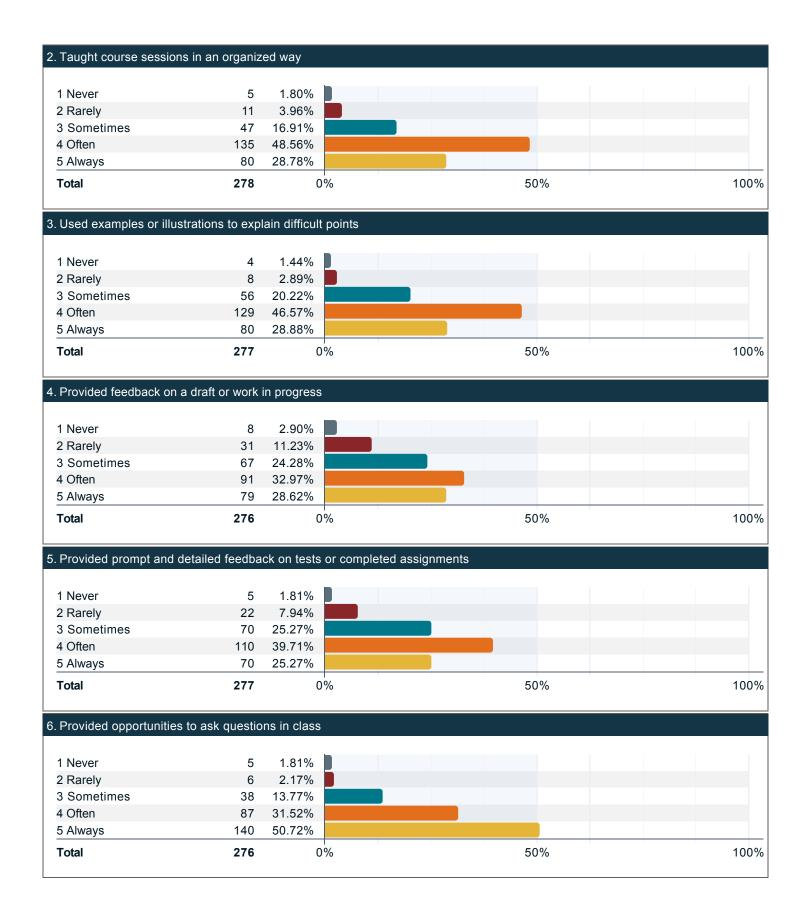
Total	304	0%	,)	50	0%		1009
5 Excellent	75	24.67%					
4 Very good	105	34.54%					
3 Good	83	27.30%					
2 Fair	24	7.89%					
1 Poor	17	5.59%					

During the past twelve months, about how often have you done the following?

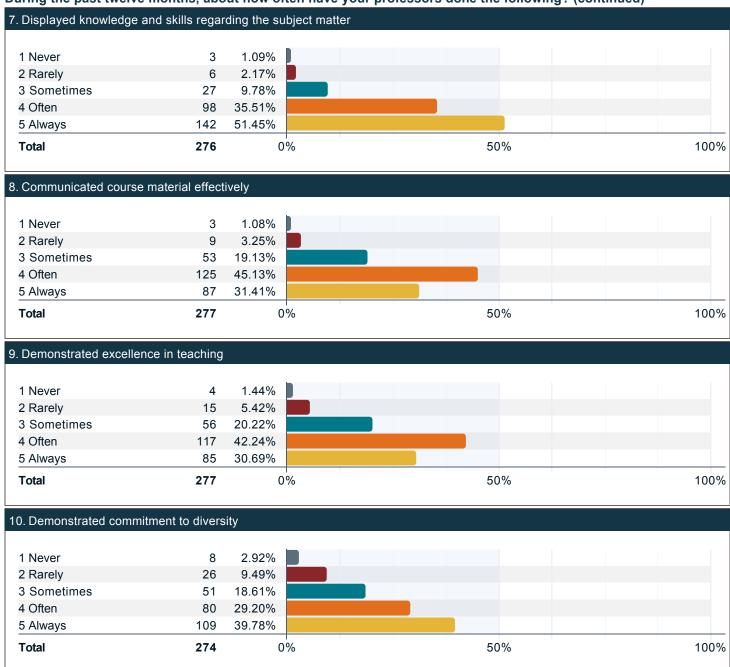


During the past twelve months, about how often have your professors done the following?

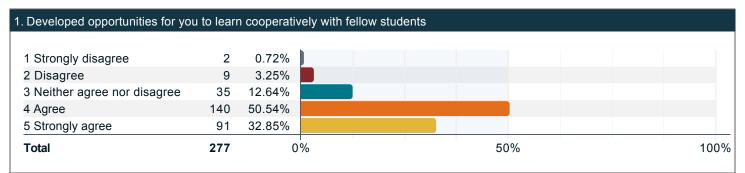


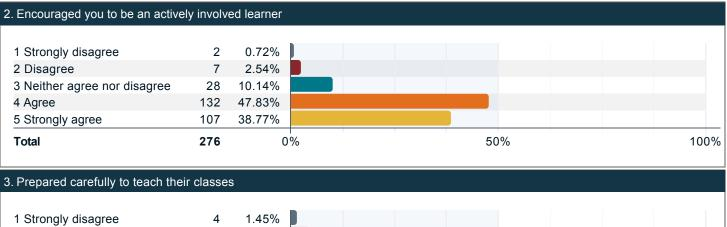


During the past twelve months, about how often have your professors done the following? (continued)



Please indicate to what extent you agree with the following statements with respect to your professors over the past twelve months.





Total	276	0%)		50)%		100%
5 Strongly agree	85	30.80%						
4 Agree	141	51.09%						
3 Neither agree nor disagree	33	11.96%						
2 Disagree	13	4.71%						
1 Strongly disagree	4	1.45%	_					

4. Treated students with respect

Total	276	0	%		5	50%		100%
5 Strongly agree	128	46.38%						
4 Agree	112	40.58%						
3 Neither agree nor disagree	20	7.25%						
2 Disagree	11	3.99%						
1 Strongly disagree	5	1.81%						

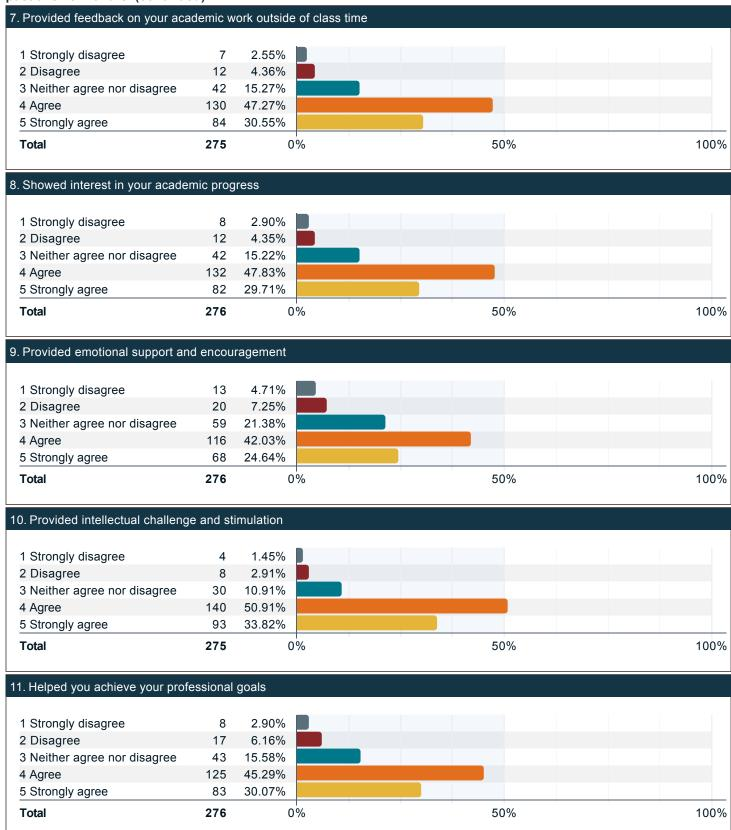
5. Graded appropriately/fairly

Total	275	0%	1 1	50%	<u></u>	100%
5 Strongly agree	90	32.73%				
4 Agree	145	52.73%				
3 Neither agree nor disagree	32	11.64%				
2 Disagree	5	1.82% 📕				
1 Strongly disagree	3	1.09%				

6. Available to help outside of class

Total	276	0%	50%	100%
5 Strongly agree	105	38.04%		
4 Agree	136	49.28%		
3 Neither agree nor disagree	24	8.70%		
2 Disagree	10	3.62%		
1 Strongly disagree	1	0.36%		

Please indicate to what extent you agree with the following statements with respect to your professors over the past twelve months. (continued)



Please indicate to what extent you agree with the following statements with respect to your professors over the past twelve months. (continued)

Total	276	0	1/		50%		100%
5 Strongly agree	102	36.96%					
4 Agree	139	50.36%					
3 Neither agree nor disagree	26	9.42%					
2 Disagree	7	2.54%					
1 Strongly disagree	2	0.72%					

13. Used innovative technology to facilitate learning

Total	274	0%	50%	100%
5 Strongly agree	72	26.28%		
4 Agree	117	42.70%		
3 Neither agree nor disagree	60	21.90%		
2 Disagree	22	8.03%		
1 Strongly disagree	3	1.09%		

Overall impression of the faculty.

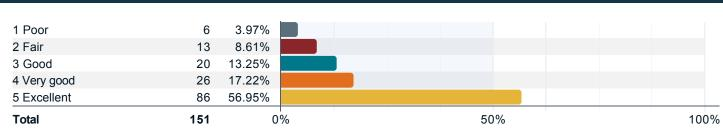
Total	284	0	_		5	0%		100%
5 Excellent	105	36.97%						
4 Above average	107	37.68%						
3 Average	55	19.37%						
2 Below average	13	4.58%						
1 Extremely poor	4	1.41%						

Over the last twelve months, have you met with either of the following advisors?

over the last twelve months, have you met with either of the follow	ing advis	sors?			
1 Faculty advisor	107	37.81%			
2 Staff advisor	17	6.01%			
3 Both a faculty and staff advisor	56	19.79%			
4 I did not meet with an advisor within the past twelve months	103	36.40%			
Total	283	0%	6	50%	1009

Please rate the quality of your experience with your faculty advisor in your program.

1. Overall impression of advising services 1 Poor 7 4.64% 2 Fair 12 7.95% 3 Good 25 16.56% 4 Very good 25 16.56% 5 Excellent 82 54.30% 100% 151 0% 50% Total 2. Helpfulness of advisor



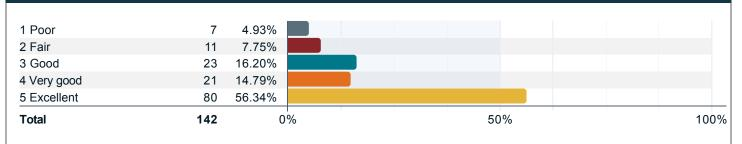
3. Approachability of advisor

Total	152	0%	50%	100%
5 Excellent	86	56.58%		
4 Very good	29	19.08%		
3 Good	23	15.13%		
2 Fair	10	6.58%		
1 Poor	4	2.63%		

4. Sufficient time with advisor

Total	149	0%	50%	100%
5 Excellent	69	46.31%		
4 Very good	30	20.13%		
3 Good	29	19.46%		
2 Fair	13	8.72%		
1 Poor	8	5.37%		

5. Advisor provided information about degree requirements and course sequencing

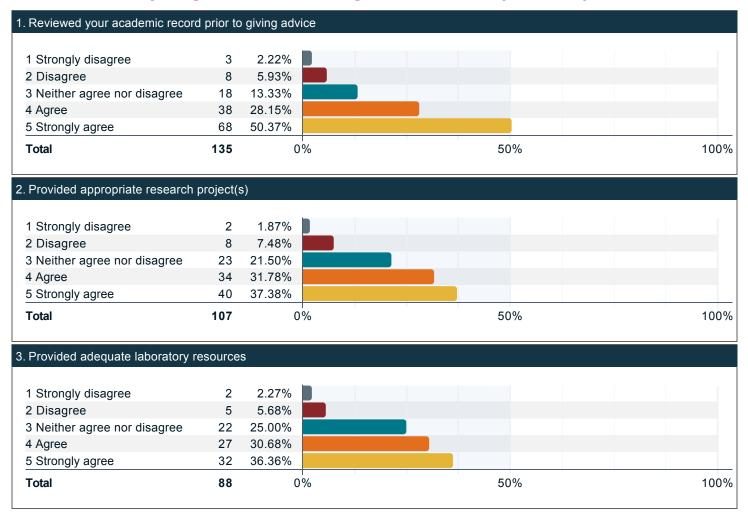


Total	148	0	%		50	%		1(
5 Excellent	76	51.35%						
4 Very good	31	20.95%						
3 Good	22	14.86%						
2 Fair	12	8.11%						
1 Poor	7	4.73%						

Please rate the quality of your experience with your faculty advisor in your program. (continued)



To what extent do you agree with the following statements about your faculty advisor?



4. Encouraged you to publish/pre-	sent you	r work in ap	propriate	e public fo	rums				
1 Strongly disagree	3	2.94%							
2 Disagree	10	9.80%							
3 Neither agree nor disagree	16	15.69%							
4 Agree	35	34.31%							
5 Strongly agree	38	37.25%							
Total	102	09	6			5	0%		100%

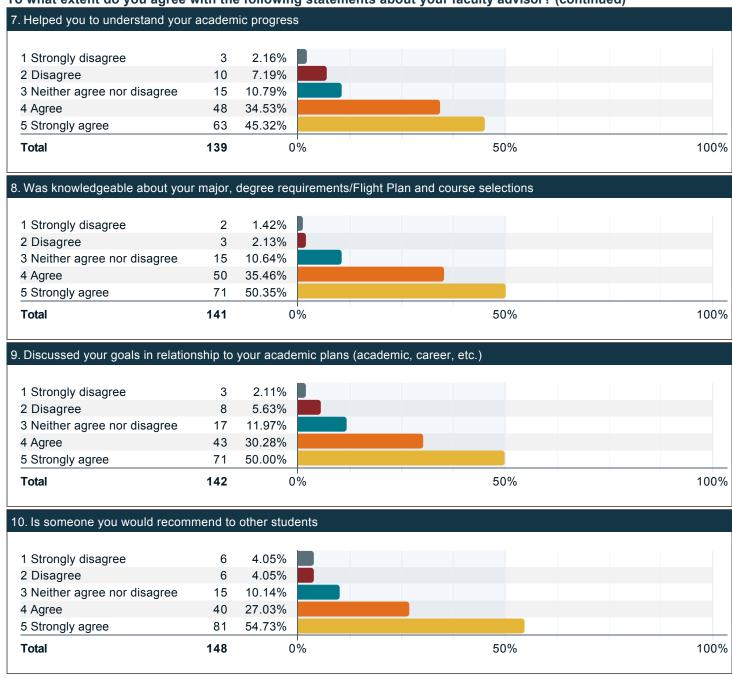
5. Discussed student support resources with you, such as tutoring, student organizations, disability resource center, counseling center, etc.

Total	107	0	50%	ó 1	00%
5 Strongly agree	37	34.58%			
4 Agree	34	31.78%			
3 Neither agree nor disagree	22	20.56%			
2 Disagree	10	9.35%			
1 Strongly disagree	4	3.74%			

6. Discussed other issues with you, such as issues with academics/study skills, finances, personal/social engagement, career/major, courses not offered/closed, etc

Total	128	0%		50%		100%
5 Strongly agree	51	39.84%				
4 Agree	42	32.81%				
3 Neither agree nor disagree	17	13.28%				
2 Disagree	11	8.59%				
1 Strongly disagree	7	5.47%				

To what extent do you agree with the following statements about your faculty advisor? (continued)



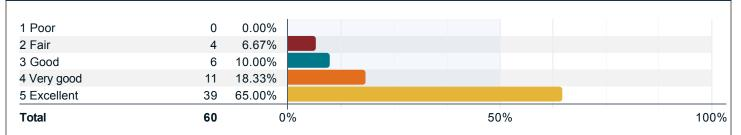
Please rate the quality of your experience with your staff advisor in your program.

Total	60	0%		50	%	
5 Excellent	31	51.67%				
4 Very good	16	26.67%				
3 Good	8	13.33%				
2 Fair	4	6.67%				
1 Poor	1	1.67%				

2. Helpfulness of advisor

Total	61	0%	50%	100%
5 Excellent	36	59.02%		
4 Very good	13	21.31%		
3 Good	8	13.11%		
2 Fair	3	4.92%		
1 Poor	1	1.64%		

3. Approachability of advisor



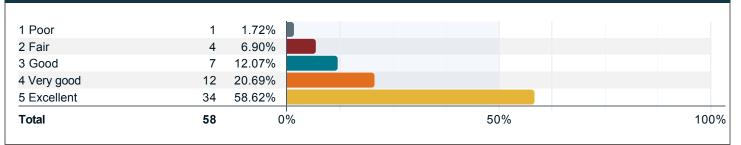
4. Sufficient time with advisor

Total	60	0%	50%	100%
5 Excellent	33	55.00%		
4 Very good	12	20.00%		
3 Good	9	15.00%		
2 Fair	5	8.33%		
1 Poor	1	1.67%		

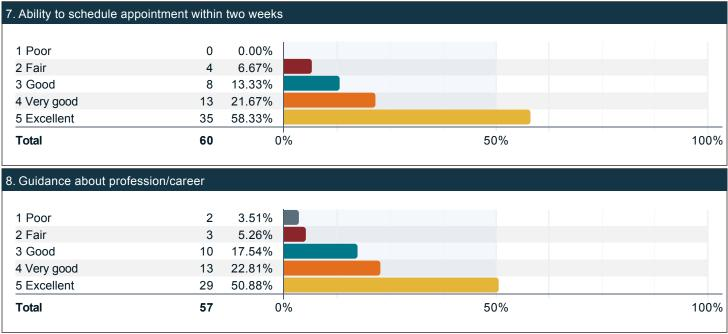
5. Advisor provided information about degree requirements and course sequencing

			100%
5 Excellent	33	57.89%	
4 Very good	12	21.05%	
3 Good	6	10.53%	
2 Fair	5	8.77%	
1 Poor	1	1.75%	

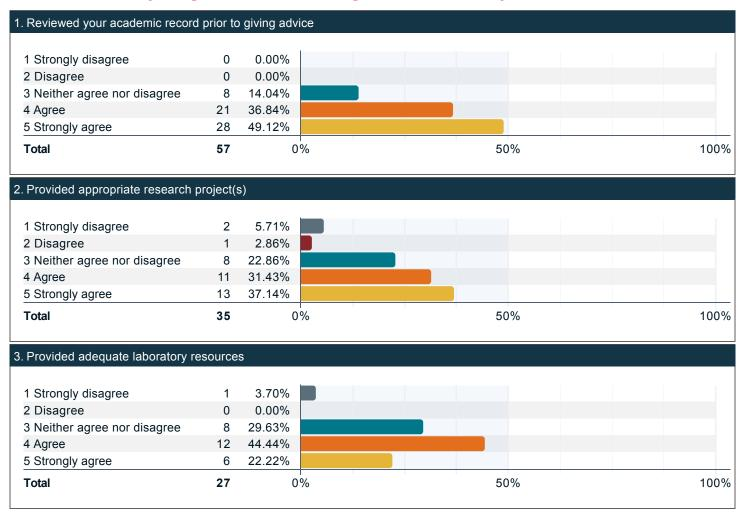
6. Knowledge of academic policies and procedures



Please rate the quality of your experience with your staff advisor in your program. (continued)



To what extent do you agree with the following statements about your staff advisor?



4. Encouraged you to publish/present your work in appropriate public forums 1 Strongly disagree 2 6.06% 2 Disagree 0 0.00% 3 Neither agree nor disagree 30.30% 10 4 Agree 12 36.36% 5 Strongly agree 9 27.27% 0% 50% 100% Total 33

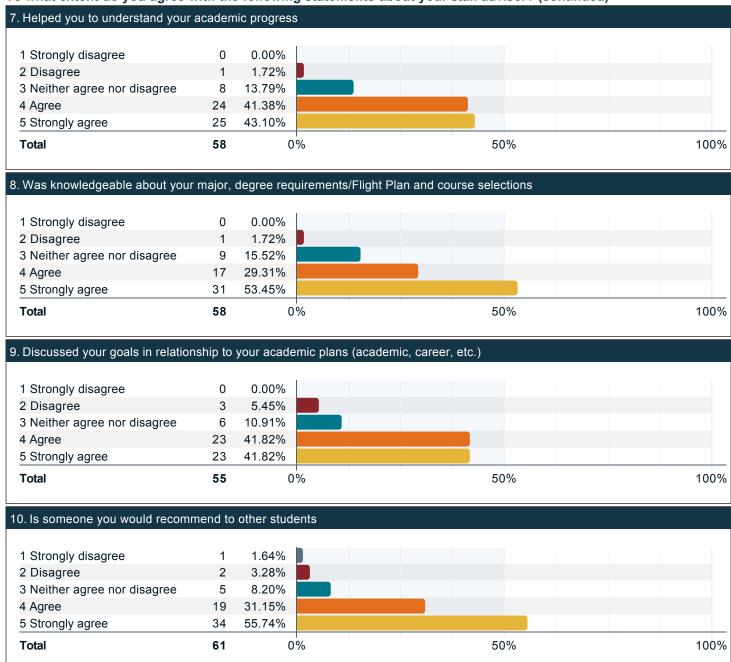
5. Discussed student support resources with you, such as tutoring, student organizations, disability resource center, counseling center, etc.

Total	43	0%		50%	, 0	100%
5 Strongly agree	15	34.88%				
4 Agree	15	34.88%				
3 Neither agree nor disagree	10	23.26%				
2 Disagree	2	4.65%				
1 Strongly disagree	1	2.33%				

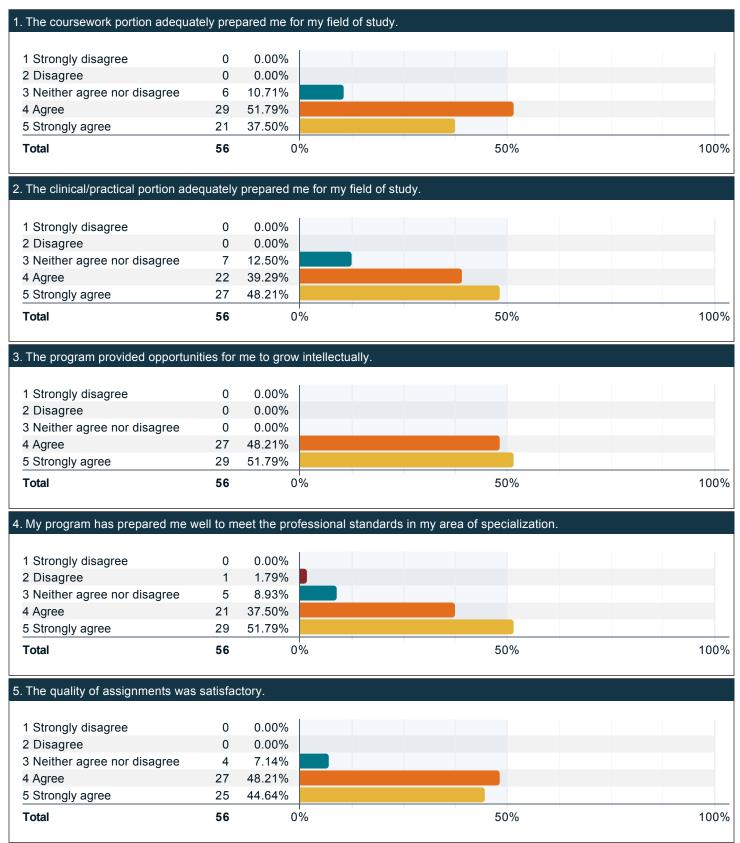
6. Discussed other issues with you, such as issues with academics/study skills, finances, personal/social engagement, career/major, courses not offered/closed, etc

Total	53	0%	50	%	100%
5 Strongly agree	22	41.51%			
4 Agree	23	43.40%			
3 Neither agree nor disagree	6	11.32%			
2 Disagree	2	3.77%			
1 Strongly disagree	0	0.00%			

To what extent do you agree with the following statements about your staff advisor? (continued)



Please rate your level of agreement with the following.



To what extent do you agree with the following in reference to your academic program?

1. Offers courses with adequate frequency/time to complete your program as planned 2 1 Strongly disagree 0.88% 2 Disagree 9 3.95% 3 Neither agree nor disagree 24 10.53% 4 Agree 115 50.44% 5 Strongly agree 78 34.21% 228 50% 100% Total 0% 2. Provides adequate career preparation and guidance 1 Strongly disagree 9 3.95% 2 Disagree 21 9.21% 3 Neither agree nor disagree 46 20.18% 4 Agree 100 43.86% 5 Strongly agree 52 22.81% 228 50% 100% Total 0% 3. Actively helps you find appropriate employment or pursue further study 1 Strongly disagree 12 5.26% 2 Disagree 32 14.04% 3 Neither agree nor disagree 68 29.82% 4 Agree 75 32.89% 5 Strongly agree 41 17.98% Total 228 0% 50% 100% 4. Maintains strong academic standards 7 1 Strongly disagree 3.08% 4.85% 2 Disagree 11 3 Neither agree nor disagree 24 10.57% 4 Agree 120 52.86% 5 Strongly agree 65 28.63% Total 227 0% 50% 100% 5. Characterized by mutual respect between students and professors 1 Strongly disagree 10 4.39% 2 Disagree 8 3.51% 3 Neither agree nor disagree 29 12.72% 4 Agree 102 44.74% 5 Strongly agree 79 34.65%

228

Total

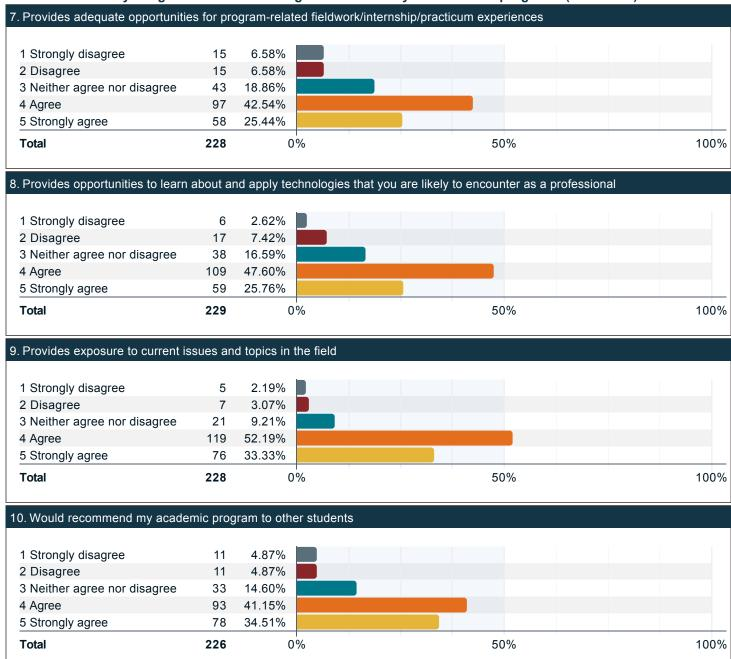
0%

50%

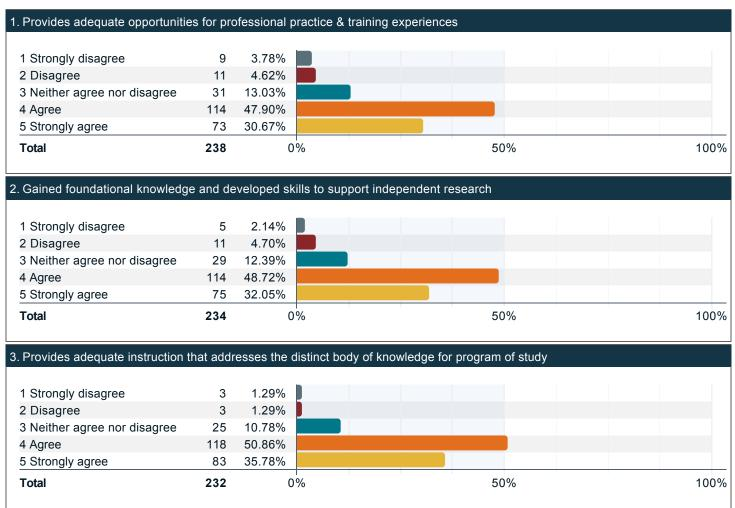
100%

Total	229	0%	50%	100%
5 Strongly agree	79	34.50%		
4 Agree	93	40.61%		
3 Neither agree nor disagree	38	16.59%		
2 Disagree	14	6.11%		
1 Strongly disagree	5	2.18%		

To what extent do you agree with the following in reference to your academic program? (continued)

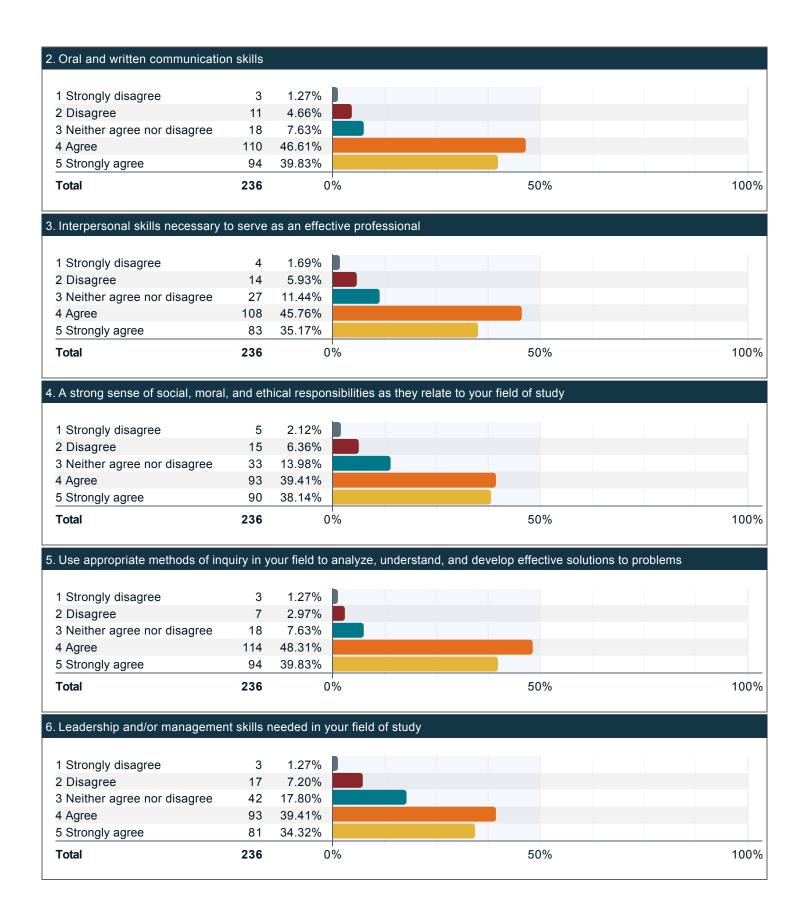


To what extent do you agree with the following in reference to the learning outcomes for your academic program:

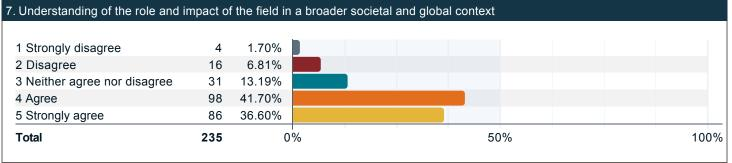


To what extent do you agree that your academic program helps in your development of the following?

Total	236	0 %		5	50%		100%
5 Strongly agree	101	42.80%					
4 Agree	113	47.88%					
3 Neither agree nor disagree	13	5.51%					
2 Disagree	5	2.12%					
1 Strongly disagree	4	1.69%					



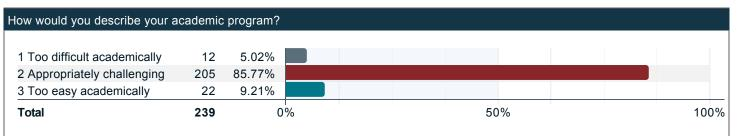
To what extent do you agree that your academic program helps in your development of the following? (continued)



Please rate your level of satisfaction specific to your academic program with each of the following.

	-	0.440/		
1 Very dissatisfied	5	2.11%		
2 Dissatisfied	16	6.75%		
3 Neither satisfied nor dissatisfied	20	8.44%		
4 Satisfied	122	51.48%		
5 Very satisfied	74	31.22%		
Total	237	0%	50%	100
Usefulness of texts and course mate	erials			
1 Very dissatisfied	2	0.85%		
2 Dissatisfied	19	8.05%		
3 Neither satisfied nor dissatisfied	39	16.53%		
4 Satisfied	114	48.31%		
5 Very satisfied	62	26.27%		
Total	236	0%	50%	100
Relevance of coursework to expecte	d career			
1 Very dissatisfied	2	0.85%		
2 Dissatisfied	12	5.08%		
3 Neither satisfied nor dissatisfied	26	11.02%		
	110	46.61%		
4 Satisfied		36.44%		
4 Satisfied 5 Very satisfied	86	30.44 /0		

How would you describe your academic program?



Overall experience with your academic program.

Total	241	0%	50%	100%
5 Excellent	75	31.12%		
4 Above average	91	37.76%		
3 Average	52	21.58%		
2 Below average	12	4.98%		
1 Extremely poor	11	4.56%		

What is likely to be your primary employment plans after graduation?

Total	253	0)%	50%	100%
7 Other, please specify:	16	6.32%			
6 Taking time off before employment/continuing education	11	4.35%			
5 Raising a family	1	0.40%			
4 Military service	11	4.35%			
3 Participation in a volunteer service	0	0.00%			
2 Employment part time	6	2.37%			
1 Employment full time	208	82.21%			

Do you have a job offer/are you currently employed?

Do you have a job off	er/are you currently	employed?		
1 Yes	193	75.98%		
2 No	61	24.02%		
Total	254	0%	50%	100%

What is likely to be your primary continuing education plans after graduation?

4 No plans to continue education	104	40.94%	
3 Possibly continuing education (unsure at this time)	79	31.10%	
2 Continuing education in the near future	28	11.02%	
1 Immediately continuing education	43	16.93%	

Have you been accepted to a continuing education program?

Have you been acce	epted to a continuing	education	program?			
1 Yes	37	14.68%				
2 No	215	85.32%				
Total	252	0	%	50%		100%

Would you consider your employment related to your major?

Nould you consider	your employment re	lated to your r	najor?			
1 No	20	11.05%				
2 Yes	161	88.95%				
Total	181	0%		5	0%	100%

Did you hold your position while attending UofL?

Did you hold your positio	n while attendir	ng UofL?		
1 No	78	45.61%		
2 Yes	93	54.39%		
Total	171	0%	50%	100%

Please select the job sector which BEST describes your employment.

1 Advanced Manufacturing (production, process development, quality assurance, main	8	5.06%			
2 Consumer and Business Services (financial services, human resources, payment p	16	10.13%			
3 Food & Beverage (food production, restaurant, hospitality, corporate)	2	1.27%			
4 Health Enterprises & Lifelong Wellness & Aging (direct patient care, diagnostic, ther	63	39.87%			
5 Information Technology (information support/services, programming & software deve	7	4.43%			
6 Logistics and Supply Chain Management (procurement, transportation operations,	5	3.16%			
7 Construction (construction, property management, real estate/leasing)	8	5.06%			
8 Education (p-12, higher education)	33	20.89%			
9 Nonprofit (American Red Cross, Doctors without Borders, Rotary International, etc.)	14	8.86%			
10 Freelance (independent consultant, etc.)	1	0.63%			
11 Entrepreneurial (building a business, etc.)	1	0.63%			
Total	158	C	%	50%	10

What is the name of firm or organization where you work?

Comments
law office of Robyn smith
Abel Construction Company
Abell attorneys
AEGD university of Florida

Comments
Aqua Design International
ARMY
Army
Army
Army ROTC
Arup
Aspen Creek
Aspen dental
Associates in dermatology
At Raphael
BAE Systems
Baird
Bullit County Health Department
Cabinet for Health & Family Services
Cabinet for Health and Family Services
Chemours
Cincinnati dental services
Columbia University
Comparative Medicine Research Unit, University of Louisville, School of Medicine
D.C. Superior Court
Dentons Bingham Greenebaum
Department of the Army PM Styrker
Diageo
Dragonfly Counseling
Dynetics
Eddins Domine Law Group
El Toro
El Toro
Epiq Global
EVMS Children's Hospital of The King's Daughters
Exceptional Dental
EY
Family & Children's Place
Fayette county public schools FedEx Ground
G2 Dental
GE Appliances
GE Appliances GE Appliances
Geisinger Medical Center
GRW Engineering, Inc.
Guam Behavioral Health Wellness Center
Heartland Dental
Humana
Humana
im not going to answer these questions
Indian Council of Agricultural Research

Integrity House Inc JCPS JCP	Comments
JCPS JCPS JCPS JCPS JCPS JCPS JCPS JCPS Joffer only, have not accepted Jordan valley health Kentucky Department of Education Kentucky Department of Education Lakecrest Dental LCDF Lakecrest Dental Lockheed Marin Lockheed Marin Lockheed Marin Lockheed Scoremment Macau Magnawave MALEC MCM CPAs & Advisors LLP Mechenber Courly School District Near Group Meckenter Courly School District New Vista Posito Dental POS Posito Technologies Reicher Dental POS PNL Private Practice Reister Technologies Richard L Roudebush VA Medical Center Riverside Stanit Francis University Sanitar Francis University Sanitar Francis University Sanitar Francis University	
JCPS JCPS JCPS Jefferson County Public Schools Job offer only, have not accepted Job offer only, have not accepted Kentucky Department of Education Kentucky Department of Education Kentucky Department of Education Kentucky Department of Education Lakecerse Dental Lockreat Dental Lockreat Dental Lockreat Dental Lockreat Martin Lockreat Martin Lockreat Martin Lockreat Martin Lockreat Martin Lockreat Martin Lockreat Martin Lockreat Martin Lockreat Martin Lockreat Martin Macau Magnawave Macau Magnawave Macau Magnawave Macau Magnawave Macau Magnawave Macau Magnawave Macau Magnawave Macau Magnawave Macau Magnawave Macau Magnawave Macau Magnawave Macau Magnawave Macau Magnawave Macau Magnawave Macau Magnawave Macau Magnawave Macau Magnawave Macau Macau Magnawave Macau M	
JCPS JCPS JCPS JCPS JCPS JCPS JCPS JCPS	
JCPS Jeffeson County Public Schools Jordan valley health Kentuckiana Court Reporters Kentuckiana Court Reporters Kentucky Department of Education Kentucky Department of Education Lakecreat Dental LockFeed Martin LockFeed Martin LockFeed Martin LockFeed Martin LockFeed Martin LockFeed Martin Meaau Magnawae MAEC Meaau Magnawae MAEC Mexage Mexa	
Jaffarson County Public Schools Job offer only, have not accepted Kentuckiana Court Reporters Kentucky Department of Education Kentucky Department of Education Kentucky Department of Public Health Lakeerest Dental LCDF LG&E Lockheed Martin Macau Magnawave MALEC MC CPAs & Advisors LLP MCN CPAs & Advisors LLP McNary Group Mexkenburg Courty Dept. of Social Services Menifee Courty School Distric New Vista of the Bluegrass Pacific Dental PNN Prote Practice Raytheon Technologies Richard L Roudebush VA Medical Center Riverside Riversity Sam Aguier Injury Lawyers Seneca family of agencies Shelton forensic solutions Shereva Studions Shereva Health Network Stephens behavior consulting Sullivan College of Pharmacy and Health Sciences UNF	JCPS
Job offer only, have not accepted Jordan valley health Kentucky Department of Education Kentucky Department of Education Kentucky Department of Public Health Lakecrest Dental LCDF LCDF LCDF LCDF LCDF LCDF LCDF LCDF	
Jardan valley health Kentuckiana Court Reporters Kentuckionan Court Reporters Kentucky Department of Education Kentucky Department of Public Health Lakecrest Dental LCOF LGRE LCOF LGRE Lockned Martin Louisville Metro Government Macau Magnawave Magnawave MacBC MCM CPA & Advisors LLP McNary Courty Dept. of Social Services Mentiee Courty School District New Vista New Vista New Vista of the Bluegrass Pacific Dental PDS PNNL Private Practice Raytheon Technologies Richard L Roudebush VA Medical Center Riverside Riverside Saint Francis University Saint Francis University Saint Francis University Saint Grancis Solutions Shendo Artiny of Jack Interview Shendo Courty Lawyers Sonce family of agencies Shendo forensic Solutions Shendo Forensic Solut	·
kentuckiana Court Reporters Kentucky Department of Education Kentucky Department of Education Kentucky Department of Education Kentucky Department of Education Lakecrest Dental Lackerest Dental LOF Lockheed Martin Lockheed Martin Louisville Metro Government Macau Magnawave MarteC MAREC Montage MAREC Montage MAREC Montage Montage Montage MarteC Montage Montag	
Kentucky Department of Public Health Lakecrest Dental LCDF LG&E Lockheed Martin Lockied Martin Magnawae Magnawae MAHEO MCM CPAs & Advisors LLP McNary Group Metkehourg County Dept. of Social Services Menifee County School District New Vista New Vista of the Bluegrass Pacific Dental PDS PNNL Private Practice Raytheon Technologies Richard L Roudebush VA Medical Center Riverside Rugres NJMS Saint Francis University Sultwan Colleyer Family Dentistry Southeast Missouri Hea	
Kentucky Department of Public Health Lakecrest Dental LCDF LCBE Lockheed Martin Louisville Metro Government Macau Magnawave MAREC MCM CPAs & Advisors LLP McNary Group Merklenburg County Dept. of Social Services Merlifee County School District New Vista of the Bluegrass Pacific Dental POS PNNL Private Practice Raytheon Technologies Richard L, Roudebush VA Medical Center Riverside Ruiter Toricis Solutions Saint Francis University Saint Francis University Sam Aguiar Injury Lawyers Seneca family of agencies Shetton forensic solutions Shetton forensic solutions Shetton forensic solutions Sternes behavior consulting Sullwan College of Pharmacy and Health Sciences There RAVELNOS GROUP U.S. Army Corps of Engineers U.S. Army Corps of Engineers	
Lakerest Dental LCDF LCDF LCDF LCBE LCGE LCGE LCGE LCGE LCGE LCGE LCGE LCG	
LCDF LG&E Lockheed Martin Lockheed Martin Louisville Metro Government Macau Magnawave Magnawave Marteo Monary Government Monary Goup Mextlenburg County Dept. of Social Services Mextlenburg County School District New Vista of the Bluegrass Pacific Dental Pos Pacific Dental PDS Parter Practoc Raytheon Technologies Richard L Roudebush VA Medical Center Riverside Richard L Roudebush VA Medical Center Riverside Saint Francis University Saint Francis University Southeast Missouri Heatth Network Stephens behavior consulting Ulivan College of Pharmacy and Heatth Sciences THE RAWLINGS GROUP U.S. Army U.S. Army Corps of Engineers U.S. Army Corps of Engineers U.S. Army Corps of Engineers U.D. Dental School UNF	
LG&E Lockheed Martin Louisville Metro Government Macau Magnawave MAHEC MCM CPAs & Advisors LLP McNary Group Meclenburg County Dept. of Social Services Menifee County School District New Vista Of the Bluegrass Pacific Dental PDS PNIL PNIX Private Practice Raytheon Technologies Richard L Roudebush VA Medical Center Riverside Ruityers SUMS Saint Francis University Sam Aguiar Injury Lawyers Seneca family of agencies Shlento freensite solutions Shlento freensite solutions Sullvan College of Pharmacy and Health Sciences THE RAWLINGS GROUP U.S. Army US. Army U.Dental School U.Dental School	
Lockheed Martin Louisville Metro Government Louisville Metro Government Macau Magnawave MAHEC MCM CPAs & Advisors LLP MCMary Group Mecklenburg County Dept. of Social Services Menifee County School District New Vista New Vista Of the Bluegrass Pacific Dental POS PNNL Private Practice Raytheon Technologies Richard L Roudebush VA Medical Center Riverside Rutgers NJMS Saint Francis University Sam Aguiar Injury Lawyers Seneca family of agencies Sheton forensic solutions Shrewsbury, Claywell and Oliver Family Dentistry Southeast Missouri Health Network Stephens behavior consulting Sulivar College of Pharmacy and Health Sciences THE RAWLINGS GROUP U.S. Army U.S. Army Corps of Engineers UNF 1	
Louisville Metro Government Macau Magnawave MAHEC MCM CPAs & Advisors LLP McNary Group Mecklenburg County Dept. of Social Services Menifee County School District New Vista Of the Bluegrass New Vista of the Bluegrass Pacific Dental POS Pacific Dental POS PNNL Private Practice Raytheon Technologies Richard L Roudebush VA Medical Center Riverside Richard L Roudebush VA Medical Center Riverside Saint Francis University Saint Francis University Sam Aguiar Injury Lawyers Seneca family of agencies Shelton forensic solutions Shrewsbury, Claywell and Oliver Family Dentistry Southeast Missouri Health Network Stephens behavior consulting Sullivan College of Pharmacy and Health Sciences THE RAVLINGS GROUP U.S. Army U.S. Army U.S. Army Corps of Engineers UL Dental School UNFI	Lockheed Martin
Macau Magnawave MAHEC MCM CPAs & Advisors LLP McNary Group Mecklenburg County Dept. of Social Services Menifee County School District New Vista New Vista of the Bluegrass Pacific Dental POS PNNL Private Practice Raytheon Technologies Richard L Roudebush VA Medical Center Riverside Rutgers NJMS Saint Francis University Sam Aguiar Injury Lawyers Seneca family of agencies Shelton forensic solutions Shelton forensic solutions Sutheast Missouri Health Network	
Magnawave MAHEC MAHEC MCM CPAs & Advisors LLP McNary Group Mecklenburg County Dept. of Social Services Menifee County School District New Vista New Vista Of the Bluegrass Pacific Dental Pacific Dental PDS PARIDE PNNL Private Practice Raytheon Technologies Richard L Roudebush VA Medical Center Riverside Richard L Roudebush VA Medical Center Riverside Rutgers NJMS Salit Francis University Sam Aguiar Injury Lawyers Seneca family of agencies Sheton forensic solutions Sheros for forensic solutions Sheres Janvier Janvi	Macau
MAHEC MCM CPAs & Advisors LLP McNary Group Mecklenburg County Dept. of Social Services Menifee County School District New Vista New Vista New Vista of the Bluegrass Pacific Dental PoS PoS PNNL PNNL Private Practice Raytheon Technologies Richard L Roudebush VA Medical Center Riverside Riverside Sam Aguiar Injury Lawyers Seneca family of agencies Shelton forensic solutions Shrewsbury, Claywell and Oliver Family Dentistry Southeast Missouri Health Network Stephens behavior consulting Sultivan College of Pharmacy and Health Sciences THE RAWLINGS GROUP U.S. Army Corps of Engineers UL Dental School UNFI	
MCM CPAs & Advisors LLP McNary Group McKehpburg County Dept. of Social Services Menifee County School District New Vista New Vista Ofthe Bluegrass Pacific Dental Pacific Dental PDS PNNL Private Practice Raytheon Technologies Richard L Roudebush VA Medical Center Riverside Rutgers NJMS Saint Francis University Sam Aguiar Injury Lawyers Seneca family of agencies Shelton forensic solutions Shelton forensic solutions Sherwsbury, Claywell and Oliver Family Dentistry Southeast Missouri Health Network Stephens behavior consulting Sulfivan College of Pharmacy and Health Sciences THE RAVULINGS GROUP U.S. Army U.S. Army U.S. Army Corps of Engineers ULS Am (Stephens Dentist) UNFI	
McNary Group Mecklenburg County Dept. of Social Services Menifee County School District New Vista New Vista of the Bluegrass Pacific Dental POS PNNL Private Practice Raytheon Technologies Richard L Roudebush VA Medical Center Riverside Rutgers NJMS Saint Francis University Saint Francis University Seneca family of agencies Shetton forensic solutions Shetton forensic solutions Suitheast Missouri Health Network Stephens behavior consulting Suilivan College of Pharmacy and Health Sciences THE RAWLINGS GROUP U.S. Army	
Mecklenburg County Dept. of Social Services Menifee County School District New Vista New Vista of the Bluegrass Pacific Dental PDS PNNL Private Practice Raytheon Technologies Richard L Roudebush VA Medical Center Riverside Rutgers NJMS Saint Francis University Seneca family of agencies Shelton forensic solutions Shrewsbury, Claywell and Oliver Family Dentistry Southeast Missouri Health Network Stephens behavior consulting Sullivan College of Pharmacy and Health Sciences THE RAWLINGS GROUP U.S. Army U.S. Army U.S. Army U.S. Army U.S. Army U.S. Army	
Menifee County School District New Vista New Vista of the Bluegrass Pacific Dental PDS PNNL Private Practice Raytheon Technologies Richard L Roudebush VA Medical Center Riverside Rutgers NJMS Saint Francis University Sam Aguiar Injury Lawyers Seneca family of agencies Shelton forensic solutions Shelton forensic solutions Shelton forensic solutions Stapens behavior consulting Sullivan College of Pharmacy and Health Sciences THE RAWLINGS GROUP U.S. Army Corps of Engineers UL Dental School UNFI	
New Vista New Vista of the Bluegrass Pacific Dental PDS PNNL Private Practice Raytheon Technologies Richard L Roudebush VA Medical Center Riverside Rutgers NJMS Saint Francis University Sam Aguiar Injury Lawyers Seneca family of agencies Shelton forensic solutions Shrewsbury, Claywell and Oliver Family Dentistry Southeast Missouri Health Network Stephens behavior consulting Sullivan College of Pharmacy and Health Sciences THE RAWLINGS GROUP U.S. Army Corps of Engineers UL Dental School UNFI	
Pacific Dental PDS PNL Private Practice Raytheon Technologies Richard L Roudebush VA Medical Center Riverside Rutgers NJMS Saint Francis University Sam Aguiar Injury Lawyers Seneca family of agencies Shelton forensic solutions Shrewsbury, Claywell and Oliver Family Dentistry Southeast Missouri Health Network Stephens behavior consulting Sullivan College of Pharmacy and Health Sciences THE RAWLINGS GROUP U.S. Army U.S. Army Corps of Engineers UL Dental School UNFI	New Vista
Pacific Dental PDS PNL Private Practice Raytheon Technologies Richard L Roudebush VA Medical Center Riverside Rutgers NJMS Saint Francis University Sam Aguiar Injury Lawyers Seneca family of agencies Shelton forensic solutions Shrewsbury, Claywell and Oliver Family Dentistry Southeast Missouri Health Network Stephens behavior consulting Sullivan College of Pharmacy and Health Sciences THE RAWLINGS GROUP U.S. Army U.S. Army Corps of Engineers UL Dental School UNFI	New Vista of the Bluegrass
PNNL Private Practice Raytheon Technologies Richard L Roudebush VA Medical Center Riverside Rutgers NJMS Saint Francis University Sam Aguiar Injury Lawyers Seneca family of agencies Shelton forensic solutions Sherwsbury, Claywell and Oliver Family Dentistry Southeast Missouri Health Network Stephens behavior consulting Sullivan College of Pharmacy and Health Sciences THE RAWLINGS GROUP U.S. Army U.S. Army Corps of Engineers UL Dental School UNFI	Pacific Dental
Private Practice Raytheon Technologies Richard L Roudebush VA Medical Center Riverside Rutgers NJMS Saint Francis University Saint Francis University Seneca family of agencies Seneca family of agencies Shelton forensic solutions Sherwsbury, Claywell and Oliver Family Dentistry Southeast Missouri Health Network Stephens behavior consulting Sullivan College of Pharmacy and Health Sciences THE RAWLINGS GROUP U.S. Army U.S. Army Corps of Engineers UL Dental School UNFI	PDS
Raytheon TechnologiesRichard L Roudebush VA Medical CenterRiversideRutgers NJMSSaint Francis UniversitySam Aguiar Injury LawyersSeneca family of agenciesShelton forensic solutionsShrewsbury, Claywell and Oliver Family DentistrySoutheast Missouri Health NetworkStephens behavior consultingSullivan College of Pharmacy and Health SciencesTHE RAWLINGS GROUPU.S. ArmyU.S. ArmyU.S. Army Corps of EngineersUL Dental SchoolUNFI	PNNL
Richard L Roudebush VA Medical Center Riverside Rutgers NJMS Saint Francis University Sam Aguiar Injury Lawyers Seneca family of agencies Shelton forensic solutions Shelton forensic solutions Sherwsbury, Claywell and Oliver Family Dentistry Southeast Missouri Health Network Stephens behavior consulting Sullivan College of Pharmacy and Health Sciences THE RAWLINGS GROUP U.S. Army U.S. Army U.S. Army Corps of Engineers UL Dental School UNFI	Private Practice
Richard L Roudebush VA Medical Center Riverside Rutgers NJMS Saint Francis University Sam Aguiar Injury Lawyers Seneca family of agencies Shelton forensic solutions Shelton forensic solutions Sherwsbury, Claywell and Oliver Family Dentistry Southeast Missouri Health Network Stephens behavior consulting Sullivan College of Pharmacy and Health Sciences THE RAWLINGS GROUP U.S. Army U.S. Army U.S. Army Corps of Engineers UL Dental School UNFI	Raytheon Technologies
Rutgers NJMS Saint Francis University Sam Aguiar Injury Lawyers Seneca family of agencies Seneca family of agencies Shelton forensic solutions Shelton forensic solutions Shrewsbury, Claywell and Oliver Family Dentistry Southeast Missouri Health Network Stephens behavior consulting Sullivan College of Pharmacy and Health Sciences THE RAWLINGS GROUP U.S. Army U.S. Army Corps of Engineers UL Dental School UNFI	Richard L Roudebush VA Medical Center
Saint Francis University Sam Aguiar Injury Lawyers Seneca family of agencies Shelton forensic solutions Shelton forensic solutions Shrewsbury, Claywell and Oliver Family Dentistry Southeast Missouri Health Network Stephens behavior consulting Sullivan College of Pharmacy and Health Sciences THE RAWLINGS GROUP U.S. Army U.S. Army Corps of Engineers UL Dental School UNFI	Riverside
Saint Francis University Sam Aguiar Injury Lawyers Seneca family of agencies Shelton forensic solutions Shelton forensic solutions Shrewsbury, Claywell and Oliver Family Dentistry Southeast Missouri Health Network Stephens behavior consulting Sullivan College of Pharmacy and Health Sciences THE RAWLINGS GROUP U.S. Army U.S. Army Corps of Engineers UL Dental School UNFI	Rutgers NJMS
Sam Aguiar Injury Lawyers Seneca family of agencies Shelton forensic solutions Shrewsbury, Claywell and Oliver Family Dentistry Southeast Missouri Health Network Stephens behavior consulting Sullivan College of Pharmacy and Health Sciences THE RAWLINGS GROUP U.S. Army U.S. Army Corps of Engineers UL Dental School UNFI	Saint Francis University
Seneca family of agencies Shelton forensic solutions Shrewsbury, Claywell and Oliver Family Dentistry Southeast Missouri Health Network Stephens behavior consulting Sullivan College of Pharmacy and Health Sciences THE RAWLINGS GROUP U.S. Army U.S. Army Corps of Engineers UL Dental School UNFI	Sam Aguiar Injury Lawyers
Shelton forensic solutions Shrewsbury, Claywell and Oliver Family Dentistry Southeast Missouri Health Network Stephens behavior consulting Sullivan College of Pharmacy and Health Sciences THE RAWLINGS GROUP U.S. Army U.S. Army Corps of Engineers UL Dental School UNFI	Seneca family of agencies
Southeast Missouri Health Network Stephens behavior consulting Sullivan College of Pharmacy and Health Sciences THE RAWLINGS GROUP U.S. Army U.S. Army Corps of Engineers UL Dental School UNFI	Shelton forensic solutions
Southeast Missouri Health Network Stephens behavior consulting Sullivan College of Pharmacy and Health Sciences THE RAWLINGS GROUP U.S. Army U.S. Army Corps of Engineers UL Dental School UNFI	Shrewsbury, Claywell and Oliver Family Dentistry
Sullivan College of Pharmacy and Health Sciences THE RAWLINGS GROUP U.S. Army U.S. Army Corps of Engineers UL Dental School UNFI	Southeast Missouri Health Network
Sullivan College of Pharmacy and Health Sciences THE RAWLINGS GROUP U.S. Army U.S. Army Corps of Engineers UL Dental School UNFI	Stephens behavior consulting
U.S. Army U.S. Army Corps of Engineers UL Dental School UNFI	Sullivan College of Pharmacy and Health Sciences
U.S. Army Corps of Engineers UL Dental School UNFI	THE RAWLINGS GROUP
UL Dental School UNFI	U.S. Army
UNFI	U.S. Army Corps of Engineers
	UL Dental School
United Methodist Church	UNFI
	United Methodist Church

Comments
Universal Therapeutic Services
University of Cincinnati OMFS Residency
University of Kentucky
University of Kentucky– Nutrition Education Program
University of Louisville
University of Louisville Athletic Association
University of Louisville department of emergency medicine
University of Louisville Department of Neurological Surgery
University of Louisville Hospital
University of Louisville Physical Plant
University of Minnesota
University of Tennessee Graduate School of Medicine
UofL
UofL
UofL
UofL Health
UofL Peace Hospital
us army
US Army
US Army Human Resources Command
US Government
Utah State University
Village Dental
Walden Behavior Solutions, LLC
Washoe County Sheriff's Office
Weyland Ventures

What is your working title?

Comments
Active Military Medical Logistics
Ad Operations Analyst/Sales Engineer
Admin Associate
Admissions Counselor
Adops Agent
APMS
Army
Assistance Program Manager
Assistant Dean of Academic Affairs and Assessment
Assistant Director of Development
Assistant professor

Comments
Assistant Professor
Assistant Professor of English
Assistant Professor of Military Science
Assistant Professor of Military Science
Assistant Professor of Military Science
Assistant Professor of Military Science
Assocaite Professor and Chairman
Associate Dentist
Associate Director
Associate principal
Associate Therapist
Attorney
Audiologist
AUDITOR
Aviation Maintenance Manager
Behavior technician, later will be board certified behavior analyst
Bourbon Production Expert
Buyer II
Cabinemaker
Case Manager
Chemical Dependency Treatment Specialist
Chief Operations Officer
Commander
Community Partner Outreach Coordinator
Compliance Manager
Compliance officer
Coordinator
Counselor
COVID Disease Investigator
Currently Law Clerk, will be Associate
Data Specialist
Dentiat
Dentist
Dentists
Director
Director of Development

Comments
Director of Student Success and Student Affairs, Speed School
Dmd
Doctor
E.I.T.
Electrical Engineer
Electrical Engineer
Electrical Engineer 1
Executive Director
Family Services Specialist II
Financial Advisor Foundations Associate
Financial Analyst
Financial Analyst Supply Chain
Financial Coordinator
Force Management Officer
Geotechnical Engineer
Graduate Geotechnical Engineer
Graudate PCMHI Psychologist
Interim Director
Job offer only, have not accepted
Law clerk
Law clerk right now
Lead Data Scientist
Legal Assiistant
Legal Transcriptionist
Lieutenant
Logistics Officer
Marketing and Communication Coordinator
MD
MEd tech
Medical Receptionist
Military Instructor
MSD TEACHER
Non-categorical OMFS intern
Operations Officer
Outpatient counselor
Pastor
Personal services coordinator
PGY-1 Non-Categorical Intern
Postdoctoral Fellow
Postdoctoral Research Associate
Postdoctoral scholar
Postdoctorial Associate
Problem and Event Lead Informatacist
Program Manager
Program Manager
Project Engineer

Comments
Project Manager
Project Manager/Drafting
Psychological associate
Public affairs officer
Regional Coordinator
Regional placement coordinator
Reliability Engineer
Research Associate/Consultant
Research Data Manager
Research Manager
Resident
Resident
Resident
Resident Physician
Resident Physician
Resident physician
Risk Advisory Staff
Scientist
Senior Instructor (but that's only for a few years). Typically I am an Operations Sergeant
Senior Military Science Instructor
Server
SMSI
Social Service Clinician
Social Service Clinician I
Sourcing Analyst – Capital Equipment
Special Agent
Student Advocate
Switcher/PH
Systems Engineer
T32 Postdoctoral Fellowship
Tax Associate
Teacher
Teacher
Teacher
Teacher (high school)
Technology Researcher
Therapist
Training Development Specialist
Value Stream Manager – Production Operations
Veterinary assistant
Will be an Associate Attorney
WIII be Therapist and Clinical Coordinator

Please specify the U.S. State, U.S. territory, or international location of where your job is located.

Please specify the U.S. State, U.S. territory, or international location of where your job is located.

	-		
1 Alabama	2	1.34%	
2 Alaska	0	0.00%	
3 Arizona	1	0.67%	
4 Arkansas	1	0.67%	
5 California	2	1.34%	
6 Colorado	0	0.00%	
7 Connecticut	0	0.00%	
8 Delaware	0	0.00%	
9 Florida	6	4.03%	
10 Georgia	1	0.67%	
11 Hawaii	1	0.67%	
12 Idaho	1	0.67%	
13 Illinois	2	1.34%	
14 Indiana	3	2.01%	
15 Iowa	0	0.00%	
16 Kansas	0	0.00%	
17 Kentucky	81	54.36%	
18 Louisiana	2	1.34%	
19 Maine	0	0.00%	
20 Maryland	2	1.34%	
21 Massachusetts	0	0.00%	
22 Michigan	1	0.67%	
23 Minnesota	4	2.68%	
24 Mississippi	1	0.67%	
25 Missouri	2	1.34%	
26 Montana	0	0.00%	
27 Nebraska	0	0.00%	
28 Nevada	1	0.67%	
29 New Hampshire	0	0.00%	
30 New Jersey	3	2.01%	
31 New Mexico	0	0.00%	
32 New York	3	2.01%	
33 North Carolina	2	1.34%	
34 North Dakota	0	0.00%	
35 Ohio	3	2.01%	
36 Oklahoma	1	0.67%	
37 Oregon	0	0.00%	
38 Pennsylvania	2	1.34%	
39 Rhode Island	0	0.00%	
40 South Carolina	1	0.67%	
41 South Dakota	0	0.00%	
42 Tennessee	4	2.68%	
43 Texas	2	1.34%	
44 Utah	1	0.67%	
45 Vermont	0	0.00%	
46 Virginia	5	3.36%	
47 Washington	2	1.34%	
47 Washington 48 Washington, D.C.	2	1.34%	
49 West Virginia	2	0.00%	
50 Wisconsin	2	1.34%	
51 Wyoming	2	0.00%	
51 vvyorning 52 Guam			
	1	0.67%	
53 Northern Mariana Islands	0	0.00%	
54 Puerto Rico	0	0.00%	
55 U.S. Virgin Islands	0	0.00%	
56 International, please specify the country:	1	0.67%	

iotal 149	0%	50%	100%
-----------	----	-----	------

Please specify the city.

mments
heville
anta
rdstown
ton Rouge
nton
ssier Coty
ydton
ncinnati
arkston
llege Park
llegeville
ncord
nway
nville
Lisle
rham
en Prairie
Paso
zabethtown
irfax
fax
rt Drum
ankfort
ankfort
ederick
enchburg
Knox
inesville
afton
eenville
nolulu
pkinsville
ntsville
lianapolis
fersonville
oxville
GRANGE
keland
banon
wiston
xington
XINGTON

Comments exington exington ogan oretto ouisville ouisville ouisville
exington ogan oretto ouisville ouisville
ogan oretto ouisville ouisville
oretto ouisville ouisville
ouisville ouisville
ouisville
ouisville

Comments
Louisville
Louiville
Louiville
Lousville
Martin
Metropolis
Milford
Milwaukee
Minneapolis
Minneapolis
Moorestown
Morristown
Nashville
New Delhi
New York City
New York City
Newark
Newark
Norfolk, VA
Owasso
Owingsville
Radford
Reno
Richland
Sacramento
San Antonio
Shelbyville
Shephersville
South Point
Springfield
St. Petersburg
Tampa

Comments	
Taylorsville	
Tucson	
Tuskegee	
Warren	
Washington, D.C.	
Wiesbaden	

Is your role paid or unpaid?

d?						
0	0.00%					
0	0.00%					
0	0%		50)%		100%
	d? 0 0 0	0 0.00% 0 0.00%				

What is your annual pre-tax salary?

Total	175	0%		50%	1009
13 Prefer not to answer	13	7.43%			
12 \$150,000 or more	12	6.86%			
11 \$100,000-\$149,999	29	16.57%			
10 \$90,000-\$99,999	10	5.71%			
9 \$80,000-\$89,999	9	5.14%			
8 \$70,000-\$79,999	16	9.14%			
7 \$60,000-\$69,999	9	5.14%			
6 \$50,000-\$59,999	31	17.71%			
5 \$40,000-\$49,999	21	12.00%			
4 \$30,000-\$39,999	15	8.57%			
3 \$20,000-\$29,999	4	2.29%			
2 \$10,000-\$19,999	4	2.29%			
1 Less than \$10,000	2	1.14%			

If you have received one or are receiving one, what is your guaranteed bonus in U.S. dollars this year?

Comments		
\$0		
\$4950		
\$4950 \$5,000 \$5,000-\$10,000 \$8,500		
\$5,000-\$10,000		
\$8,500		
0		
0		
0		
0		
0		

Comments
0
0
0
0
0
0
0
0
0
10%
12,000
15,000
16,000
17,500
3000
450
5,000
5,000.00
500
500 dollars
5000
5000
6000
8000
N/A
None
None
None
Unknown
Unknown
Zero

How did you search for or find out about your current employment opportunity? (Check all that apply).

Other source(s), please specify: Respondent(s)	31 150	16.06%	50%	100%
Websites for individual companies/organizations	23	11.92%		
Professional networking with industry contacts	23	11.92%		
Online social networking sites (e.g. Facebook, LinkedIn)	16	8.29%		
Friend or family member told me about it	39	20.21%		
A professional organization/association	17	8.81%		
Print or online newspaper classifieds	1	0.52%		
General web job board (e.g. Monster.com, Indeed, etc.)	22	11.40% 📕		
Faculty contacts/Professor forwarded me opportunities	14	7.25%		
University sponsored online job posting service (Cards CareerLink, Cards Career Co	3	1.55%		
University of Louisville's Career Development Center Career Fair(s)	4	2.07%		

Since your current position is not related to your degree program/major, please indicate why.

Since your current position is not related to your degree program/major, please indic	ate why			
1 I found a more desirable position in another field	1	5.26%		
2 I was unable to find a position related to my degree program/major	3	15.79%		
3 I have not seriously looked for a position related to my degree program/major	7	36.84%		
4 Other, please specify:	8	42.11%		
Total	19	0%	50%	100%

Please provide the name of your service branch.

Comments
Army
Us Army

What is your rank?

Comments
1LT
1LT
Captain
Captain
Captain
Captain
CPT
Master Sergeant
Sergeant First Class (E–7)
SSG

Would you consider your continuing education related to your major?

Would you consider y	your continuing edu	cation related to	our major?	
1 No	1	2.78%		
2 Yes	35	97.22%		
Total	36	0%	50%	100%

I am continuing my education:

Total	36	0%	50%	100%
2 Part-time	4	11.11%		
1 Full-time	32	88.89%		
I am continuing my education:				

Do you plan to continue your education in a field related to your major?

Do you plan to contin	nue your education i	n a field related	to your major?		
1 No	7	20.00%			
2 Yes	28	80.00%			
Total	35	0%		50%	100%

I plan to continue my education:

2 Part-time	20	02.30%		
	00	62.50%		
1 Full-time	12	37.50%		

What is the name of the institution you are attending/attended for continuing your education?

Comments
AEGD at a VA hospital
Eastern Virginia Medical School
Geisinger Medical Center
Jordan valley
Liberty University
Louisville
MAHEC
MUSC
New England College
New York University
None of your business
NYU Langone
Rutgers NJMS
San Antonio VA
Spalding University
St. Elizabeth Health/Mercy Health
U of L
UK
University of Cincinnati
University of Illinois at Urbana Champagne
University of Kentucky
University of Louisville
University of Louisville, School of Medicine
University of Michigan
University of Tennessee Graduate School of Medicine
UofL GPR
Washington University School of Law

Please specify the U.S. State, U.S. territory, or international location of where your institution or program is located.

Please specify the U.S. State, U.S. territ	tory, or internation	al location o	f where y	our institu	tion or pro	gram is l	ocated.	
	0	0.00%						
1 Alabama	0	0.00%						
2 Alaska	0	0.00%						
3 Arizona	0	0.00%						
4 Arkansas	0	0.00%						
5 California	0	0.00%						
6 Colorado	0	0.00%						
7 Connecticut	0	0.00%						
8 Delaware	0	0.00%						
9 Florida	0	0.00%						
10 Georgia	0	0.00%						

11 Hawaii	0	0.00%			
12 Idaho	0	0.00%			
13 Illinois	1	3.33%			
14 Indiana	0	0.00%			
15 Iowa	0	0.00%			
16 Kansas	0	0.00%			
17 Kentucky	12	40.00%			
18 Louisiana	0	0.00%			
19 Maine	0	0.00%			
20 Maryland	0	0.00%			
21 Massachusetts	0	0.00%			
22 Michigan	1	3.33%			
23 Minnesota	0	0.00%			
24 Mississippi	0	0.00%			
25 Missouri	2	6.67%			
26 Montana	0	0.00%			
27 Nebraska	0	0.00%			
28 Nevada	0	0.00%			
29 New Hampshire	1	3.33%			
30 New Jersey	1	3.33%			
31 New Mexico	0	0.00%			
32 New York	1	3.33%			
33 North Carolina	3	10.00%			
34 North Dakota	0	0.00%			
35 Ohio	2	6.67%			
36 Oklahoma	0	0.00%			
37 Oregon	0	0.00%			
38 Pennsylvania	1	3.33%			
39 Rhode Island	0	0.00%			
40 South Carolina	1	3.33%			
41 South Dakota	0	0.00%			
42 Tennessee	1	3.33%			
43 Texas	1	3.33%			
44 Utah	0	0.00%			
45 Vermont	0	0.00%			
46 Virginia	2	6.67%			
47 Washington	0	0.00%			
48 Washington, D.C.	0	0.00%			
49 West Virginia	0	0.00%			
50 Wisconsin	0	0.00%			
51 Wyoming	0	0.00%			
52 Guam	0	0.00%			
53 Northern Mariana Islands	0	0.00%			
54 Puerto Rico	0	0.00%			
55 U.S. Virgin Islands	0	0.00%			
56 International, please specify the country:	0	0.00%			
Total	30	0	%	50%	100%

What degree are you pursuing?

What is your field of study?

Total	36	0%	5	0%	100
16 Other, please specify:	5	13.89%			
15 Veterinary Medicine	0	0.00%			
14 Theological School/Seminary	0	0.00%			
13 Social Work	0	0.00%			
12 Social Sciences	2	5.56%			
11 Public Health	0	0.00%			
10 Nursing	0	0.00%			
9 Music	0	0.00%			
8 Law	2	5.56%			
7 Humanities	0	0.00%			
6 Health Sciences/Medicine	9	25.00%			
5 Engineering	2	5.56%			
4 Education	2	5.56%			
3 Dentistry	13	36.11%			
2 Business	1	2.78%			
1 Biological & Physical Sciences	0	0.00%			

Indicate your overall level of satisfaction with your experiences at UofL.

